

ALLEGIANCE STEAM ACADEMY REGULAR MEETING OF THE BOARD OF DIRECTORS

June 5, 2023

5:00 pm

Meeting Location:

5862 C St., Chino, CA 91710

View Online: https://zoom.us/j/94095362729

Telephone: (669) 900-6833; Meeting ID: 940 9536 2729

AGENDA

INSTRUCTIONS FOR PRESENTATIONS TO THE BOARD BY PARENTS AND CITIZENS

Allegiance STEAM Academy- Thrive charter school ("Allegiance STEAM Academy"), also known as ASA Thrive, is a direct-funded, independent, public charter school operated by the Allegiance STEAM Academy nonprofit public benefit corporation and governed by Allegiance STEAM Academy, Incorporated corporate Board of Directors ("Board"). The purpose of a public meeting of the Board, is to conduct the affairs of Allegiance STEAM Academy in public. We are pleased that you are in attendance and hope you will visit these meetings often. Your participation assures us of continuing community interest in our school.

- 1. Agendas are available to all audience members at the meeting. Note that the order of business on this agenda may be changed without prior notice. For more information on this agenda, please contact Allegiance at: info@asathrive.org
- 2. "Request to Speak" forms are available to all audience members who wish to speak on any agenda items or under the general category of "Public Comments."
- 3. "Public Comments" are set aside for members of the audience to comment. However, due to public meeting laws, the Board can only listen to your issue, not take action. The public is invited to address the Board regarding items listed on the agenda. Comments on an agenda item will be accepted during consideration of that item, or prior to consideration of the item in the case of a closed session item. Please turn in comment cards to the Board Secretary prior to the item you wish to speak on. These presentations are limited to three (3) minutes.
- 4. In compliance with the Americans with Disabilities Act (ADA) and upon request, Allegiance STEAM Academy may furnish reasonable auxiliary aids and services to qualified individuals with disabilities. Individuals who require appropriate alternative modification of the agenda in order to participate in Board meetings are invited to contact Allegiance STEAM Academy.

I. Preliminary

A. Call to Order The meeting was called to order by the Board Chair at B. Roll Call Present Absent Troy Stevens, President Marcilyn Jones, Secretary Samantha Odo, Treasurer Claudia Reynolds, Member Shantay Thompson, Member C. Approval of Agenda for the Regular Board Meeting for June 5, 2023 It is recommended that the Board of Directors approve the Agenda for Regular Board Meeting for June 5, 2023. Motion: Second: Roll Call: II. Public Announcement for Reason for Closed Session:

A. Public Comments on Closed Session Items

Comments related to closed session items shall be limited to no more than three minutes. If you wish to speak on an item that will be discussed in a closed session, please turn in a comment card to the Board Secretary.

B. Closed Session - For Discussion/Possible Action

Potential Litigation: One Matter

Public Employee Performance Evaluation (Gov. Code 54957(b)) Title: CEO

Open Session:

A. Pledge of Allegiance

B. Public Comments- Items not on the Agenda

No individual presentations shall be for more than three (3) minutes. Ordinarily, Board members will not respond to presentations and no action can be taken. However, the Board may give direction to staff following a presentation.

C. ITEMS SCHEDULED FOR INFORMATION:

- 1. Update from Parents and Community for Kids
- 2. Staff Report ASA Chino
- 3. Principal's Report ASA Fontana

4.	CEO	's	Re	no	rt

5. Local Indicators Annual Update - ASA Chino

B. ITEMS SCHEDULED FOR CONSENT:

2.	Check Registe	er for April, 2023							
	· ·	- '	Roll Call:						
		DULED FOR DISCU							
		ate for April, 2023	2010101010						
	It is recomme	ended the Board of Direct	tors:						
	Adopt and app	rove the Financial Update	for April, 2023						
	Motion:	Second:	Roll Call:						
2.	Revised FY23	Budget - ASA Chino							
	It is recommended the Board of Directors:								
	Adopt and approve the Revised FY23 Budget - ASA Chino								
	Motion:	Second:	Roll Call:						
3.	Revised FY23 (see attached)	Budget - ASA Fontana							
	It is recommended the Board of Directors:								
	Adopt and approve the Revised FY23 Budget - ASA Fontana								
	Motion:	Second:	Roll Call:						
4.	Public Hearing regarding the Local Control Accountability Plan for Allegiance								
	STEAM Academy - Thrive, Chino								
	(see attached)								
	It is recomme	nded the Board of Direct	ors:						
		ic Hearing regarding th EAM Academy - Thrive, C	e Local Control Accountability Plan for Chino.						
	The public hea	ring was opened by the Bo	oard President at and closed at						

5. Public Hearing regarding the Proposed Allegiance STEAM Academy - Thrive, Chino FY2023-24 Budget (see attached) It is recommended the Board of Directors: Hold a Public Hearing regarding the Allegiance STEAM Academy - Thrive Chino FY2023-24 Budget The public hearing was opened by the Board President at and closed at 6. Public Hearing regarding the Local Control Accountability Plan for Allegiance **STEAM Academy - Thrive, Fontana** (see attached) It is recommended the Board of Directors: Hold a Public Hearing regarding the Local Control Accountability Plan for Allegiance STEAM Academy - Thrive, Fontana. The public hearing was opened by the Board President at and closed at 7. Public Hearing regarding the Proposed Allegiance STEAM Academy - Thrive. Fontana FY2023-24 Budget (see attached) It is recommended the Board of Directors: Hold a Public Hearing regarding the Allegiance STEAM Academy - Thrive Fontana FY2023-24 Budget The public hearing was opened by the Board President at _____ and closed at 8. Board Consideration of CEO Compensation (see attached) It is recommended the Board of Directors: Approve and adopt the compensation for the position of CEO for FY2023-24 of Motion: _____ Second: ____ Roll Call: _____

9. Revised 2023-24 ASA Fontana Academic Calendar (see attached) It is recommended the Board of Directors: Adopt and approve the Revised 2023-24 ASA Fontana Academic Calendar Motion: Second: Roll Call: 10. Revised 2023-24 ASA Chino Academic Calendar (see attached) It is recommended the Board of Directors: Adopt and approve the Revised 2023-24 ASA Chino Academic Calendar Motion: _____ Second: ____ Roll Call: _____ 11. SEL Professional Development Quote for ASA Fontana (see attached) It is recommended the Board of Directors: Approve and adopt the SEL Professional Development Quote proposal in the amount not to exceed \$20,000.00 (PCSGP). Motion: _____ Second: ____ Roll Call: ____ 12. ViewSonics Quote for ASA Fontana (see attached) It is recommended the Board of Directors: Approve and adopt the PC Nation Quote in the amount of: \$56,259.17 (PCSGP). Motion: Second: Roll Call: 13. <u>Application for CalSTRS Activation for ASA Fontana</u> (see attached) It is recommended the Board of Directors: Adopt and approve the Application for CalSTRS Activation for ASA Fontana Motion: _____ Second: ____ Roll Call: ____

14	. Application for	CalPERS Activation for AS	SA Fontana						
	(see attached)								
	It is recommend	ded the Board of Directors:							
	Adopt and approve the Application for CalPERS Activation for ASA Fontana								
	Motion:	Second:	Roll Call:						
	OMMUNICAT Comments from	TIONS Board of Directors							
2.	Comments from	the CEO							
E. Al	DJOURNMEN	T							
1.	It is recommend	led the Board of Directors:							
	Adjourn the I	Regular Meeting of the Board	of Directors for June 5, 2023						
	Motion:	Second:	Roll Call:						



ALLEGIANCE STEAM ACADEMY REGULAR MEETING OF THE BOARD OF DIRECTORS

May 8, 2023

5:00 pm

Meeting Location: The Den 5862 C St. Chino, CA 91710

View Online: https://zoom.us/j/94095362729

Telephone: (669) 900-6833; Meeting ID: 940 9536 2729

MEETING MINUTES

INSTRUCTIONS FOR PRESENTATIONS TO THE BOARD BY PARENTS AND CITIZENS

Allegiance STEAM Academy- Thrive charter school ("Allegiance STEAM Academy"), also known as ASA Thrive, is a direct-funded, independent, public charter school operated by the Allegiance STEAM Academy nonprofit public benefit corporation and governed by Allegiance STEAM Academy, Incorporated corporate Board of Directors ("Board"). The purpose of a public meeting of the Board, is to conduct the affairs of Allegiance STEAM Academy in public. We are pleased that you are in attendance and hope you will visit these meetings often. Your participation assures us of continuing community interest in our school.

- 1. Agendas are available to all audience members at the meeting. Note that the order of business on this agenda may be changed without prior notice. For more information on this agenda, please contact Allegiance at: info@asathrive.org
- 2. "Request to Speak" forms are available to all audience members who wish to speak on any agenda items or under the general category of "Public Comments."
- 3. "Public Comments" are set aside for members of the audience to comment. However, due to public meeting laws, the Board can only listen to your issue, not take action. The public is invited to address the Board regarding items listed on the agenda. Comments on an agenda item will be accepted during consideration of that item, or prior to consideration of the item in the case of a closed session item. Please turn in comment cards to the Board Secretary prior to the item you wish to speak on. These presentations are limited to three (3) minutes.
- 4. In compliance with the Americans with Disabilities Act (ADA) and upon request, Allegiance STEAM Academy may furnish reasonable auxiliary aids and services to qualified individuals with disabilities. Individuals who require appropriate alternative modification of the agenda in order to participate in Board meetings are invited to contact Allegiance STEAM Academy.

A. Call to Order			
The meeting was called to order	by the Board Chair at	5:05PM	
B. Roll Call	Present	Absent	
Troy Stevens, President	X		
Marcilyn Jones, Secretary			
Samantha Odo, Treasurer			
Claudia Reynolds, Member	X		
Shantay Thompson, Member	_X		
C. Student Celebrations:			
a. Thank You Video			
D. Approval of Agenda for th	e Regular Board M	eeting for May 8	3, 2023
It is recommended that the Boa Meeting for May 8, 2023.	ard of Directors approve	the Agenda for Re	egular Board
Motion:SamSecond:	Marcy Roll Ca	all:Passes 5-0	
II. Public Announcement f	or Passan for Cla	and Sassian.	
		iseu sessiuii.	
A. Public Comments on Close			
	that will be discussed in		
B. Closed Session- For Discus	ssion/Possible Action	1	
Potential Litigation: One Matter	ssion items shall be limited to no more than three minutes. In that will be discussed in a closed session, please turn in a retary. Ission/Possible Action If M		
Closed Session began at 5:10PM	!		
Open Session began at 6:17PM			
III. Open Session:			

I. Preliminary

A. Pledge of Allegiance

B. Public Comments- Items not on the Agenda

No individual presentations shall be for more than three (3) minutes. Ordinarily, Board members will not respond to presentations and no action can be taken. However, the Board may give direction to staff following a presentation.

No Comments

C. ITEMS SCHEDULED FOR INFORMATION:

1. Update from Parents and Community for Kids

Recap of fundraisers (Chick-fil-a \$400, Chaos Boba \$190, Chuck-A- Puck with the Reign \$785) These monthly fundraisers have brought in nearly \$3,825. PACK fundraising events help contribute funds to events like the BMX assembly, Knott's Trip, staff appreciation. Upcoming events: Spirit Wear sales this FRIDAY. They are looking for a new vendor for spirit wear; another upcoming event is a Chuck-E-Cheese fundraiser on May 12th. Also the 8th grade dance on May 19th with the theme: Rising Stars is coming up. Additionally, PACK is sponsoring the last day of school tailgate- May 25th. Looking forward to getting parent volunteers & staff volunteers for the Dunk Tank.

2. PAL Report

Mrs. Cameron shared how we celebrated Earth Day with coloring pages and STEAM based projects. PAL students sponsored MS Glo-dance. Multicultural week is happening this week which celebrates cultural heritage throughout the world. Each day students are encouraged to dress up as that particular culture for the day. PAL applications for next year's 8th graders are being accepted now.

3. Staff Report - ASA Chino

Teacher appreciation week was a success and felt the love. 13 days left! Very busy with something happening every day! Student performances, 8th grade festivities and promotion upcoming soon at Chino HS. Last day is the 24th of May and then the 25th for Staff members. Summer school program begins on June 1st.

4. Principal's Report - ASA Chino

See #3 Comments

5. Principal's Report - ASA Fontana

Tours are still happening and families are excited about the new location. Tuesday, May 9th, details will be shared with Fontana families regarding new facilities, 5 p.m. via Zoom. Next Sat. May 20th, a picnic will be happening for ASA Fontana families to celebrate our new Wolf pack.

6. CEO's Report

Excited to be in the last board meeting for the 22-23 school year. Remember, that we don't wind down but ramp here at ASA. Updates: Earlier in the year we received a

classified employee grant to help financially support higher education/credentialing schooling. Teacher residency grant also applied for now. Also submitted a literacy grant to help both schools and fund curriculum personnel and resources. We were rewarded \$500K from Silicon Schools and a \$200K Calder Foundation grant. This will help fund many programs as well as our STEAM program over the next three years. Staffing underway for both schools and next month we will be able to share more staffing positions that have been filled. Overhauled onboarding process to help ensure those new to the team are set up for success. Last, compensation for staff will be competitive to local average salaries in the upcoming school year.

D

D.			CHEDULE s for the Reg			T: Board of Directors April 17, 2023
	2.	Check 1	Register for I	March, 2023		
	Mo	otion:	_Shantay	_ Second: _	Claudia	a Roll Call: _Passes 5-0
Ε.	IT	EMS SO	CHEDULE	D FOR DI	SCUSSI	ION/ACTION:
	1.	Financia (see attac	al Update for ched)	March, 2023	<u>3</u>	
		It is rec	ommended tl	ne Board of l	Directors:	s:
		Adopt ar	nd approve the	Financial U _l	pdate forM	March, 2023
		Motion:	Sam	Second:	Marcy	Roll Call: _Passes 5-0
	2.	Revised (see attack	FY23 Budge ched)	t- ASA Chin	<u>o</u>	
		It is reco	ommended th	e Board of D	Directors:	:
		Adopt an	nd approve the	Revised FY	23 Budget	et - ASA Chino
		Motion:	Claudia	Second:	Shantay	y Roll Call: _Passes 5-0
	3.	Revised (see attack	FY23 Budge ched)	t- ASA Fonta	ana	
		It is reco	ommended th	e Board of D	Directors:	:
		Adopt ar	nd approve the	Revised FY	23 Budget	et - ASA Fontana
		Motion:	Marcy	Second:	Ггоу	Roll Call: Passes 5-0

4.	Form 990 Income Tax Return for Year Ending June, 2022
	(see attached)
	It is recommended the Board of Directors:
	Adopt and approve the Form 990 Income Tax Return for Year Ending June, 2022
	Motion:Sam Second:Shantay Roll Call: _Passes 5-0
5.	2023-24 Calendar: Regular Meeting of the Board of Directors
	(see attached)
	It is recommended the Board of Directors:
	Adopt and approve the 2023-24 Calendar: Regular Meeting of the Board of Directors
	Motion:Shantay Second:Troy Roll Call: _Passes 5-0
6.	2022-2023 STEAM-aligned Professional Development Proposal for ASA Fontana (PCSGP) (see attached)
	It is recommended the Board of Directors:
	Adopt and approve the Regur Development Group Proposal in the amount not to exceed \$30,000.00
	Sam asked what the return on investment is for money spent on the Development.
	Motion:Sam Second:Troy Roll Call: _Passes 5-0
7.	2023-2024 STEAM-aligned Professional Development Proposal for ASA Fontana (PCSGP) (see attached)
	It is recommended the Board of Directors:
	Adopt and approve the Regur Development Group Proposal in the amount not to exceed \$20,000.00
	Sam asked what the return on investment is for money spent on the Development.
	Motion:Sam Second:Shantay Roll Call: _Passes 5-0
8.	2023-2024 STEAM-aligned Professional Development Proposal for ASA Chino (LCAP) (see attached)

	It is recommended the Board of Directors:
	Adopt and approve the Regur Development Group Proposal in the amount not to exceed \$30,000.00
	Motion:Shantay Second:Marcy Roll Call: _Passes 5-0
9.	TimeClockPlus Quote (see attached)
	It is recommended the Board of Directors:
	Adopt and approve the TimeClockPlus Quote in the amount\$17,737.50
	Sam asked if other vendors were asked. Sara Lopez stated that Charter Safe comes highly recommended and that we have a business relationship with them currently. Troy stated that he wasn't comfortable with the 2 year contract.
	Motion: Second: Roll Call: _Passes 5-0
10.	Job Description: Nurse (see attached)
	It is recommended the Board of Directors:
	Adopt and approve the Job Description: Nurse
	Motion:Sam Second:Troy Roll Call: _Passes 5-0
11.	Facilities Use Agreement Between the Fontana Unified School District and Allegiance STEAM Academy (see attached)
	It is recommended the Board of Directors:
	Adopt and approve the Facilities Use Agreement Between the Fontana Unified School District and Allegiance STEAM Academy
	Marcy stated that it is unfortunate it took so long and hopes that we get a better relationship. Sam stated that she agrees with Marcy. She thanked Sebastian for all the hard work. Claudia stated that she is frustrated and is hoping that things will get better.
	Motion: Sam Second: Shantay Roll Call: Passes 4-1

F. COMMUNICATIONS

1. Comments from CEO

Huge thank you to each of the board members for their scrutiny over each board item which shows commitment to school and students. Huge thank you to staff that make a thousand decisions a day but still reminding families why they choose to be here at ASA. Staff chooses to do hard work since educating kids is the most important work. Continuously raising the bar for those who choose to work for this team. Excited to welcome all of our new families to Allegiance in the next school year. No plans to take the word transparency or accountability lightly. Looking forward to the next chapter and the opportunity to serve more families.

2. Comments from Board of Directors

Claudia Reynolds: Wishing 8th graders well, advising that they are ready for high school from all that they learned here. Thanking staff and parents for all they have done for them. Our eighth graders are amazing and shared how proud she is of them as well as our school.

Troy Stevens: Asking those who did not make it into ASA this year in Fontana to hang in there and remain hopeful for future growth of school. Voted no since he does not agree with the process in Fontana and how they handled facilities agreement. Glad school is opening and excited for new families. Thanked those that helped to write grants that are very beneficial to the school and opening Fontana. Hard to believe we are at the end of the school year already. Has 8th grader and last child in school but will still be a part of this school since all kids are important to him. Recognizes how great school is but knows we can be better. Appreciates hard work. Thanked teachers who seem like his son's best friend. His goal was to have children in an environment where they are happy and learning which has happened here. Lastly, thanked those who have volunteered and encouraged more to help out with all the work that happens here daily.

Marcy Jones: Thank you to staff from bottom of heart as an educator and parent for all we do. Looking forward to STEAM Live and promotion. Thanks to PACK and grateful for grants coming in for the new school. Wishing everyone a great summer!

Sam Odo: Thanks to all, thanks to PACK for their ongoing support. For all 8th graders promoting, known many since Kindergarten and wishing them all the best, inviting them to come back to visit and keep in touch.

Shantay Thompson: Does not have any students here or know any of the teachers but from what she observes, it all seems pretty amazing. She cannot wait to have her kids be a part of the ASA family in Fontana. Excited for 8th grade promotion where she plans on bringing her incoming 7th grader as her guest. Excited for tacos in the park and ASA Fontana opening.

G. ADJOURNMENT

1. It is recommended the Board of Directors:

Αc	ljourn	the I	Regula	r Me	eeting	of	the	Board	l of	D	orector:	s for	May	8,	2023	3
----	--------	-------	--------	------	--------	----	-----	-------	------	---	----------	-------	-----	----	------	---

Motion: _	Sam	Second:	_Shantay	Roll Call:	_Passes 5-0
-----------	-----	---------	----------	------------	-------------

Allegiance STEAM Academy - Chino

Check Register

Check	Vendor Name	Transaction Description	Check Date	Check Amount
Number				
	Imperial Knights Production Company	The Imperial Knights - Balance	4/5/2023	
22062 22063	Braille Abilities, LLC Charter Impact	SpEd Svcs - 01/23 Rush Processing Fees & student data svcs - 02/23	4/6/2023 4/6/2023	10,089.88 1,537.50
	Cintas Corporation #150	Janitorial Supplies	4/6/2023	177.36
22065	JAMF Software, LLC	Software - 03/06/23-03/05/24	4/6/2023	1,269.00
	Madison Knapp	Reimb - 03/16/23-03/18/23	4/6/2023	212.50
	Janice Lien	Reimb - 08/09/22-11/26/22	4/6/2023	347.44
22068 22069	Carmelita Lopez McGraw Hill LLC	Reimb - 02/16/23-02/20/23 Textbooks	4/6/2023 4/6/2023	71.97 221.77
	Scoot.education	Sub Svcs - 03/13/23-03/16/23, 3/17/23	4/6/2023	8,128.00
22071	Swing Education Inc	Sub Svcs - 03/11/23-03/17/23	4/6/2023	244.00
	Waxie Sanitary Supply	Janitorial Supplies	4/6/2023	362.58
	San Bernardino County	STRS 3/2023	4/6/2023	129,455.59
22074 22075	Beyond the Message, LLC Carrie Birchler	Consulting Svcs Consulting Svcs	4/13/2023 4/13/2023	4,050.00 5,198.01
	Charter Impact	Business Mgmt svcs - 04/23, Rush Proc Fees 01/23-03/23	4/13/2023	23,574.00
22077	Cintas Corporation #150	Janitorial Supplies	4/13/2023	88.68
22078	ClickHaus	Consulting Svcs - 06/22	4/13/2023	1,225.00
22079	CliftonLarsonAllen LLP	Audit Svcs - 06/30/22	4/13/2023	7,350.00
22080	Guitar Center Stores Stores, Inc dba Woodwind & Braqsswind	School Supplies	4/13/2023	103.43
22081	Horace Mann Insurance Company	Insurance Svcs - 04/23	4/13/2023	953.22
22082 22083	IXL Learning Kaiser Foundation Health Plan	Software - Extra Licenses Health Ins - 05/23	4/13/2023 4/13/2023	210.00 19,474.60
	Scoot.education	Sub Svcs - 03/20/23-03/22/23, 3/23/23	4/13/2023	4,650.00
	Southern California Counsil of Chinese Schools	Competition Fees	4/13/2023	255.00
22086	Sterling Administration	Cobra Renewal Fee - 03/01/23-02/29/24	4/13/2023	VOID
	Sunny Kids Therapy Inc	SpEd Svcs - 03/23	4/13/2023	8,232.00
22088	Waxie Sanitary Supply	Janitorial Supplies	4/13/2023	1,637.97
22089 22090	Rylee Borges Braille Abilities, LLC	Reimb - 04/14/23 SpEd Svcs - 03/23	4/18/2023 4/18/2023	21.54 1,560.00
	Charter Impact	Student Data svcs - 03/23	4/18/2023	1,202.50
	Christina Chavez	Reimb - 12/08/22-01/13/23	4/18/2023	185.50
22093	Chino Valley Chamber of Commerce	Membership Fees - 2023	4/18/2023	265.00
22094	Cheyenne Gutierrez	Reimb - 11/13/22-02/26/23	4/18/2023	165.72
22095	Samantha Odo	Reimb - 12/16/22	4/18/2023	390.99
22096 22097	Optiva IT Procopio, Cory, Hargreaves & Savitch LLP	IT Svcs - 04/23 Legal Svcs - 03/31/23	4/18/2023 4/18/2023	6,825.00 1,303.50
	Scoot.education	Sub Svcs - 04/03/23-04/07/23	4/18/2023	7,739.00
22099	Swing Education Inc	Sub Svcs - 04/01/23-04/07/23	4/18/2023	244.00
22100	Stephen Wierzbinski	Reimb - 03/29/23-04/02/23	4/18/2023	397.88
	Blue Shield of California	Health Ins - 05/23	4/25/2023	22,434.32
	Rylee Borges	Reimb - 04/15/23, 04/19/23 SpEd Svcs - 02/23-04/23, 10/22-01/23	4/25/2023	52.78
	Braille Abilities, LLC Chino Valley USD	Copier Lease - 02/20/23-03/19/23, 03/01/23-03/31/23, Office Supplies	4/25/2023 4/25/2023	19,454.90 2,960.03
22105	Cintas Corporation #150	Janitorial Supplies	4/25/2023	177.36
22106	Maria Cumsille	Insurance Fee	4/25/2023	1,400.00
22107	Lori Cunninghan	Reimb - 04/10/23	4/25/2023	44.57
	Gayle Hinazumi	SpEd Svcs - 03/23	4/25/2023	2,500.00
22109 22110	MetLife Small Business Center Callie Moreno	Health Ins - 05/23 Reimb - 01/19/23-03/29/23, 03/14/23-04/21/23	4/25/2023 4/25/2023	3,471.41 485.37
22110	Raptor Technologies, LLC	Badges Supplies	4/25/2023	65.57
	Scoot.education	Sub Svcs - 04/11/23-04/14/23	4/25/2023	7,558.00
22113	Erica Verdin	Reimb - 07/26/22-03/21/23	4/25/2023	359.56
	Visser Bus Service	Field Trip - 04/19/23	4/25/2023	2,835.00
ACH	Aquarium of The pacific	Field Trip - 01/23	4/1/2023	701.50
ACH	CharterSafe IR Morgan	Package Premium & Workers Comp FY22/23	4/4/2023	22,861.00
ACH ACH	JP Morgan Mid Atlantic Trust Company	JP Morgan Account Verification Charge Mid Atlantic - No Backup 04/23	4/10/2023 4/11/2023	0.90 4,535.00
ACH	Confidential	Confidential	4/11/2023	602.50
ACH	Internal Revenue Services	Federal Tax Payment PPE041023	4/12/2023	11,404.82
ACH	Employment Development Department	State Tax Pmt SDI & CA PIT PPE041023	4/12/2023	1,241.22
ACH	Employment Development Department	State Tax Pmt SUI PPE041023	4/12/2023	825.57
ACH	Confidential Employment Development Department	Confidential	4/12/2023	360.50
ACH ACH	Employment Development Department Internal Revenue Services	2023 Q1 ETT Payment Federal Tax Payment PPE042523	4/17/2023 4/26/2023	828.24 65,311.01
ACH	Employment Development Department	State Tax Pmt SDI & CA PIT PPE042523	4/26/2023	20,101.83

Allegiance STEAM Academy - Fontana

Check Register

Check Number	Vendor Name	Transaction Description	Check Date	Check A	mount
80024	Beyond the Message, LLC	Consulting Svcs	4/13/2023	\$ 1,	,050.00
80025	OnPages Ideas, Inc.	Hello Campus - Monthly Fee	4/13/2023		45.00
80026	Procopio, Cory, Hargreaves & Savitch LLP	Legal Svcs - 03/31/23	4/18/2023	6,	,083.00
		Total Disbursement	s Issued in April	\$ 7,1	178.00

Allegiance STEAM Academy - Chino

Check Register - greater than \$2,000

Check Number	Vendor Name	Transaction Description	Check Date	Check Amount
Employe	e Benefits			
ACH	CharterSafe	3601 - Workers' Compensation	4/4/2023	22,861.00
22073	San Bernardino County	3101/9513 - STRS	4/6/2023	129,455.59
ACH	Mid Atlantic Trust Company	3401 - Health and Welfare	4/11/2023	4,535.00
ACH	Internal Revenue Services	3301/3311/9512 - Payroll taxes	4/12/2023	11,404.82
22083	Kaiser Foundation Health Plan	3401 - Health and Welfare	4/13/2023	19,474.60
22109	MetLife Small Business Center	3401 - Health and Welfare	4/25/2023	3,471.41
22101	Blue Shield of California	3401 - Health and Welfare	4/25/2023	22,434.32
ACH	Employment Development Department	3301/3311/9512 - Payroll taxes	4/26/2023	20,101.83
ACH	Internal Revenue Services	3301/3311/9512 - Payroll taxes	4/26/2023	65,311.01
				299,049.58
Operatio	ns and Housekeeping			
22104	Chino Valley USD	5501 - Utilities	4/25/2023	2,960.03
			. <u>-</u>	2,960
•	ement Services			
22062	Braille Abilities, LLC	5102 - Special Education	4/6/2023	10,089.88
22070	Scoot.education	5103 - Substitute Teacher	4/6/2023	8,128.00
22084	Scoot.education	5103 - Substitute Teacher	4/13/2023	4,650.00
22087	Sunny Kids Therapy Inc	5102 - Special Education	4/13/2023	8,232.00
22098	Scoot.education	5103 - Substitute Teacher	4/18/2023	7,739.00
22103	Braille Abilities, LLC	5102 - Special Education	4/25/2023	19,454.90
22108	Gayle Hinazumi	5102 - Special Education	4/25/2023	2,500.00
22112	Scoot.education	5103 - Substitute Teacher	4/25/2023	7,558.00
			. <u>-</u>	68,352
	nal/Consulting Services			
22061	Imperial Knights Production Company	5806 - Special Activities	4/5/2023	
22096	Optiva IT	5801 - IT	4/18/2023	6,825.00
22079	CliftonLarsonAllen LLP	5802 - Audit and Tax	4/13/2023	7,350.00
22076	Charter Impact	5811 - Management Fee	4/13/2023	23,574.00
22074	Beyond the Message, LLC	5805 - General Consulting	4/13/2023	4,050.00
22075	Carrie Birchler	5805 - General Consulting	4/13/2023	5,198.01
22114	Visser Bus Service	5806 - Special Activities	4/25/2023	2,835.00
			-	52,082
			Total Disbursement over \$2,000	\$ 422,443.40

Allegiance STEAM Academy - Fontana

Check Register - greater than \$2,000

Check Number	r Vendor Name	Transaction Description	Check Date	Check Amount
Professional/0 80026	onsulting Services Procopio, Cory, Hargreaves & Savitch LLP	5803 - Legal	4/18/2023	6,083.00
				6,083.00
		Total Disb	irsement over \$2,000	\$ 6,083.00



Allegiance STEAM Academy Schools

Monthly Financial Presentation – April 2023

April Highlights

Highlights

Chino Forecast

- Forecast surplus +\$644K, a +\$439K change from budget due to increases in revenue.
- Revenue forecast \$11.84M, a +\$1M increase includes one-time funds and P-2 adjustments.
- Expenses forecasted \$11.2M, above budget +(\$583K). Due to one-time funds and staffing model changes.
- Cash ended the month at \$2.14M, 22% of expenses.

Fontana Forecast

- Forecast surplus +\$592K.
- Revenue forecast \$1.1M includes PCSGP and Growth Fund.
- Expenses forecast \$587K, above budget +(\$532K). Due to grant funds and staffing model changes.
- Cash ended the month at \$1.02M, 634 days of expenses.

Compliance and Reporting

- LCAP June 30
- Preliminary Budget June 30
- EPA Spending Plan June 30
- Consolidated Application
- Revolving Loan June 30

Enrollment and Revenues

- Forecasted enrollment and ADA adjusted to P-2
- P-2 Achieved 951 Enrollment, with a 94% ADA.







Allegiance STEAM Academy -Thrive

Monthly Financial Presentation – April 2023

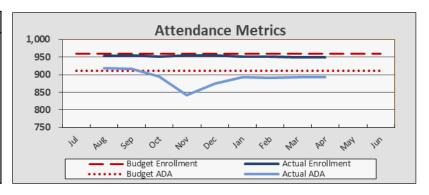


Attendance Data and Metrics

Enrollment and Per Pupil Data

Enrollment & Per Pupil Data									
	<u>Actual</u>	<u>Forecast</u>	<u>Budget</u>						
Average Enrollment	952	951	960						
ADA	891	897	912						
Attendance Rate	93.5%	94.3%	95.0%						
Unduplicated %	36.0%	36.0%	34.5%						
Revenue per ADA		\$13,206	\$11,868						
Expenses per ADA		\$12,486	\$11,643						

Attendance Metrics



P-2 ADA Achieved 897

The forecasted enrollment is adjusted to 951 (down 9) from budget Changes in ADA will impact State Aid forecast revenue by approx. +\$10.5k per ADA



Revenue

April Updates

• **Year-To-Date** –Variance in Year-to-Date due to the timing of receivable funds.



State Aid-Rev Limit: Adjusted due to P-2 ADA

• Federal Revenue: Adjustment per one-time funds planned.

• Other State revenue: One-time funds planned FY23-FY24.

One-Time Funding																
	202	0/21		2021/22	2	2022/23	2	2023/24	2	2024/25	2	2025/26	2	2026/27	2	027/28
ELO-G ESSER II		100,450	\$	364,915	\$	7,291	\$	-	\$	-	\$	-	\$	-	\$	-
ESSER III 3213				88,902		144,932		114,631								
ESSER III 3214 Learning Loss				-		7,429										
Expanded Learning Opportunities Program FY21-22				79,673		73,021										
UPK/Pre-K 21-22				-		112,690										
UPK/Pre-K 22-23								69,016								
Educator Effectiveness Block Grant				16,663		30,660		110,006								
Expanded Learning Opportunities Program FY22-23				-		66,480		415,147								
Instructional Material Block Grant				-		257,804		50,000		50,000		204,104				
Learning Recovery Emergency Block Grant		<u>-</u>		<u>-</u>		201,160		110,000		114,200		118,000		125,000		28,000
	\$	100,450	\$	1,005,206	\$	901,467	\$	868,800	\$	164,200	\$	322,104	\$	125,000	\$	28,000

Revenue

State Aid-Rev Limit Federal Revenue Other State Revenue Other Local Revenue Total Revenue

	Year-to-Date											
	Actual		Budget	Fav/(Unf)								
\$	6,844,448	\$	6,655,905	\$	188,543							
	425,451		427,539		(2,088)							
	1,149,320		689,862		459,459							
l	110,023				110,023							
<u>\$</u>	8,529,242	\$	7,773,306	\$	755,936							

Annual/Full Year												
Forecast		Budget		Fav/(Unf)								
\$ 9,447,040	\$	9,231,796	\$	215,244								
652,572		563,233		89,339								
1,638,038		1,029,024		609,014								
 110,023			_	110,023								
\$ 11,847,674	\$	10,824,053	\$	1,023,621								



Expenses



April Updates

 Expenses update – Expenses are slightly above budget due to one-time funds, and changes in the staffing model.

One-Time Funding Spending Plan																
	202	0/21		2021/22	2	2022/23		2023/24	2	2024/25	2	2025/26	2	2026/27	20	027/28
ELO-G ESSER II	\$	100,450	\$	364,915	\$	7,291	\$	-	\$	-	\$	-	\$	-	\$	-
ESSER III 3213				88,902		144,932		114,631		-		-		-		-
ESSER III 3214 Learning Loss				-		7,429		-		-		-		-		-
Expanded Learning Opportunities Program FY21-22				79,673		73,021		-		-		-		-		-
UPK/Pre-K 21-22				-		112,690		-		-		-		-		-
UPK/Pre-K 22-23								69,016								
Educator Effectiveness Block Grant				16,663		30,660		110,006		-		-		-		-
Expanded Learning Opportunities Program FY22-23				-		66,480		415,147		-		-		-		-
Instructional Material Block Grant				-		257,804		50,000		50,000		204,104		-		-
Learning Recovery Emergency Block Grant						201,160		110,000	_	114,200		118,000	_	125,000		28,000
	\$	100,450	\$	1,005,206	\$	901,467	\$	868,800	\$	164,200	\$	322,104	\$	125,000	\$	28,000

	Year-to-Date							
		Actual		Budget	F	av/(Unf)		
Expenses								
Certificated Salaries	\$	3,953,399	\$	4,068,133	\$	114,735		
Classified Salaries		1,424,285		1,239,323		(184,962)		
Benefits		1,602,190		1,844,007		241,818		
Books and Supplies		849,679		651,138		(198,541)		
Subagreement Services		394,604		100,989		(293,615)		
Operations		233,286		243,468		10,182		
Facilities		46,103		19,833		(26,269)		
Professional Services		773,800		587,151		(186,648)		
Depreciation		14,085		417		(13,668)		
Interest		1,143				(1,143)		
Total Expenses	\$	9,292,572	\$	8,754,460	\$	(538,112)		

Annual/Full Year											
Forecast		Budget		Fav/(Unf)							
\$ 4,814,924	\$	4,959,781	\$	144,857							
1,784,227		1,524,944		(259,283)							
2,019,910		2,238,532		218,622							
960,962		713,347		(247,615)							
394,661		122,900		(271,761)							
279,177		292,327		13,150							
47,731		23,800		(23,931)							
885,759		742,015		(143,744)							
 14,560		500		(14,060)							
1,143		_	_	(1,143)							
\$ 11,201,911	\$	10,618,145	\$	(584,908)							



Surplus / (Deficit) & Fund Balance

- Current forecast annual surplus \$645K, +\$438K above budget due to changes in revenue increases from one-time funds and State Aid.
- School forecast ending fund balance of \$5.8M (52%), 191-day expenses.

Total Surplus(Deficit)
Beginning Fund Balance
Ending Fund Balance

As a % of Annual Expenses

	Year-to-Date										
	Actual		Budget	Fav/(Unf)							
\$	(763,330)	\$	(981,154)	\$	217,824						
_	5,224,078		5,224,078								
<u>\$</u>	4,460,748	\$	4,242,924								
	39.8%		40.0%								

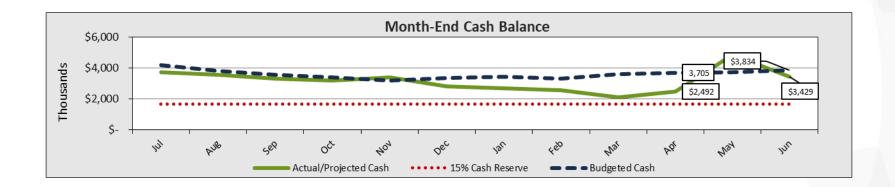
	Annual/Full Year											
	Forecast		Budget	Fav/(Unf)								
\$	645,763	\$	205,908	\$	438,712							
	5,224,078		5,224,078									
<u>\$</u>	5,869,841	<u>\$</u>	5,429,986									
	52.4%		51.1%									



Cash Balance



- Cash at month end \$2.4 million, 22% of expenses.
- Cash increase due to AR of +\$900K of one-time funds.







Allegiance STEAM Academy -Fontana

Monthly Financial Presentation – April 2023

Revenue

- April Updates
 - Year-To-Date -Variance in Year-to-Date due to the timing of receivable funds.
 - Forecast revenue
 - Federal Revenue: PCSGP Grant.
 - Other Local Revenue: Charter School Growth Fund, Calder Foundation and Silicon Schools Grant

Revenue

Federal Revenue
Other Local Revenue

Total Revenue

Year-to-Date												
Actual		Budget	Fav/(Unf)									
		_										
128,169	\$	-	\$	128,169								
380,000		-		380,000								
508,169	\$	-	\$	508,169								
	128,169	128,169 \$ 380,000	Actual Budget 128,169 \$ - 380,000 -	Actual Budget F 128,169 \$ - \$ \$ 380,000 -								

	Annual/Full Year											
	Forecast		Budget	Fav/(Unf)								
\$	600,000	\$	-	\$	600,000							
	580,000		<u> </u>		580,000							
<u> </u>	1,180,000	<u>\$</u>	_	<u>\$</u>	1,180,000							





Expenses

April Updates

Total forecasted expenses above budget due to awarded grant funds.

Expenses

Certificated Salaries
Classified Salaries
Benefits
Books and Supplies
Subagreement Services
Operations
Professional Services
Interest
Total Expenses

Year-to-Date								
	Actual Budget Fav/(Unf)							
				-				
\$	131,544	\$	-	\$	(131,544)			
	36,770		-		(36,770)			
	40,577		-		(40,577)			
	30,525		6,120		(24,405)			
	-		-		-			
	697		-		(697)			
	58,430		33,272		(25,158)			
	7,734		_		(7,734)			
\$	306,276	\$	39,392	\$	(266,884)			

Annual/Full Year									
	Forecast Budget Fav/(Unf)								
\$	161,149	\$	-	\$	(161,149)				
	38,954		-		(38,954)				
	52,758		-		(52,758)				
	122,347		16,320		(106,027)				
	37,143		-		(37,143)				
	80,412		-		(80,412)				
	85,144		38,340		(46,804)				
	9,280				(9,280)				
<u>\$</u>	587,187	\$	54,660	<u>\$</u>	(532,527)				



Surplus / (Deficit) & Fund Balance

- Forecast annual surplus +592K, + 647K above budget due to awarded grant funds.
- Fund balance forecast +\$490k, 83.5%.

Total Surplus(Deficit)
Beginning Fund Balance
Ending Fund Balance
As a % of Annual Expenses

Year-to-Date									
	Actual Budget Fav/(Unf)								
\$	201,893	\$	(39,392)	\$	241,284				
	(102,773)		(102,773)						
<u>\$</u>	99,119	\$	(142,165)						
	16.9%		-260.1%						

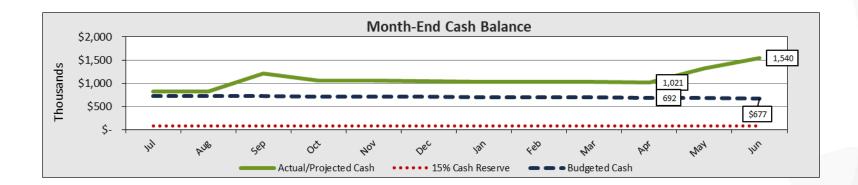
Annual/Full Year								
	Forecast Budget Fav/(Unf)							
\$	592,813	\$	(54,660)	\$	647,473			
	(102,773)		(102,773)					
<u>\$</u>	490,039	\$	(157,433)					
	83.5%		-288.0%					



Cash Balance



- Current cash \$1M, 364 days of expenses.
- Cash increase due to multiple grant funds totaling a combined \$580k.





Compliance Deadlines (next 60 days)



Area	Due Date	Description	Completed By	Board Must Approve	Signature Required	Additional Information
FINANCE	Jun-09	Consolidated Application (ConApp) reporting - Winter - The ConApp is used by the CDE to distribute categorical funds from various state and federal programs to county offices, school districts, and direct-funded charter schools throughout California. The winter release is submitted in January of each year and contains the LEA's entitlements for each funded program.	Charter Impact with ASA support	No	No	https://www.cde.ca.gov/fg/aa/co/cars.asp
FINANCE	Jun-25	Certification of the Second Principal Apportionment - The Principal Apportionment includes funding for the Local Control Funding Formula, which is the primary source of an LEA's general purpose funding; Special Education (AB 602); and funding for several other programs. The Second Principal Apportionment (P-2), certified by June 25, is based on the second period data that LEAs report to CDE in April and May. P-2 supersedes the P-1 Apportionment calculations and is the final state aid payment for the fiscal year ending in June.	FYI	No	No	https://www.cde.ca.gov/fg/aa/pa/
FINANCE	Jun-30	Local Control and Accountability Plan - The LCAP is a three-year plan that describes the goals, actions, services, and expenditures to support positive student outcomes that address state and local priorities. The LCAP provides an opportunity for local educational agencies (LEAs) to share their stories of how, what, and why programs and services are selected to meet their local needs. The components of the LCAP for the 2023-2024 LCAP year must be posted as one document assembled in the following order: LCFF Budget Overview for Parents Plan Summary Engaging Educational Partners Goals and Actions Increased or Improved Services for Foster Youth, English Learners, and Low-income students Action Tables Instructions The LCAP must be presented at the same public meeting as the budget, preceding the budget hearing. LCAP and budget adoption must be at least 1 day after the public hearing.	ASA with Charter Impact support	Yes	No	https://www.cde.ca.gov/re/lc/
FINANCE	Jun-30	Submit Preliminary Budget Plan to Authorizer - Charter Schools are required to submit their annual budgets to their authorizer by the authorizer-imposed deadline. Authorizers then use the budget to determine if the Charter School has reasonable financial health to sustain operations. The budget must be presented at the same public meeting as the LCAP, following the budget hearing. LCAP and budget adoption must be at least 1 day after the public hearing.	Charter Impact	Yes	No	https://www.cde.ca.gov/fg/sf/fr/calendar22district.asp
FINANCE	Jun-30	Education Protection Account (EPA) spending plan - The governing board is required to approve a spending plan for EPA funds prior to recording allocable expenses for the year. This approval is not required by June 30th but is commonly approved during the annual budget adoption meeting for the upcoming year.	Charter Impact	Yes	No	https://www.cde.ca.gov/fg/aa/pa/pafaq.asp
FINANCE	Jun-30	School Nutrition Application Due for Community Eligibility or Provision 2 - School Nutrition Program Provisions 1, 2, 3, and the Community Eligibility Provision are alternative ways for local educational agencies to claim student meals. Provisions are methods for reducing paperwork and other administrative burdens at the local level by simplifying the traditional operating procedures for meal eligibility and meal counting. Schools must apply to participate in Provisions and receive approval from the California Department of Education (CDE) prior to implementation.	ASA	No	No	https://www.cde.ca.gov/ls/nu/sn/cep.asp https://www.cde.ca.gov/ls/nu/sn/provisions.asp



Compliance Deadlines (next 60 days)



Area	Due Date	Description	Completed By	Board Must Approve	Signature Required	Additional Information
DATA	Jun-30	Principal Apportionment Data Collection - End-of-Year ADA data must be reconciled and submitted to Charter School authorizers for funding purposes. All attendance data collected from the first day of school to June 30 must be included in this submission. Due dates may vary and are prescribed by the schools' authorizer. The Principal Apportionment includes funding for the Local Control Funding Formula, which is the primary source of an LEA's general purpose funding; Special Education (AB 602); Expanded Learning Opportunities Program; and funding for several other programs. The Principal Apportionment is a series of apportionment calculations that adjust the flow of state funds throughout the fiscal year as information becomes known.	Charter Impact with ASA support	No	Yes	https://www.cde.ca.gov/fg/aa/pa/index.asp
DATA	Jun-30	English Language Proficiency Assessment - Students must be reclassified as fluent English proficient (RFEP) on or before 6/30 per the school's reclassification criteria. Reclassification is the process whereby a student is reclassified from English learner (EL) status to Fluent English Proficient (RFEP) status. Reclassification can take place at any time during the academic year, immediately upon the student meeting all the criteria. General information on how to setup, monitor and report students' RFEP status can be found at the website within the Notes column.	ASA with Charter Impact support	No	No	https://www.cde.ca.gov/sp/el/rd/
FINANCE	Jun-30	CSFA Charter School Revolving Loan Application - The CA School Finance Authority's Charter School Revolving Loan Fund provides low-interest loans of up to \$250,000 to new charter schools in their first charter term to assist them with meeting the purposes of the school's approved charter. The program is available to any charter school that is not a conversion of an existing public school, and that has not yet completed the full term of its initial charter.	ASA with Charter Impact support	Yes	Yes	http://www.treasurer.ca.gov/csfa/csrlf/index.asp
OPERATIONS	Jun-30	Approve school calendar and instructional minutes - 180/175 days charter schools and are allowed to shorten instructional year by 5 days without fiscal penalty. Kindergarten ~ 600 hours; Grades 1-3 ~ 840 hours; Grades 4-8 ~ 900 hours; Grades 9-12 ~ 1080 hours	ASA with Charter Impact support	Yes	No	https://www.cde.ca.gov/fg/aa/pa/lcffitfaq.asp
FINANCE	Jun-30	Executive School Leadership Review Evaluation – The board of directors is responsible for hiring and establishing the compensation (salary and benefits) of the executive director by identifying compensation that is "reasonable and not excessive". The board conducting the review should document who was involved and the process used to conduct the review, as well as the disposition of the full board's decision to approve the executive director's compensation (minutes of a meeting are fine for this). The documentation should demonstrate that the board took the comparable data into consideration when it approved the compensation.	ASA	Yes	No	This is an IRS requirement for Executive Director positions. If needed, Charter Impact can provide data on comparable salaries for your organization's Board of Directors.
GOVERNANCE	Jun-30	Review your Homeless Education Policy - A Homeless Education Policy is used to ensure that your school is compliant with key provisions of the Education for Homeless Children and Youths Act. It is also used to collect the contact information for your required designated homeless liaisons at your school. All schools are required to establish a board approved Homeless Education Policy.	ASA	No	No	https://www.cde.ca.gov/sp/hs/cy/strategies.asp
GOVERNANCE	Jun-30	Review your Parental Involvement Policy - Every local educational agency (LEA) in California must have a parental involvement policy: Federal requirement (LEAs accepting Title I funds). State requirement (California Education Code [EC] for non-Title I schools. Parents must be involved in how the funds reserved for parental involvement will be allocated for parental involvement activities. Keep minutes and sign-in sheets documenting these discussions. The California Department of Education (CDE) reviews the Consolidated Application and Reporting System (CARS) to see if the required reservation has been made.	ASA	Yes	No	https://www.cde.ca.gov/sp/sw/t1/parentfamilyinvolve.asp
FINANCE	Jul-14	Federal Stimulus Reporting - Local educational agencies (LEAs) are required to report to the California Department of Education (CDE) on funds received through the CARES Act, the CRRSA Act, and the ARP. (ESSER I, GEER, ESSER II, ESSER III). LEAs are required to report status of funds for the period April 1, 2023- June 30, 2023.	Charter Impact with ASA support	No	No	https://www.cde.ca.gov/fg/cr/reporting.asp



Compliance Deadlines (next 60 days)



4						
Area	Due Date	Description	Completed By	Board Must Approve	Signature Required	Additional Information
FINANCE	Jul-31	Federal Cash Management - Period 1 - The Title I, Part A; Title I, Part D, Subpart 2; Title II, Part A; Title III LEP; Title III Immigrant; and Title IV programs under the Elementary and Secondary Education Act of 1965 (ESEA), as amended by the ESSA, will utilize the Federal Cash Management program. Charter schools that are awarded a grant under any of these programs must submit the CMDC report for a particular quarter in order to receive an apportionment for that quarter; CDE will apportion funds to LEAs whose cash balance is below a certain threshold.	Charter Impact	No	No	https://www.cde.ca.gov/fg/aa/cm/
FINANCE	Jul-31	Public Charter School Grant Program and Dissemination Grant Program - Qtr 4 - The California Public Charter Schools Grant Program (PCSGP) Quarterly Expenditure Report (QER) is the accountability document that reflects the dollar amount spent towards work plan activities. A QER is due to the California Department of Education's Charter Schools Division within 30 days of each respective quarter.	Charter Impact	No	Yes	https://www.cde.ca.gov/sp/cs/re/pcsgp.asp
GOVERNANCE	Jul-31	Annual review of organization's Fiscal Policies - Board approved fiscal policies define the organization's financial operations and internal controls to ensure compliance with industry and government regulations. An annual review is recommended to ensure compliance with current procedures and annually updated regulations. If updates are necessary, revised policies may be documented and presented for Board approval.	Charter Impact with ASA support	Yes	No	
FINANCE		PENSEC Pupil Estimates for New and Significantly Expanding Charters - Charter schools in their first year of operation that begin instruction by September 30th, and continuing charter schools that are expanding by adding one or more grade levels, may apply for a special advance on their funding for LCFF State Aid and EPA State Aid, and potentially Federal funding. The special advance is based on estimated ADA and pupil counts.	Charter Impact	No	Yes	https://www.cde.ca.gov/fg/aa/pa/pensecinstr22.asp
FINANCE	Due Date TBD	Complete Consolidated Application reporting - Spring - The Consolidated Application (ConApp) is used by the California Department of Education (CDE) to distribute categorical funds from various state and federal programs to county offices, school districts, and direct-funded charter schools throughout California. Annually, in May, each local educational agency (LEA) submits the spring release of the application to document participation in these programs and provide assurances that the district will comply with the legal requirements of each program.	Charter Impact with ASA support	Yes	No	https://www.cde.ca.gov/fg/aa/co/index.asp_



Appendices



As of April 30, 2023

- Cash Flow Monthly and Annual Forecast
- Statement of Financial Position (Balance Sheet)
- Statement of Cash Flows
- Detailed Month and YTD Budget vs. Actual
- Accounts Payable Aging
- Check Register
- Checks issued over \$2K additional details



Allegiance STEAM Academy - Thrive

Financial Package April 30, 2023

Presented by:



Allegiance STEAM Academy - Thrive

Monthly Cash Flow/Forecast FY22-23

Revised 05/30/2023

ADA = 897.14 Annual Original Favorable / Year-End Jul-22 Aug-22 Oct-22 Feb-23 Mar-23 Jun-23 Sep-22 Nov-22 Dec-22 Jan-23 Apr-23 May-23 (Unfav.) **Budget Total** Accruals Forecast ADA = 912.00 Revenues State Aid - Revenue Limit 334.819 559.360 602.675 602.675 636.193 636,193 697.996 6.925.781 50.775 8011 I CFF State Aid 334 819 645 990 602 675 636.193 636,193 6 875 006 (2.972) 8012 Education Protection Account 42.181 42.180 48.484 46.583 179,428 182,400 8019 State Aid - Prior Year (4,690)(3,526)(4,690) (4,690) (4,689) (22,285) (22,285)8096 In Lieu of Property Taxes 120,680 241,360 160,907 160,907 160,907 160,907 177,844 387,272 193,636 193,636 193,636 212,425 2,364,116 2,174,390 189,726 455,499 576,179 849,078 720,267 763,582 780,519 1,018,775 874,787 825,139 825,139 952,315 9,447,040 9,231,796 215,244 805,762 Federal Revenue 8181 Special Education - Entitlement 23,464 23,464 73,340 120,269 105,303 14.966 8220 Federal Child Nutrition 57,835 33,735 25.083 19.934 32.398 31,677 28.808 9,110 9,110 18.219 265.908 91,488 174.420 59,339 20 973 80.312 80.119 193 8290 Title I, Part A - Basic Low Income 4.111 4.108 8,211 16.430 16.761 (331) 8291 Title II, Part A - Teacher Quality 8296 Other Federal Revenue 79,257 2.500 5.000 36.230 169.653 269.562 (99.909) 27 484 29 333 (10 149) 85,319 33,735 84,421 103,301 39,006 61,010 37,574 68,804 120,743 652,572 563,233 89,339 Other State Revenue 8311 State Special Education 30,352 30,351 163,893 99,337 99,337 138,583 561,853 555,763 6,090 8520 Child Nutrition 3,571 2,071 1,532 1,218 1,972 1,925 1,747 862 862 1,724 17,485 8,660 8,825 8550 Mandated Cost 15,472 15,472 15,472 0 61 844 80 190 70.587 212.622 207,936 4.686 8560 State Lottery 331 34.885 35.216 8598 Prior Year Revenue 35.216 8599 Other State Revenue 97.889 157.336 292,390 170.350 77.424 795.390 241.194 554.196 30.352 30.351 2.071 17.335 1.972 101.460 255.284 294.315 416.180 100.199 177.624 210.895 1.638.038 1.029.024 609,014 Other Local Revenue 8660 Interest Revenue 773 773 773 773 773 773 773 773 773 773 7,734 7,734 8689 Other Fees and Contracts 1,169 1,039 2,208 2,208 8699 School Fundraising 2.830 20.328 (336) 14,636 45.007 13.116 4 500 100.081 100.081 773 3,603 21,101 437 15,409 45,780 773 15,058 1.813 5,273 110,023 110,023 **Total Revenue** 1.314.899 962,912 1.071.566 11.847.674 10.824.053 1.023.621 489,454 627,631 1.036.294 771,483 911,118 1.165.121 836.555 1,375,913 1.283.953 773 Expenses **Certificated Salaries** 1100 Teachers' Salaries 12,858 336,205 349,152 332,953 336,933 342,203 334,666 339,674 322,009 313,070 340,258 340,258 3,700,239 3,633,816 (66,423)1170 Teachers' Substitute Hours 1,520 11,990 12,830 20,315 13,655 10,722 24,024 26,157 22,803 21,946 10,208 10,208 186,377 109,014 (77,363)1175 Teachers' Extra Duty/Stipends 1,278 273 23,617 27,647 4,779 44 298 24,282 8,750 16,381 16,381 167.687 102,808 (64,879) 23,682 27,283 17,334 21,591 22,071 19,967 21,591 14,091 21,591 21,591 232.047 429,472 197,425 1200 Pupil Support Salaries 21,255 1300 Administrators' Salaries 44,296 46,017 34,528 42,324 42,324 32,328 32,328 32,328 53,820 42,324 42,324 474 360 29.417 536.670 62,310 1900 Other Certificated Salaries 4,727 15.982 4,727 4,727 (2,012) 11.881 4.727 54.215 148.000 93.785 4 727 4,727 58,674 422,621 424,686 421,387 442,847 449,694 413,752 468,775 427,394 423,568 430,763 430,763 4,814,924 4,959,781 144,857 **Classified Salaries** 95,327 86,089 85,729 75,502 61,283 85,732 96,101 91,963 100,566 107,294 103,740 989,326 896,035 (93,291) 2100 Instructional Salaries 2200 Support Salaries 15,289 28,957 27,872 30,121 31,921 32,562 43,735 35,309 37,068 32,118 36,933 36,933 388,817 319,709 (69,108)2300 Classified Administrators' Salaries 6,933 6,933 3,813 6,188 7,588 6,188 6,188 7,622 6,188 6,188 6,188 6,188 76,206 83,200 6,994 2400 Clerical and Office Staff Salaries 27,000 27,000 27,339 24,955 24,917 24,377 25,819 25,328 32,600 27,232 31,333 31,333 329,234 226,000 (103,234) 2900 Other Classified Salaries 436 644 (644) 208 49,222 158,425 145,113 146,993 139,928 124,410 161,909 164,361 167,819 166,104 181,748 178,194 1,784,227 1,524,944 (259,283) Benefits 3101 STRS 10,107 77,603 78,352 75,952 81,021 83,437 78,197 85,329 80,030 70,429 80,996 80,996 882,449 947,318 64,869 PERS 12.488 36.211 34.656 36.803 33.571 29,478 35.839 40.086 39.022 41,047 49.172 48.211 436.583 386.878 (49.705) 3202 3301 OASDI 2,922 10,062 8,780 9,784 9,257 7,652 10,133 10,884 10,400 10,529 12,017 11,782 114,203 94,547 (19,656)3311 Medicare 1,514 8,299 8,108 8,090 8,362 8,155 8,204 9,023 8,539 8,350 8,940 8,888 94,473 94,029 (444)3401 Health and Welfare 30,056 28,155 23,598 31,073 32,280 26,923 31,777 24,455 29,192 24,776 46,875 46,875 376,035 570,000 193,965 3501 State Unemployment 119 3,281 1,577 1,288 1,142 1,264 16,335 7,546 2,922 2,549 2,878 2,878 43,779 54,975 11,196 3601 Workers' Compensation 3.245 3.245 3.245 25,970 3.245 3.245 3,245 3.245 3.245 3.245 8 632 8 582 72.389 90 786 18 398 60,451 166,856 158,317 188,959 168,878 160,154 183,731 180,568 173,351 160,925 209,509 208,211 2,019,910 2,238,532 218,622



Allegiance STEAM Academy - Thrive

Monthly Cash Flow/Forecast FY22-23

Revised 05/30/2023

ADA = 897.14 Original Year-End Annual Favorable / Jul-22 Aug-22 Sep-22 Oct-22 Dec-22 Feb-23 Mar-23 Apr-23 May-23 Jun-23 Nov-22 Jan-23 Accruals **Budget Total** (Unfav.) Forecast **Books and Supplies** 28.947 158.904 6.112 173 222 6.106 264.871 (88.471) 4100 Textbooks and Core Materials 31.695 1.003 25.200 403 6.106 176.400 4200 Books and Reference Materials 182 8,629 2,217 7,435 18,463 20,700 2,237 4302 School Supplies 44 3,381 1,107 2,089 235 1,089 14,465 7,884 3,563 14,702 14,702 63,261 74,800 11,539 57,674 12,847 6,728 8,491 2,884 4305 Software 525 5,743 94.891 74.900 (19,991)3,937 12.152 360 17,932 27,402 8,202 11,256 11,256 104.946 108,000 4310 Office Expense 6,172 1,075 5,201 3,054 2,697 4311 Business Meals 31 107 96 2,089 991 619 97 97 6,823 6,300 (523) 4312 School Fundraising Expense 4400 Noncapitalized Equipment 8.243 712 44.461 18.862 14.422 1.322 19.974 3.513 5.733 0 0 117.241 152.100 34.859 4700 Food Services (21,368)61,405 35,807 47,983 21,152 34,370 33,602 30,555 23,481 23,481 290,466 100,147 (190,319) 86,665 41,001 3,421 276,819 96,199 68,243 23,923 108,217 85,980 59,213 55.641 55,641 960,962 713,347 (247,615) **Subagreement Services** 5101 Nursing 315 315 28,700 28.385 41,837 221.396 5102 Special Education 3,477 11.985 18.747 40.623 33.139 5.831 35.421 30.337 52,000 (169.396) 5103 Substitute Teacher 544 6,504 12,481 33,334 29,953 10,253 13,425 37,836 28,563 172,893 42,000 (130,893) 5104 Transportation 5105 Security 29 29 200 143 4,021 48.846 18.489 31,228 73,957 63,407 16,084 68,173 70,400 29 29 394,661 122,900 (271,761) **Operations and Housekeeping** 5201 Auto and Travel 62 412 1.928 3.682 1,400 (2,282)145 306 829 5300 Dues & Memberships 11.910 2.871 1.239 717 410 275 2,618 2.618 22.657 15,000 (7,657)5400 Insurance 9.735 9.735 9.735 9.735 9.735 9.735 9.735 9.735 9.735 9.735 9.735 9.735 116.820 116.000 (820) 5501 Utilities 8,565 8,565 8,565 8,565 8,565 8,565 8,565 8,565 8,565 8,565 8,566 8,566 102,782 137,100 34,318 5502 Janitorial Services 501 501 501 501 501 501 501 501 501 501 503 503 6,012 10,127 4,115 5531 ASB Fundraising Expense 673 14,813 15,486 (15,486)543 9.200 5900 Communications 1,503 1.225 453 453 453 453 453 633 723 916 916 8,728 472 5901 Postage and Shipping 51 307 100 14 686 517 118 609 609 3.009 3.500 491 32,214 19,623 21.412 19.680 19.254 21.143 37.192 20.566 22.945 22.945 279,177 292.327 13,150 20,077 22,125 Facilities, Repairs and Other Leases 5603 Equipment Leases 459 2,651 35,389 3,078 1,365 975 2,185 0 46,103 18,100 (28,003) 0 5604 Other Leases 5610 Repairs and Maintenance 814 814 5,700 4,071 1.629 459 2,651 1,365 35,389 3,078 975 2,185 814 814 47,731 23,800 (23,931) **Professional/Consulting Services** 6,825 6,825 6,825 6,825 6,825 82.445 5801 IT 6,400 6,400 8,220 6,825 6,825 6,825 6,825 81,900 (545) 5802 Audit & Taxes 2,993 2,625 519 6,300 7,350 19,786 11,500 (8,286)5803 Legal 948 15,338 6,004 1,304 23,593 21,500 (2,093)2.000 168 25.988 2.505 6.378 40 1,308 1,308 39.693 75,700 36.007 5804 Professional Development 5805 General Consulting 3,000 5,100 6,213 7,500 4,949 5,800 4,950 14,950 9,274 61,736 26,000 (35,736)Special Activities/Field Trips (75) 29,290 2,688 3,393 1,050 56,957 780 375 6,042 100,500 11,200 (89,300) Bank Charges 43 43 300 214 5807 5808 Printing 415 150 13 657 657 1,892 4,600 2,708 5809 Other taxes and fees 20 454 679 2,700 660 4,513 2,300 (2,213)5810 Payroll Service Fee 27 2,001 1,936 1,759 1,084 1,084 7,891 10,700 2.809 5811 Management Fee 20 295 23.068 21.218 24 601 20 993 25 972 25 594 24.392 23 124 26.314 21,309 21.309 278.187 212,461 (65,726)5812 District Oversight Fee 13,665 17,285 24,173 22,907 22,907 24,173 23,416 26,228 24,754 24,754 255,457 31,195 276,954 21,497 5813 County Fees 5815 Public Relations/Recruitment 3,420 2,937 9,982 6,900 (3,082)26,742 46.512 86,106 70,072 67,141 82,981 148.037 69,926 92,234 84,049 55.980 55.980 885,759 742,015 (143,744) Depreciation 6900 Depreciation Expense 238 3,991 2,226 2,226 2,226 238 238 500 (14,060)238 238 238 14,560 238 238 3,991 2.226 2,226 2,226 2,226 238 238 500 (14,060)Interest 7438 Interest Expense 612 1.143 532 612 1,143 **Total Expenses** 314,206 860,210 855,994 1,160,472 1,045,989 972,559 971,993 1,065,958 1,055,344 989,848 957,667 952,814 11,203,054 10,618,145 (583,765) **Monthly Surplus (Deficit)** (370,756) (228,362) (124,177) (274,506) (61,440) 193,127 (229,404) 320,568 325,051 5,245 118,752 1,283,953 644,620 205,908 439,856



Allegiance STEAM Academy - Thrive

Monthly Cash Flow/Forecast FY22-23

Revised 05/30/2023

ADA = 897.14

CHARTER
IMPACT

Budget Total (Unfav.)

Favorable /

Original

Annual

Forecast

14,560 344,321 -(260,175) (51,137) -(141,373) 268,336 (281,439) (596,401)

AUA - 037.14	Jul-22	Aug-22	Sep-22	Oct-22	Nov-22	Dec-22	Jan-23	Feb-23	Mar-23	Apr-23	May-23	Jun-23	Year-End Accruals
Cash Flow Adjustments													
Monthly Surplus (Deficit)	(313,432)	(370,756)	(228,362)	(124,177)	(274,506)	(61,440)	193,127	(229,404)	320,568	325,051	5,245	118,752	1,283,953
Cash flows from operating activities	(, - ,	(,,	, ,,,,,	, , ,	, , , , , , , ,	(, , ,	,	, , ,	,	,	-,	-, -	,,
Depreciation/Amortization	238	238	238	238	238	3,991	2,226	2,226	2,226	2,226	238	238	-
Public Funding Receivables	703,184	(69,562)	(156,970)	(785,140)	(56,861)	(123,640)	(161,402)	(120,847)	(475,931)	545,239	2,330,204	-	(1,283,953)
Grants and Contributions Rec.	-	-	-	-	-	-	-	-	-	-	-	-	-
Due To/From Related Parties	(773)	(773)	(21,137)	(13,854)	(16,504)	(22,546)	(73,701)	(47,740)	(46,481)	(16,666)	-	-	-
Prepaid Expenses	60,263	13,669	(50,071)	33,376	(54,610)	(13,776)	11,133	(27,392)	(7,750)	(15,979)	-	-	-
Other Assets	-	-	-	-	-	-	-	-	-	-	-	-	-
Accounts Payable	(142,033)	27,311	(27,311)	-	-	-	511	7,022	(7,533)	660	-	-	-
Accrued Expenses	(92,724)	200,847	(197,251)	27,072	58,104	(42,586)	87,068	129,584	(36,214)	134,437	-	-	-
Deferred Revenues	13,748	24,270	434,733	760,969	541,218	258,225	(149,789)	152,577	(189,679)	(610,192)	-	(1,517,517)	-
Cash flows from investing activities Purchases of Prop. And Equip.	-	-	-	-	-	(562,908)	(33,494)	-	-	-	-	-	-
Total Change in Cash	228,470	(174,757)	(246,132)	(101,516)	197,078	(564,681)	(124,321)	(133,973)	(440,793)	364,776	2,335,687	(1,398,527)	
Cash, Beginning of Month	3,487,985	3,716,455	3,541,699	3,295,567	3,194,051	3,391,129	2,826,448	2,702,127	2,568,154	2,127,360	2,492,137	4,827,824	
Cash, End of Month	3,716,455	3,541,699	3,295,567	3,194,051	3,391,129	2,826,448	2,702,127	2,568,154	2,127,360	2,492,137	4,827,824	3,429,297	

Allegiance STEAM Academy - Fontana

Monthly Cash Flow/Forecast FY22-23

Revised 05/23/2023

ADA = 0.00	Jul-22	Aug-22	Sep-22	Oct-22	Nov-22	Dec-22	Jan-23	Feb-23	Mar-23	Apr-23	May-23	Jun-23	Year-End	Annual	-	Favorable /
													Accruals	Forecast	Budget Total	(Unfav.)
Federal Revenue																
8294 Title V, Part B - PCSG	-	-	27,204	-	-	-	-	63,678	-	37,287	217,272	254,559	-	600,000		600,000
	-	-	27,204		-			63,678	-	37,287	217,272	254,559	-	600,000	-	600,000
Other Local Revenue																
8990 Contributions, Restricted	-	-	-	-	380,000	-	-	-	-	-	100,000	100,000	-	580,000	-	580,000
	-	-	-	-	380,000	-	-		-	-	100,000	100,000	-	580,000		580,000
Table			27.204		200.000			62.670		27.207	247 272	254 550		4 400 000		4 400 000
Total Revenue	-		27,204		380,000			63,678	-	37,287	317,272	354,559	-	1,180,000	-	1,180,000
Expenses																
Certificated Salaries																
1300 Administrators' Salaries			6,200	2,205	20.625	14,802	24,798	24.700	24.700	2 207	14,802	14.003		161 140		(161 140)
1900 Other Certificated Salaries	-	-	6,200	15,833	30,635 (15,833)	14,002	24,790	24,798	24,798	3,307	14,602	14,802	-	161,149	-	(161,149)
1900 Other Certificated Salaries			6,200	18,038	14,802	14,802	24,798	24,798	24,798	3,307	14,802	14,802	-	161,149		(161,149)
Classified Salaries			0,200	10,036	14,002	14,002	24,738	24,730	24,730	3,307	14,002	14,002		101,149		(101,143)
2100 Instructional Salaries	_	_	_			895	1,180	2,049	(2,461)	(572)	_	_		1,091	_	(1,091)
2300 Classified Administrators' Salaries		_	3,120	1,092	1,092	1,092	1,092	1,092	1,092	1,092	1,092	1,092		12,948	-	(12,948)
2400 Clerical and Office Staff Salaries	_	_	5,125	2,032	6,247	2,001	5,417	5,417	417	5,417		2,032	_	24,915	_	(24,915)
2 100 Cicrical and Office Start Salaries	-	-	3,120	1,092	7,339	3,988	7,688	8,558	(952)	5,937	1,092	1,092	_	38,954		(38,954)
Benefits					.,		.,,,,,		(00-7	2,001	_,					(00,000)
3101 STRS	_	_	1,184	3,445	2,827	2,827	4,736	4,736	4,736	(991)	3,116	3,116	_	29,735	_	(29,735)
3202 PERS	_	_	792	277	593	1,012	1,951	2,171	1,027	1,229	93	93	_	9,237	-	(9,237)
3301 OASDI	_	_	163	55	132	235	416	470	190	239	_	_	_	1,899	_	(1,899)
3311 Medicare	_	_	128	274	244	268	451	464	242	144	220	220	_	2,655	-	(2,655)
3401 Health and Welfare	_	_	535	(246)	(318)	(318)	(1,505)	903	3,765	672	2,380	2,380	_	8,247	-	(8,247)
3501 State Unemployment	_	_	-	-	36	84	436	197	(82)	(251)	70	70	_	561	_	(561)
3601 Workers' Compensation	_	_	_	-	-	-	-	-	-	-	212	212	_	424	-	(424)
, , , , , , , , , , , , , , , , , , ,	-	-	2,801	3,805	3,515	4,107	6,485	8,941	9,879	1,043	6,091	6,091	-	52,758		(52,758)
Books and Supplies											•					
4100 Textbooks and Core Materials	-	-	-	-	-	8,846	-	-	-	-	_	-	-	8,846	-	(8,846)
4305 Software	-	-	-	-	-	4,500	2,250	-	211	-	-	-	-	6,961	-	(6,961)
4310 Office Expense	-	-	-	-	-	-	-	-	5,137	-	2,331	2,331	-	9,800	16,320	6,520
4311 Business Meals	_	_	_	-	-	302	-	-	68	-	_	-	_	370	-	(370)
4400 Noncapitalized Equipment			8,243		_				969	_	43,580	43,580	_	96,371	_	(96,371)
4400 Noncapitalized Equipment			8,243			13,648	2,250	-	6,384	-	45,911	45,911	-	122,347	16,320	(106,027)
Subagreement Services			0,243			13,040	2,230		0,504		43,311	43,311		122,547	10,320	(100,027)
5102 Special Education	_	_	_		_			_	_	_	4,286	4,286	_	8,571	_	(8,571)
5106 Other Educational Consultants	_	_	_		_			_	_	_	14,286	14,286	_	28,571	_	(28,571)
5250 Other Educational Consultants								-	-		18,571	18,571	-	37,143		(37,143)
Operations and Housekeeping											10,571	10,5/1		37,143		(37,143)
5201 Auto and Travel	_	_	_		23				10		_	_		33	_	(33)
5516 Miscellaneous Expense		_			-	_			-		39,857	39,857		79,715	-	(79,715)
5901 Postage and Shipping	_	_	-			_	_		665		-	-	_	665	-	(665)
22.22 . ostage and simplify	-	-		-	23			-	675		39,857	39,857	-	80,412		(80,412)
									0/3		55,557	55,557				(00,)



Allegiance STEAM Academy - Fontana

Monthly Cash Flow/Forecast FY22-23

Revised 05/23/2023

neviseu 05/25/2025															
ADA = 0.00	Jul-22	Aug-22	Sep-22	Oct-22	Nov-22	Dec-22	Jan-23	Feb-23	Mar-23	Apr-23	May-23	Jun-23	Year-End Accruals	Annual Forecast	Original Fa
Professional/Consulting Services															
5802 Audit & Taxes	-	-	-	-	-	-	-	-	-	-	-	-	-	-	8,000
5803 Legal	-	-	-	-	-	-	-	316	5,333	6,083	4,286	4,286	-	20,303	30,000
5804 Professional Development	-	-	-	-	-	-	-	-	2,691	-	9,023	9,023	-	20,737	-
5805 General Consulting	-	1,200	300	2,463	1,050	2,400	3,000	3,000	3,550	3,649	-	-	-	20,612	-
5807 Bank Charges	-	-	-	-	-	-	-	-	-	-	49	49	-	97	340
5809 Other taxes and fees	-	-	-	-	-	-	45	-	(45)	45	-	-	-	45	-
5815 Public Relations/Recruitment	-	-	6,840	-	-	7,055	-	-	2,616	6,840	-	-	-	23,351	-
	-	1,200	7,140	2,463	1,050	9,455	3,045	3,316	14,145	16,617	13,357	13,357	-	85,144	38,340
Interest															
7438 Interest Expense	773	773	773	773	773	773	773	773	773	773	773	773	-	9,280	-
	773	773	773	773	773	773	773	773	773	773	773	773	-	9,280	-
Total Expenses	773	1,973	28,277	26,170	27,502	46,774	45,041	46,387	55,702	27,677	140,455	140,455	-	587,187	54,660
Monthly Surplus (Deficit)	(773)	(1,973)	(1,073)	(26,170)	352,498	(46,774)	(45,041)	17,292	(55,702)	9,610	176,817	214,104	-	592,813	(54,660)
Cash Flow Adjustments															
Monthly Surplus (Deficit)	(773)	(1,973)	(1,073)	(26,170)	352,498	(46,774)	(45,041)	17,292	(55,702)	9,610	176,817	214,104	_	592,813	
Cash flows from operating activities	, ,														
Depreciation/Amortization	_	-	_	-	-	_	_	-	_	-	-	-	_	_	
Public Funding Receivables	-	-	(27,204)	-	-		-	(63,678)	-	(37,287)	128,169	_	-	_	
Grants and Contributions Rec.	-	-	-	-	-	-	-	-	-	-	-	-	-	-	
Due To/From Related Parties	773	773	21,137	13,854	16,504	22,546	73,701	47,740	46,481	16,666	-	-	-	260,175	
Prepaid Expenses	-	-	-	-	-	(6,319)	(2,408)	(2,862)	2,794	2,476	-	-	-	(6,319)	
Other Assets	-	-	-	-	-	-	-	-	-	-	-	-	-	-	
Accounts Payable	-	-	-	-	-	-	-	-	-	-	-	-	-	-	
Accrued Expenses	-	-	6,840	10,816	9,949	9,590	(30,047)	(308)	-	1,357	-	-	-	8,198	
Deferred Revenues	-	-	380,000		(380,000)	-	-	-	-	-	-	-	-	-	
Cash flows from investing activities														-	
Purchases of Prop. And Equip.	-	-	-	(142,759)	-	-	-	-	-	-	-	-	-	(142,759)	
Total Change in Cash	-	(1,200)	379,700	(144,259)	(1,050)	(20,957)	(3,795)	(1,816)	(6,428)	(7,178)	304,985	214,104			
Cash, Beginning of Month	827,630	827,630	826,430	1,206,130	1,061,870	1,060,821	1,039,864	1,036,069	1,034,253	1,027,826	1,020,648	1,325,633			
Cash, End of Month	827,630	826,430	1,206,130	1,061,870	1,060,821	1,039,864	1,036,069	1,034,253	1,027,826	1,020,648	1,325,633	1,539,737			
15%	88,078	88,078	88,078	88,078	88,078	88,078	88,078	88,078	88,078	88,078	88,078	88,078			
			175%									141%			

CHARTER IMPACT

Favorable /

(Unfav.)

8,000

9,697 (20,737) (20,612)

243 (45) (23,351)

(46,804) (9,280) (9,280)

(532,527)

647,473

Allegiance STEAM Academy - Thrive

Statement of Financial Position

April 30, 2023

	-	Allegiance STEAM		Allegiance STEAM			
	Δ	Academy -		Academy -	(Combined	
		Chino	•	Fontana			
Assets							
Current Assets							
Unrestricted Cash	\$	974,620	\$	1,020,647	\$	1,995,267	
Restricted Cash		1,517,517		-		1,517,517	
Total Cash & Cash Equivalents		2,492,136		1,020,647		3,512,784	
Public Funding Receivables		2,330,204		128,169		2,458,373	
Due To/From Related Parties		1,190,578		(1,190,578)		-	
Prepaid Expenses		199,898		6,319		206,216	
Total Current Assets		6,212,817		(35,444)		6,177,373	
Long-Term Assets							
Property & Equipment, Net		590,647		142,759		733,406	
Total Long Term Assets		590,647		142,759		733,406	
Total Assets	ć	6 902 464	ć	107,316	ċ	6,910,779	
Total Assets	\$	6,803,464	\$	107,316	<u>\$</u>	0,910,779	
Liabilities							
Current Liabilities							
Accounts Payable	\$	660	\$	-	\$	660	
Accrued Liabilities		824,540		8,197		832,737	
Deferred Revenue		1,517,517		-		1,517,517	
Total Current Liabilities		2,342,716		8,197		2,350,913	
Total Liabilities		2,342,716		8,197		2,350,913	
Total Net Assets		4,460,747		99,118		4,559,866	
Total Liabilities and Net Assets	<u> </u>	6,803,464	\$	107,316	<u> </u>	6,910,779	
		- •	-		$\dot{-}$		

Allegiance STEAM Academy - Thrive

Statement of Cash Flows

For the period ended April 30, 2023

		llegiance STEAM cademy - Chino	Allegiance STEAM Academy - Fontana		onth Ended 04/30/23
Cash Flows from Operating Activities					
Change in Net Assets	\$	325,051	\$	9,609	\$ 334,660
Adjustments to reconcile change in net assets to net cash flows					
from operating activities:					
Depreciation		2,226		-	2,226
Public Funding Receivables		545,239		(37,287)	507,952
Due from Related Parties		(16,666)		16,666	-
Prepaid Expenses		(15,979)		2,476	(13,503)
Accounts Payable		660		-	660
Accrued Expenses		134,437		1,357	135,794
Deferred Revenue		(610,192)			(610,192)
Total Cash Flows from Operating Activities		364,776		(7,178)	357,598
Change in Cash & Cash Equivalents		364,776		(7,178)	357,598
Cash & Cash Equivalents, Beginning of Period	·	2,127,360		1,027,825	3,155,186
Cash and Cash Equivalents, End of Period	\$	2,492,136	\$	1,020,647	\$ 3,512,784

For the period ended April 30, 2023

	Current Period Actual	Current Period Budget	Current Period Variance	Current Year Actual	YTD Budget	YTD Budget Variance	Total Budget
Revenues							
State Aid - Revenue Limit							
LCFF State Aid	\$ 636,193	\$ 675,461	\$ (39,268)	\$ 4,955,399	\$ 4,848,623	\$ 106,776	\$ 6,875,006
Education Protection Account	48,484	45,600	2,884	132,845	136,800	(3,955)	182,400
State Aid - Prior Year	(3,526)	-	(3,526)	(8,216)	-	(8,216)	-
In Lieu of Property Taxes	193,636	167,969	25,667	1,764,420	1,670,482	93,938	2,174,390
Total State Aid - Revenue Limit	874,787	889,030	(14,243)	6,844,448	6,655,905	188,543	9,231,796
Federal Revenue							
Special Education - Entitlement	-	10,346	(10,346)	-	74,265	(74,265)	105,303
Federal Child Nutrition	28,808	8,691	20,117	229,469	56,722	172,747	91,487
Title I, Part A - Basic Low Income	-	-	-	59,339	80,119	(20,780)	80,119
Title II, Part A - Teacher Quality	-	-	-	8,219	16,761	(8,542)	16,761
Other Federal Revenue	(10,149)	-	(10,149)	128,424	199,672	(71,248)	269,562
Total Federal Revenue	18,659	19,037	(379)	425,451	427,539	(2,088)	563,232
Other State Revenue							
State Special Education	163,893	54,603	109,290	224,596	391,954	(167,358)	555,763
State Child Nutrition	1,747	823	924	14,036	5,369	8,667	8,660
Mandated Cost	-	-	-	15,472	15,472	0	15,472
State Lottery	80,190	48,086	32,105	142,035	96,172	45,863	207,936
Prior Year Revenue	-	-	-	35,216	-	35,216	-
Other State Revenue	170,350	-	170,350	717,966	180,896	537,070	241,194
Total Other State Revenue	416,180	103,511	312,669	1,149,320	689,862	459,459	1,029,024
Other Local Revenue							
Interest Revenue	773	-	773	7,734	-	7,734	-
Other Fees and Contracts	-	-	-	2,208	-	2,208	-
School Fundraising	4,500	-	4,500	100,081	-	100,081	-
Total Other Local Revenue	5,273	-	5,273	110,023	-	110,023	-
Total Revenues	1,314,899	1,011,579	303,320	8,529,242	7,773,306	755,936	10,824,053
Expenses							
Certificated Salaries							
Teachers' Salaries	313,070	330,347	17,277	3,019,723	2,973,122	(46,601)	3,633,816
Teachers' Substitute Hours	21,946	9,910	(12,036)	165,962	89,194	(76,768)	109,015
Teachers' Substitute Hours Teachers' Extra Duty/Stipends	8,750	9,346	596	134,924	84,116	(50,808)	102,808
Pupil Support Salaries	21,255	38,398	17,142	188,865	352,677	163,812	429,472
Administrators' Salaries	53,820	44,723	(9,097)	389,711	447,225	57,514	536,670
Other Certificated Salaries	4,727	13,100	8,373	54,215	121,800	67,585	148,000
Total Certificated Salaries	423,568	445,824	22,255	3,953,399	4,068,133	114,735	4,959,781
Classified Salaries	-=-,	,	,	5,555,555	,,,,,,,,,,,,,,,,,,,,,,,,,,,,,,,,,,,,,,,	,,	1,555,152
Instructional Salaries	100,566	89,603	(10,962)	778,292	716,828	(61,464)	896,035
Support Salaries	32,118	27,440	(4,678)	314,952	264,828	(50,124)	319,709
Supervisors' and Administrators' Salaries	6,188	6,933	745	63,830	69,333	5,503	83,200
Clerical and Office Staff Salaries	27,232	18,833	(8,399)	266,567	188,333	(78,234)	226,000
Other Classified Salaries	-	-	-	644	-	(644)	-
Total Classified Salaries	166,104	142,811	(23,294)	1,424,285	1,239,323	(184,962)	1,524,944
Benefits							
State Teachers' Retirement System, certificated positions	70,429	85,152	14,723	720,457	777,014	56,556	947,318
Public Employees' Retirement System, classified positions	41,047	36,231	(4,816)	339,200	314,416	(24,784)	386,878
OASDI/Medicare/Alternative, certificated positions	10,529	8,854	(1,675)	90,404	76,838	(13,566)	94,547
Medicare/Alternative, certificated positions	8,350	8,535	185	76,644	76,958	314	94,029
Health and Welfare Benefits, certificated positions	24,776	47,500	22,724	282,285	475,000	192,715	570,000
State Unemployment Insurance, certificated positions	2,549	2,749	200	38,023	49,477	11,454	54,975
Workers' Compensation Insurance, certificated positions	3,245	8,241	4,996	55,175	74,304	19,129	90,786
Total Benefits	160,925	197,262	36,337	1,602,190	1,844,008	241,818	2,238,532

	Current Period Actual	Current Period Budget	Current Period Variance	Current Year Actual	YTD Budget	YTD Budget Variance	Total Budget
Books & Supplies							
Textbooks and Core Materials	222	-	(222)	252,659	176,400	(76,259)	176,400
Books and Reference Materials	7,435	-	(7,435)	18,463	20,700	2,237	20,700
School Supplies	3,563	6,233	2,670	33,858	62,333	28,475	74,800
Software	2,884	6,242	3,358	94,891	62,417	(32,475)	74,900
Office Expense	8,202	9,000	798	82,433	90,000	7,567	108,000
Business Meals	619	525	(94)	6,629	5,250	(1,379)	6,300
Noncapitalized Equipment	5,733	-	(5,733)	117,241	152,100	34,859	152,100
Food Services	30,555	9,104	(21,450)	243,505	81,939	(161,567)	100,147
Total Books & Supplies	59,213	31,104	(28,109)	849,679	651,139	(198,541)	713,347
Subagreement Services							
Nursing	-	2,392	2,392	315	23,917	23,602	28,700
Special Education	41,837	4,727	(37,110)	221,396	42,545	(178,851)	52,000
Substitute Teacher	28,563	3,818	(24,745)	172,893	34,364	(138,529)	42,000
Security	-	18	18	-	164	164	200
Total Subagreement Services	70,400	10,955	(59,444)	394,604	100,989	(293,615)	122,900
Operations & Housekeeping							
Auto and Travel	829	127	(701)	3,682	1,145	(2,537)	1,400
Dues & Memberships	275	1,250	975	17,422	12,500	(4,922)	15,000
Insurance	9,735	9,667	(68)	97,350	96,667	(683)	116,000
Utilities	8,565	11,425	2,860	85,651	114,250	28,599	137,100
Janitorial Services	501	844	343	5,006	8,439	3,433	10,127
ASB Fundraising Expense	-	-	-	15,486	-	(15,486)	-
Communications	543	767	223	6,896	7,667	770	9,200
Postage and Shipping	118	350	232	1,792	2,800	1,008	3,500
Total Operations & Housekeeping	20,566	24,430	3,864	233,286	243,468	10,182	292,327
Facilities, Repairs & Other Leases							
Equipment Leases	2,185	1,508	(676)	46,103	15,083	(31,019)	18,100
Repairs and Maintenance	, -	475	475	-	4,750	4,750	5,700
Total Facilities, Repairs & Other Leases	2,185	1,983	(201)	46,103	19,833	(26,269)	23,800
Professional/Consulting Services							
ІТ	6,825	6,825	-	68,795	68,250	(545)	81,900
Audit & Taxes	7,350	-	(7,350)	19,786	11,500	(8,286)	11,500
Legal	1,304	1,792	488	23,593	17,917	(5,676)	21,500
Professional Development	40	7,570	7,530	37,078	60,560	23,482	75,700
General Consulting	9,274	2,600	(6,674)	61,736	20,800	(40,936)	26,000
Special Activities/Field Trips	6,042	-	(6,042)	100,500	11,200	(89,300)	11,200
Bank Charges	-	30	30	-	240	240	300
Printing	13	460	447	578	3,680	3,103	4,600
Other Taxes and Fees	660	230	(430)	4,513	1,840	(2,673)	2,300
Payroll Service Fee	-	892	892	5,723	8,917	3,194	10,700
Management Fee	26,314	17,705	(8,609)	235,569	177,051	(58,518)	212,461
District Oversight Fee	26,228	26,671	443	205,949	199,677	(6,272)	276,954
Public Relations/Recruitment	,	690	690	9,982	5,520	(4,462)	6,900
Total Professional/Consulting Services	84,049	65,464	(18,585)	773,800	587,151	(186,648)	742,015
Depreciation	ŕ	,	, , ,	,	ŕ	, , ,	,
Depreciation Expense	2,226	42	(2,184)	14,085	417	(13,668)	500
Total Depreciation	2,226	42	(2,184)	14,085	417	(13,668)	500
Interest	2,220	42	(2,104)	1-1,003	427	(15,000)	300
Interest Expense	612		(612)	1,143		(1 1/12)	
Total Interest	612	-	(612)	1,143	-	(1,143)	-
Total Interest Total Expenses	989,848	919,875	(69,973)	9,292,572	8,754,461	(538,112)	10,618,146
.o.u. Expenses	303,040	313,673	(03,313)	3,232,312	0,734,401	(530,112)	10,010,140
Change in Net Assets	325,051	91,704	233,347	(763,330)	(981,155)	217,824	205,907
Net Assets, Beginning of Period	4,135,696			5,224,078			
Net Assets, End of Period	\$ 4,460,747			\$ 4,460,747			

Allegiance STEAM Academy - Fontana

Budget vs Actual

For the period ended April 30, 2023

	Current Period Actual	Current Period Budget	Current Period Variance	Current Year Actual	YTD Budget	YTD Budget Variance	Total Budget
Revenues							
Federal Revenue							
Title V, Part B - PCSGP	\$ 37,287	\$ -	\$ 37,287	\$ 128,169	\$ -	\$ 128,169	\$ -
Total Federal Revenue	37,287	-	37,287	128,169	-	128,169	-
Other Local Revenue							
Contributions, Restricted		-	-	380,000	-	380,000	-
Total Other Local Revenue	-	-	-	380,000	-	380,000	-
Total Revenues	37,287	-	37,287	508,169	-	508,169	-
Expenses							
Certificated Salaries							
Administrators' Salaries	3,307	_	(3,307)	131,544	-	(131,544)	_
Total Certificated Salaries	3,307	-	(3,307)	131,544	-	(131,544)	-
Classified Salaries				·		, ,	
Instructional Salaries	(572)	-	572	1,091	-	(1,091)	-
Supervisors' and Administrators' Salaries	1,092	-	(1,092)	10,764	-	(10,764)	-
Clerical and Office Staff Salaries	5,417	-	(5,417)	24,915	-	(24,915)	-
Total Classified Salaries	5,937	-	(5,937)	36,770	-	(36,770)	-
Benefits							
State Teachers' Retirement System, certificated positions	(991)	-	991	23,502	-	(23,502)	-
Public Employees' Retirement System, classified positions	1,229	-	(1,229)	9,052	-	(9,052)	-
OASDI/Medicare/Alternative, certificated positions	239	-	(239)	1,899	-	(1,899)	-
Medicare/Alternative, certificated positions	144	-	(144)	2,216	-	(2,216)	-
Health and Welfare Benefits, certificated positions	672	-	(672)	3,487	-	(3,487)	-
State Unemployment Insurance, certificated positions	(251)	-	251	421	-	(421)	-
Total Benefits	1,043	-	(1,043)	40,577	-	(40,577)	-
Books & Supplies							
Software	-	-	-	15,807	-	(15,807)	-
Office Expense	-	6,120	6,120	5,137	6,120	983	16,320
Business Meals	-	-	-	370	-	(370)	-
Noncapitalized Equipment	-	-	-	9,211	-	(9,211)	-
Total Books & Supplies	-	6,120	6,120	30,525	6,120	(24,405)	16,320
Operations & Housekeeping							
Auto and Travel	-	-	-	33	-	(33)	-
Postage and Shipping		-		665	-	(665)	-
Total Operations & Housekeeping	-	-	-	697	-	(697)	-
Professional/Consulting Services							
Audit & Taxes	-		-	-	8,000	8,000	8,000
Legal	6,083	2,500	(3,583)	11,732	25,000	13,269	30,000
Professional Development	-	-	-	2,691	-	(2,691)	-
General Consulting	3,649	-	(3,649)	20,612	-	(20,612)	
Bank Charges	-	34	34	-	272	272	340
Other Taxes and Fees	45	-	(45)	45	-	(45)	-
Public Relations/Recruitment	6,840	2.524	(6,840)	23,351		(23,351)	-
Total Professional/Consulting Services	16,617	2,534	(14,083)	58,430	33,272	(25,158)	38,340
Interest							
Interest Expense	773	-	(773)	7,734	-	(7,734)	-
Total Interest	773	9.654	(773)	7,734	-	(7,734)	-
Total Expenses	27,678	8,654	(19,024)	306,277	39,392	(266,885)	54,660
Change in Net Assets	9,609	(8,654)	18,263	201,892	(39,392)	241,284	(54,660)
Net Assets, Beginning of Period	89,509			(102,773)			
Net Assets, End of Period	\$ 99,118			\$ 99,118			

Allegiance STEAM Academy - Chino

Accounts Payable Aging

April 30, 2023

Vendor Name	Invoice/Credit Number	Invoice Date	Date Due	Current	1 - 30 Days Past Due	31 - 60 Days Past Due	61 - 90 Days Past Due	Over 90 Days Past Due	Total	
Sterling Administration	683591	3/1/2023	3/31/2023	\$ -	\$ 660.00	\$ -	\$ -	\$ -	\$ 6	660
			Total Outstanding Invoices	\$ -	\$ 660	\$ -	\$ -	\$ -	\$ 66	60

Allegiance STEAM Academy - Fontana

Accounts Payable Aging

April 30, 2023

Vendor Name	Invoice/Credit Number	Invoice Date	Date Due	Current	1 - 30 Days Past Due	31 - 60 Days Past Due	61 - 90 Days Past Due	Over 90 Days Past Due	Total
				\$ -	\$ -	\$ -	<u>\$</u> _	\$ -	\$ -
		Total Outstar	nding Invoices	\$ -	\$ -	\$ -	\$ -	\$ -	\$ -

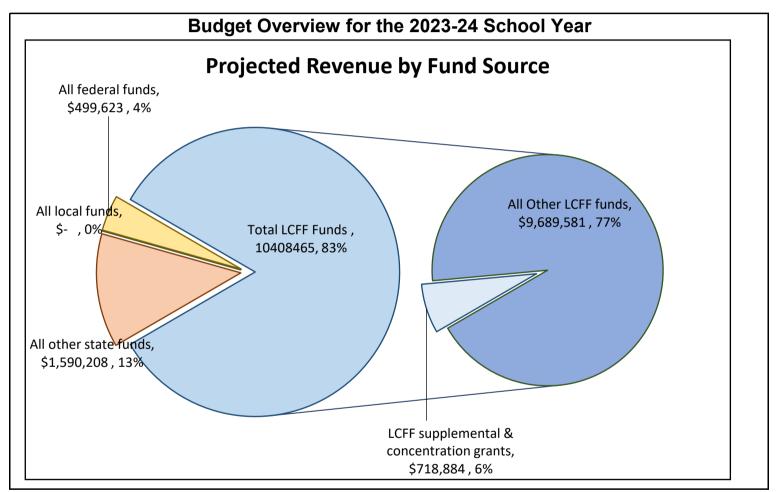
Local Educational Agency (LEA) Name: Allegiance STEAM Academy Chino

CDS Code: 36-67678-0137547

School Year: 2023-24

LEA contact information: Sebastian Cognetta, Chief Executive Officer Email: sebastian.cognetta@asathrive

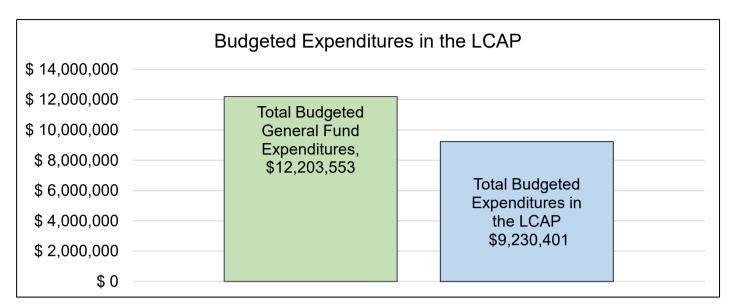
School districts receive funding from different sources: state funds under the Local Control Funding Formula (LCFF), other state funds, local funds, and federal funds. LCFF funds include a base level of funding for all LEAs and extra funding - called "supplemental and concentration" grants - to LEAs based on the enrollment of high needs students (foster youth, English learners, and low-income students).



This chart shows the total general purpose revenue Allegiance STEAM Academy Chino expects to receive in the coming year from all sources.

The text description for the above chart is as follows: The total revenue projected for Allegiance STEAM Academy Chino is \$12,498,296.00, of which \$10,408,465.00 is Local Control Funding Formula (LCFF), \$1,590,208.00 is other state funds, \$0.00 is local funds, and \$499,623.00 is federal funds. Of the \$10,408,465.00 in LCFF Funds, \$718,884.00 is generated based on the enrollment of high needs students (foster youth, English learner, and low-income students).

The LCFF gives school districts more flexibility in deciding how to use state funds. In exchange, school districts must work with parents, educators, students, and the community to develop a Local Control and Accountability Plan (LCAP) that shows how they will use these funds to serve students.



This chart provides a quick summary of how much Allegiance STEAM Academy Chino plans to spend for 2023-24. It shows how much of the total is tied to planned actions and services in the LCAP.

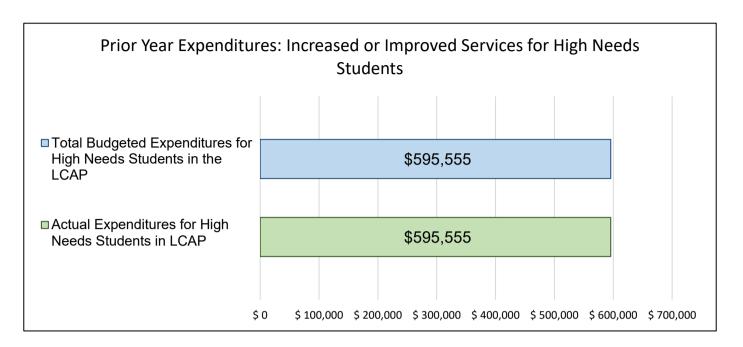
The text description of the above chart is as follows: Allegiance STEAM Academy Chino plans to spend \$12,203,553.00 for the 2023-24 school year. Of that amount, \$9,230,401.00 is tied to actions/services in the LCAP and \$2,973,152.00 is not included in the LCAP. The budgeted expenditures that are not included in the LCAP will be used for the following:

Budgeted General Fund Expenditures not included in the 2023-24 Local Control and Accountability Plan include facility rent, operating costs, and administrative expenses.

Increased or Improved Services for High Needs Students in the LCAP for the 2023-24 School Year

In 2023-24, Allegiance STEAM Academy Chino is projecting it will receive \$718,884.00 based on the enrollment of foster youth, English learner, and low-income students. Allegiance STEAM Academy Chino must describe how it intends to increase or improve services for high needs students in the LCAP. Allegiance STEAM Academy Chino plans to spend \$718,884.00 towards meeting this requirement, as described in the LCAP.

Update on Increased or Improved Services for High Needs Students in 2022-23



This chart compares what Allegiance STEAM Academy Chino budgeted last year in the LCAP for actions and services that contribute to increasing or improving services for high needs students with what Allegiance STEAM Academy Chino estimates it has spent on actions and services that contribute to increasing or improving services for high needs students in the current year.

The text description of the above chart is as follows: In 2022-23, Allegiance STEAM Academy Chino's LCAP budgeted \$595,555.00 for planned actions to increase or improve services for high needs students. Allegiance STEAM Academy Chino actually spent \$595,555.00 for actions to increase or improve services for high needs students in 2022-23.

Allegiance STEAM Academy - Thrive

Budget Narrative 2023/24

Presented by:



Allegiance STEAM Academy - Thrive

Budget Narrative 2023/24

Enrollment and Demographics

Allegiance STEAM Academy – Thrive's (the School) budget is based on 960 enrolled students during 2023/24 and subsequent years. For each year of operations, the attendance rate is expected to be 95%. The 95% attendance rate will yield an average daily attendance (ADA) of 855 during 2023/24 and each year thereafter. These amounts are the driving factor for the majority of revenue sources as well as the basis for spending assumptions noted in the narrative below.

The demographics of the school are anticipated to remain similar to the preceding year, with a forecast 37.43% unduplicated rate, maintaining a rolling three-year average at 38.60%. The School's LCFF calculation used this rate for calculating the supplemental grant funds.

Enrollment and ADA

	2023-24	2024-25	2025-26
Projected Enrollment & ADA by Grade			
TK-3	450	450	450
4-6	330	330	330
7-8	180	180	180
9-12	-	-	-
Total Projected Enrollment	960	960	960
Average Daily Attendance (ADA)			
ADA %	95%	95%	95%
Total	912	912	912

Revenue

Local Control Funding Formula:

As referenced above, the ADA and unduplicated count are the driving factors in the School's forecast LCFF calculation. To calculate this estimated amount, an updated FCMAT calculator (version 23.2.c) was used. The following are the assumptions that were used in the School's calculation:

	2023-24	2024-25	2025-26
Components of LCFF Funding			
LCFF COLA	8.13%	3.54%	3.31%
Revenues per ADA	\$ 11,413	\$ 11,842	\$ 12,235
Annual LCFF Funding	\$10,408,465	\$10,800,044	\$11,158,063
State Aid - Revenue Limit			
LCFF State Aid	\$7,822,790	\$8,214,369	\$8,572,388
Education Protection Account	182,400	182,400	182,400
In Lieu of Property Taxes	2,403,275	2,403,275	2,403,275

The portion from in lieu of property taxes is \$2,635.17 per ADA (based on CVUSD's 2022-23 P-1 apportionment) in each year of the projection. The Economic Protection Account (EPA) funds are budgeted based on the LCFF calculator. Changes in the rates of in lieu funding or EPA will be offset by changes to state aid.

Federal Revenue:

Special Education (IDEA) – The School receives Special Education (IDEA) funds through Desert Mountain SELPA. The funding is based on the SELPA's April 2023 projection.

Federal Child Nutrition – Funding is budgeted based on assumed rate of participation.

The School has requested federal funds through the Consolidated Application and Reporting System (CARS), including Title I, Title II, and Title IV. During 2023/2024 only, the School has budgeted \$114,631 ESSER III (3213) funds awarded by the American Rescue Plan (ARP) Act.

Federal funds have not been inflated in future years (a COLA increase of 0%) to be conservative.

Other State Revenue:

Special Education (AB602) – As referenced above, The School has based its State Special Education funding on participation in the Desert Mountain SELPA. The funding is based on the SELPA's April 2023 projection.

Child Nutrition – Funding is budgeted based on assumed rate of participation.

Mandate Cost Reimbursement – Since the School will serve up to grade 8, \$19.38 per prior year ADA has been included in the forecast for Mandate funds.

Lottery – Lottery funding is based upon a projection of \$237 per ADA. Lottery funds are mainly allocated for general purpose use (\$170) with approximately 20% of the funds restricted for instructional materials (\$65).

During 2023/2024 only, the School has budgeted \$362,254 awarded by the Extended Learning Opportunity Program, \$69,016 awarded by the Universal Prekindergarten Planning and Implementation Grant, and \$110,000 awarded by the Educator Effectiveness Block Grant, \$98,491 awarded for Arts Music Instructional Material Block Grant and \$110,000 awarded for Learning Recovery Block Grants.

Other State funds have not been inflated in future years (a COLA increase of 0%) to be conservative. Growth in future year forecast other state funding is determined by the rate of ADA growth.

Expenses

Personnel Expenses:

The School's personnel costs represent the bulk of its annual expenditures. Multi-year salaries are forecast including COLA and minimum wage increases.

Benefits offered to staff include STRS for certificated staff, PERS for classified staff and health and welfare for full-time employees. The employer STRS contributions rates are consistent with current estimates beginning with 19.10% in 2023-2024, and future years. PERS contribution rates are 27.00% in 2023-24, 28.10% in 2024-25 and 28.80% in 2025-26. The health and welfare benefits are based on an annual employer cost of \$7,500 per participating full-time employee per year and increases each year of the projection with inflation.

	2023-24	2024-25	2025-26
Staffing (FTE)			
Certificated Teacher	52	52	52
Certificated Pupil Support	8	8	8
Certificated Administrators	5	5	5
Classified Instructional Aides	46	46	46
Classified Support	12	12	12
Classified Administrators	1	1	1
Clerical and Other	8	8	8
Total Instructional Staff	132	132	132

Books and Supplies:

Books and supplies include approved curriculum and materials.

Noncapitalized equipment includes student and teacher computers and technology.

Books and supplies costs have been inflated in future years by a COLA increase of 2% annually. Growth in future year consumables is increased by the rate of enrollment growth.

<u>Subagreement Services</u>:

Special Education – The School will contract for professional services, including nursing, occupational therapy, and adaptive PE. The budgeted amounts are based on current requests for services extended across the entire year.

Professional/Consulting Services:

This section of the forecast covers costs for outsourced professional services.

Professional costs include services such as auditing, legal, professional development, and consulting.

Management fee budgets the business/accounting services include budgeting, accounts payable, accounting, financial reporting, and other compliance reporting provided by Charter Impact.

District oversight fee budgets the CVUSD oversight fee (3%).

SPED encroachment budgets the Desert Mountain SELPA's fees based on the SELPA's April 2023 projection.

Facilities:

The School has entered a facility use agreement with CVUSD. No rent expense has been budgeted for the facility.

The school has budgeted equipment leases for copiers and repairs and maintenance costs for the district facility.

Operations and Housekeeping:

The School has budgeted for housekeeping costs such as utilities, janitorial, insurance, dues and memberships, and telecommunications. Costs have been inflated in future years by a COLA increase of 2% annually. Growth in future years is increased by the rate of ADA growth.

Fund Balance

The 2023/24 budget anticipates an annual surplus of \$266,530 and a cumulative ending fund balance of \$6,271,585, 51.1% of annual expenses.

The cumulative fund balance is budgeted to grow to 52.4% (2024/25) and 55.2% (2025/26).

Cash Flow

The submitted budget provides the 2023/24 and 2024/25 monthly cash flow.

The School is forecast to end the year with \$4.11million, 34% of annual expenses.

Multi-Year Forecast

Revised 5/30/23

	2022-23	2023-24	2024-25	2025-26
	Prior Year	Budget	Forecast	Forecast
ssumptions LCFF COLA	n/a	8.13%	3.54%	3.31
Non-LCFF Revenue COLA	n/a	8.13% n/a	0.00%	0.00
Expense COLA	n/a	2.00%	2.00%	2.00
Enrollment		960.00	960.00	960.0
Average Daily Attendance	890.01	912.00	912.00	912.0
evenues				
State Aid - Revenue Limit				
8011 LCFF State Aid	\$ 6,863,977	\$ 7,822,790	\$ 8,214,369	\$ 8,572,38
8012 Education Protection Account	178,002	182,400	182,400	182,40
8019 State Aid - Prior Year	77,200	-	-	
8096 In Lieu of Property Taxes	2,345,328	2,403,275	2,403,275	2,403,27
	9,464,507	10,408,465	10,800,044	11,158,06
Federal Revenue				
8181 Special Education - Entitlement	119,313	136,371	136,371	136,37
8220 Federal Child Nutrition	223,117	141,878	141,878	141,87
8290 Title I, Part A - Basic Low Income	80,312	80,312	80,312	80,31
8291 Title II, Part A - Teacher Quality	16,430	16,430	16,430	16,43
8296 Other Federal Revenue	169,653	124,631	10,000	10,00
	608,826	499,623	384,991	384,99
Other State Revenue				
8311 State Special Education	557,388	642,111	642,111	642,11
8520 Child Nutrition	15,488	13,429	13,429	13,42
8550 Mandated Cost 8560 State Lottery	15,472	17,248	17,122	17,67
8598 Prior Year Revenue	210,932	216,144	216,144	216,14
8599 Other State Revenue	35,216 921,731	749,766	164,200	151,82
6333 Other State Revenue	1,756,228	1,638,699	1,053,006	1,041,18
Other Local Revenue	1,730,220	1,030,033	1,033,000	1,041,10
8660 Interest Revenue	6,187	_	-	
8689 Other Fees and Contracts	1,169	_	-	
8699 School Fundraising	95,581	_	-	
	102,937	-		
otal Revenue	\$ 11,932,497	\$ 12,546,787	\$ 12,238,042	\$ 12,584,23
xpenses Certificated Salaries				
1100 Teachers' Salaries	3,745,677	3,963,516	3,963,516	3,963,51
1170 Teachers' Substitute Hours	162,043	102,200	102,200	102,20
1175 Teachers' Extra Duty/Stipends	167,418	93,000	102,200	102,20
1200 Pupil Support Salaries	239,882	496,110	496,110	496,11
1300 Administrators' Salaries	472,860	662,906	662,906	662,90
1900 Other Certificated Salaries	37,606	-	-	,
	4,825,487	5,317,732	5,224,732	5,224,73
Classified Salaries				
2100 Instructional Salaries	1,011,385	1,022,849	1,022,849	1,022,84
2200 Support Salaries	393,496	492,368	492,368	492,36
2300 Classified Administrators' Salaries	76,206	75,000	75,000	75,00
2400 Clerical and Office Staff Salaries	332,068	408,150	408,150	408,15
2900 Other Classified Salaries	644	43,800	43,800	43,80
	1,813,799	2,042,168	2,042,168	2,042,16
Benefits				
3101 STRS	893,272	1,015,687	997,924	997,92
3202 PERS	451,668	551,385	573,849	588,14
3301 OASDI	116,527	126,614	126,614	126,61
3311 Medicare	95,248	106,719	105,370	105,37
3401 Health and Welfare	415,817	645,000	645,000	645,00
3501 State Unemployment	46,941	67,981	67,491	67,49
	02 OE 4	103,039	101,737	101,73
3601 Workers' Compensation	2,102,426	2,616,425	2,617,985	2,632,28

Multi-Year Forecast

Revised 5/30/23

	2022-23 Prior Year	2023-24 Budget	2024-25 Forecast	2025-26 Forecast
Books and Supplies	Filor real	Duuget	Torecase	Torecast
4100 Textbooks and Core Curricula	270,755	151,475	154,505	157,595
4200 Books and Other Materials	60,882	62,400	63,648	64,921
4302 School Supplies	74,400	76,200	77,724	79,278
4305 Software	85,132	87,200	88,944	90,723
4310 Office Expense	95,208	97,600	99,552	101,543
4311 Business Meals	5,586	5,700	5,814	5,930
4400 Noncapitalized Equipment	107,995	60,700	61,914	63,152
4700 Food Services	272,355	155,308	158,414	161,582
	972,312	696,583	710,514	724,725
Subagreement Services	372,312	030,303	,10,31.	72 1,723
5101 Nursing	315	300	306	312
5102 Special Education	191,731	196,500	200,430	204,439
5103 Substitute Teacher	137,140	140,500	143,310	146,176
5105 Security	114	100	102	104
3103 Security	329,301	337,400	344,148	351,031
Operations and Housekeeping	323,301	337,400	344,140	331,031
	1.607	1 600	1.622	1.665
5201 Auto and Travel	1,607	1,600	1,632	1,665
5300 Dues & Memberships	21,868	22,400	22,848	23,305
5400 Insurance	116,820	119,700	122,094	124,536
5501 Utilities	102,782	105,300	107,406	109,554
5502 Janitorial Services	6,011	6,200	6,324	6,450
5531 ASB Fundraising Expense	673	700	714	728
5900 Communications	8,493	8,700	8,874	9,051
5901 Postage and Shipping	2,896	3,000	3,060	3,121
	261,150	267,600	272,952	278,411
Facilities, Repairs and Other Leases				
5603 Equipment Leases	45,514	46,600	47,532	48,483
5610 Repairs and Maintenance	3,257	3,300	3,366	3,433
	48,771	49,900	50,898	51,916
Professional/Consulting Services				
5801 IT	82,179	84,200	85,884	87,602
5802 Audit & Taxes	6,136	6,300	6,426	6,555
5803 Legal	25,766	26,400	26,928	27,467
5804 Professional Development	40,904	110,006	16,663	16,996
5805 General Consulting	37,591	38,500	39,270	40,055
5806 Special Activities/Field Trips	94,083	96,400	98,328	100,295
5807 Bank Charges	171	200	204	208
5808 Printing	3,043	3,100	3,162	3,225
5809 Other taxes and fees	4,508	4,600	4,692	4,786
5810 Payroll Service Fee	10,059	10,300	10,506	10,716
5811 Management Fee	271,893	241,889	246,727	251,661
5812 District Oversight Fee	257,249	312,254	324,001	334,742
5815 Public Relations/Recruitment	7,327	7,500	7,650	7,803
3013 Tublic Relations/Red diement	840,910	941,649	870,441	892,110
Depreciation	040,510	341,043	070,441	032,110
6900 Depreciation Expense	10 500	10,800	11 016	11 226
5560 Depreciation Expense	10,583	10,800	11,016	11,236 11,236
Interest	10,363	10,800	11,016	11,230
Interest	F22			
7438 Interest Expense	532	-		
	532	-		
al Expenses	\$ 11,205,271	\$ 12,280,256	\$ 12,144,854	\$ 12,208,609
rplus (Deficit)	\$ 727,225	\$ 266,530	\$ 93,188	\$ 375,626
		A 66	4 05-1	A 0
Fund Balance, Beginning of Year	\$ 5,277,829	\$ 6,005,054	\$ 6,271,585	\$ 6,364,772
Fund Balance, End of Year	\$ 6,005,054	\$ 6,271,585	\$ 6,364,772	\$ 6,740,398
	53.6%	51.1%	52.4%	55.2%

Multi-Year Forecast

Revised 5/30/23

eviseu 3/30/23				
	2022-23	2023-24	2024-25	2025-26
	Prior Year	Budget	Forecast	Forecast
Cash Flow Adjustments				
Surplus (Deficit)	727,225	266,530	93,188	375,626
Cash Flows From Operating Activities	, -			,-
Depreciation/Amortization	10,583	10,800	11,016	11,236
Public Funding Receivables	466,303	5,566	(30,989)	(31,536)
Grants and Contributions Rec.	-	-	-	-
Due To/From Related Parties	(197,028)	_	-	-
Prepaid Expenses	(27,408)	_	_	-
Other Assets	-	_	-	-
Accounts Payable	(134,500)	28,323	271	967
Accrued Expenses	170,113	_	-	-
Other Liabilities	(101,439)	-	-	-
Cash Flows From Investing Activities				
Purchases of Prop. And Equip.	(596,401)	_	-	-
Notes Receivable	-	-	-	-
Cash Flows From Financing Activities				
Proceeds from Factoring	-	-	-	-
Payments on Factoring	-	-	-	-
Proceeds(Payments) on Debt		-		
Total Change in Cash	317,448	311,219	73,486	356,293
Cash, Beginning of Year	3,487,985	3,805,433	4,116,652	4,190,138
Cash, End of Year	\$ 3,805,433	\$ 4,116,652	\$ 4,190,138	\$ 4,546,430

Monthly Cash Flow/Budget FY23-24

Revised 5/30/23

Actuals Through:

necauls im ough.																
ADA	= 912.00	Jul-23	Aug-23	Sep-23	Oct-23	Nov-23	Dec-23	Jan-24	Feb-24	Mar-24	Apr-24	May-24	Jun-24	Year-End Accruals	Annual Budget	Original Favorable / Budget Total (Unfav.)
Revenues	ı													Accidais	Duuget	ADA = 912.00
State Aid - Rev	enue Limit															ADA = 912.00
8011	LCFF State Aid	-	381,716	381,716	687,089	687,089	687,089	687,089	687,089	724,814	724,814	724,814	724,814	724,660	7,822,790	7,822,790 -
8012	Education Protection Account			45,600			45,600			45,600				45,600	182,400	182,400 -
8096	In Lieu of Property Taxes		140,720	281,439	187,626	187,626	187,626	187,626	187,626	347,662	173,831	173,831	173,831	173,831	2,403,275	2,403,275 -
		-	522,436	708,755	874,715	874,715	920,315	874,715	874,715	1,118,075	898,645	898,645	898,645	944,091	10,408,465	10,408,465 -
Federal Revenu	ue -															
8181	Special Education - Entitlement		6,654	6,654	11,977	11,977	11,977	11,977	11,977	12,635	12,635	12,635	12,635	12,635	136,371	136,371 -
8220	Federal Child Nutrition	_			7,094	13,478	13,478	13,478	13,478	13,478	13,478	13,478	13,478	26,957	141,878	141,878 -
8290	Title I, Part A - Basic Low Income	_	_	20,078	-	-	60,234		-		-	-	-	-	80,312	80,312 -
8291	Title II, Part A - Teacher Quality	_	_	4,108	_	_	12,323	_	_	_	_	_	_	_	16,430	16,430 -
8296	Other Federal Revenue			28,658		10,000	28,658	-		28,658			28,658	_	124,631	124,631 -
	-	-	6,654	59,497	19,071	35,456	126,670	25,456	25,456	54,771	26,114	26,114	54,771	39,592	499,623	499,623 -
Other State Re	venue		· · · · · · · · · · · · · · · · · · ·		· · · · · · · · · · · · · · · · · · ·		· · · · · · · · · · · · · · · · · · ·	•		· · · · · · · · · · · · · · · · · · ·		· · · · · · · · · · · · · · · · · · ·	· · · · · · · · · · · · · · · · · · ·			
8311	State Special Education		31,331	31,331	56,397	56,397	56,397	56,397	56,397	59,493	59,493	59,493	59,493	59,493	642,111	642,111 -
8520	Child Nutrition	-			671	1,276	1,276	1,276	1,276	1,276	1,276	1,276	1,276	2,552	13,429	13,429 -
8550	Mandated Cost		-	-	-	_	17,248	-	_	-	_	_	-	_	17,248	17,248 -
8560	State Lottery	-	-	-				52,733	-		52,733	-	-	110,678	216,144	216,144 -
8599	Other State Revenue	-	-	187,442			187,442	-	-	187,442	-	-	187,442	-	749,766	749,766 -
		-	31,331	218,773	57,068	57,672	262,362	110,405	57,672	248,210	113,502	60,769	248,210	172,722	1,638,699	1,638,699 -
Total Revenue			560,421	987,026	950,854	967,843	1,309,347	1,010,576	957,843	1,421,057	1,038,260	985,527	1,201,626	1,156,405	12,546,787	12,546,787 -
Total Revenue	•		300,421	367,020	930,634	307,043	1,303,347	1,010,576	337,043	1,421,037	1,030,200	303,327	1,201,626	1,130,403	12,340,767	12,340,767
Expenses																
Certificated Sa																
1100	Teachers' Salaries	360,320	360,320	360,320	360,320	360,320	360,320	360,320	360,320	360,320	360,320	360,320	-	-	3,963,516	3,963,516 -
1170	Teachers' Substitute Hours	9,291	9,291	9,291	9,291	9,291	9,291	9,291	9,291	9,291	9,291	9,291	-	-	102,200	102,200 -
1175	Teachers' Extra Duty/Stipends	8,455	8,455	8,455	8,455	8,455	8,455	8,455	8,455	8,455	8,455	8,455	-	-	93,000	93,000 -
1200	Pupil Support Salaries	43,525	43,525	43,525	43,525	43,525	43,525	43,525	43,525	43,525	43,525	43,525	17,330	-	496,110	496,110 -
1300	Administrators' Salaries	55,242	55,242	55,242	55,242	55,242	55,242	55,242	55,242	55,242	55,242	55,242	55,242	-	662,906	662,906 -
	<u>-</u>	476,833	476,833	476,833	476,833	476,833	476,833	476,833	476,833	476,833	476,833	476,833	72,572	-	5,317,732	5,317,732 -
Classified Salar																
2100	Instructional Salaries	-	102,285	102,285	102,285	102,285	102,285	102,285	102,285	102,285	102,285	102,285	-	-	1,022,849	1,022,849 -
2200	Support Salaries	36,242	43,691	43,691	43,691	43,691	43,691	43,691	43,691	43,691	43,691	43,691	19,211	-	492,368	492,368 -
2300	Classified Administrators' Salaries	6,250	6,250	6,250	6,250	6,250	6,250	6,250	6,250	6,250	6,250	6,250	6,250	-	75,000	75,000 -
2400	Clerical and Office Staff Salaries	34,426	34,426	34,426	34,426	34,426	34,426	34,426	34,426	34,426	34,426	34,426	29,463	-	408,150	408,150 -
2900	Other Classified Salaries	243	4,331	4,331	4,331	4,331	4,331	4,331	4,331	4,331	4,331	4,331	243	-	43,800	43,800 -
- n	-	77,161	190,984	190,984	190,984	190,984	190,984	190,984	190,984	190,984	190,984	190,984	55,167	-	2,042,168	2,042,168 -
Benefits	CTD C	04.075	04.075	04.075	04.075	04.075	04.075	04.075	04.075	04.075	04.075	04.075				
3101	STRS	91,075	91,075	91,075	91,075	91,075	91,075	91,075	91,075	91,075	91,075	91,075	13,861	-	1,015,687	1,015,687 -
3202	PERS	20,834	51,566	51,566	51,566	51,566	51,566	51,566	51,566	51,566	51,566	51,566	14,895	-	551,385	551,385 -
3301	OASDI	4,784	11,841	11,841	11,841	11,841	11,841	11,841	11,841	11,841	11,841	11,841	3,420	-	126,614	126,614 -
3311	Medicare	8,033	9,683	9,683	9,683	9,683	9,683	9,683	9,683	9,683	9,683	9,683	1,852	-	106,719	106,719 -
3401	Health and Welfare	53,750	53,750	53,750	53,750	53,750	53,750	53,750	53,750	53,750	53,750	53,750	53,750	-	645,000	645,000 -
3501	State Unemployment	3,399	3,399	3,399	3,399	3,399	3,399	16,995	13,596	6,798	3,399	3,399	3,399	-	67,981	67,981 -
3601	Workers' Compensation	7,756	9,349	9,349	9,349	9,349	9,349	9,349	9,349	9,349	9,349	9,349	1,788	-	103,039	103,039 -
Baalsa and Con	ulia.	189,631	230,664	230,664	230,664	230,664	230,664	244,260	240,861	234,063	230,664	230,664	92,966	-	2,616,425	2,616,425 -
Books and Sup 4100	Textbooks and Core Materials		37,869	37,869	37,869	37,869				_					151,475	151,475 -
4100	Books and Reference Materials	12,480	12,480	12,480	12,480	12,480	-	-	-	-	-	-	-		62,400	62,400 -
4200	School Supplies	6.350	6,350	6.350	6,350	6,350	6.350	6.350	6.350	6.350	6.350	6,350	6,350	-	76.200	76,200 -
4302 4305	• • • • • • • • • • • • • • • • • • • •	7.267		-,		7.267	7.267	7,267	-,	7.267	-,			_	87.200	76,200 - 87.200 -
	Software Office Expense	7,267 8,133	7,267 8,133	7,267 8,133	7,267 8,133	7,267 8,133	7,267 8,133	7,267 8,133	7,267 8,133	7,267 8,133	7,267 8,133	7,267 8,133	7,267 8,133	-	97,600	97,600 -
4310	Office Expense	8,133 475	8,133 475	8,133 475	8,133 475	8,133 475	8,133 475	8,133 475	8,133 475	8,133 475	8,133 475	8,133 475	8,133 475			•
4311	Business Meals	4/5						4/5	4/5	4/5	4/5	4/5	4/5	-	5,700	5,700 -
4400	Noncapitalized Equipment	-	12,140	12,140	12,140	12,140	12,140	14.110	14 110	14.440	14.446	14.440	14 440	-	60,700	60,700 -
4700	Food Services	24.705	14,119	14,119	14,119	14,119	14,119 48.484	14,119	14,119 36.344	14,119 36.344	14,119	14,119 36.344	14,119		155,308	155,308 -
	-	34,705	98,833	98,833	98,833	98,833	48,484	36,344	30,344	30,344	36,344	30,344	36,344	-	696,583	696,583 -



Monthly Cash Flow/Budget FY23-24

Revised 5/30/23 Actuals Through:

ADA - 013.00



ADA =	= 912.00	Jul-23	Aug-23	Sep-23	Oct-23	Nov-23	Dec-23	Jan-24	Feb-24	Mar-24	Apr-24	May-24	Jun-24	Year-End Accruals	Annual Budget	Original Budget Total	Favorable / (Unfav.)
Subagreement :	Services																
5101	Nursing	25	25	25	25	25	25	25	25	25	25	25	25	-	300	300	-
5102	Special Education	-	17,864	17,864	17,864	17,864	17,864	17,864	17,864	17,864	17,864	17,864	17,864	-	196,500	196,500	-
5103	Substitute Teacher	-	12,773	12,773	12,773	12,773	12,773	12,773	12,773	12,773	12,773	12,773	12,773	-	140,500	140,500	-
5105	Security	-	9	9	9	9	9	9	9	9	9	9	9	-	100	100	-
		25	30,670	30,670	30,670	30,670	30,670	30,670	30,670	30,670	30,670	30,670	30,670	-	337,400	337,400	-
Operations and	l Housekeeping	·															
5201	Auto and Travel	-	145	145	145	145	145	145	145	145	145	145	145	-	1,600	1,600	-
5300	Dues & Memberships	1,867	1,867	1,867	1,867	1,867	1,867	1,867	1,867	1,867	1,867	1,867	1,867	-	22,400	22,400	-
5400	Insurance	9,975	9,975	9,975	9,975	9,975	9,975	9,975	9,975	9,975	9,975	9,975	9,975	-	119,700	119,700	-
5501	Utilities	8,775	8,775	8,775	8,775	8,775	8,775	8,775	8,775	8,775	8,775	8,775	8,775	-	105,300	105,300	-
5502	Janitorial Services	517	517	517	517	517	517	517	517	517	517	517	517	-	6,200	6,200	-
5531	ASB Fundraising Expense	58	58	58	58	58	58	58	58	58	58	58	58	-	700	700	-
5900	Communications	725	725	725	725	725	725	725	725	725	725	725	725	-	8,700	8,700	-
5901	Postage and Shipping	-	-	300	300	300	300	300	300	300	300	300	300	-	3,000	3,000	-
		21,917	22,062	22,362	22,362	22,362	22,362	22,362	22,362	22,362	22,362	22,362	22,362	-	267,600	267,600	-
Facilities, Repai	irs and Other Leases																
5603	Equipment Leases	3,883	3,883	3,883	3,883	3,883	3,883	3,883	3,883	3,883	3,883	3,883	3,883	-	46,600	46,600	-
5610	Repairs and Maintenance	275	275	275	275	275	275	275	275	275	275	275	275	-	3,300	3,300	-
		4,158	4,158	4,158	4,158	4,158	4,158	4,158	4,158	4,158	4,158	4,158	4,158	-	49,900	49,900	-
Professional/Co	onsulting Services																
5801	IT	7,017	7,017	7,017	7,017	7,017	7,017	7,017	7,017	7,017	7,017	7,017	7,017	-	84,200	84,200	-
5802	Audit & Taxes	-	-	-	2,100	2,100	2,100	-	-	-	-	-	-	-	6,300	6,300	-
5803	Legal	2,200	2,200	2,200	2,200	2,200	2,200	2,200	2,200	2,200	2,200	2,200	2,200	-	26,400	26,400	-
5804	Professional Development	-	-	11,001	11,001	11,001	11,001	11,001	11,001	11,001	11,001	11,001	11,001	-	110,006	110,006	-
5805	General Consulting	-	-	3,850	3,850	3,850	3,850	3,850	3,850	3,850	3,850	3,850	3,850	-	38,500	38,500	-
5806	Special Activities/Field Trips	-	-	-	-	-	32,133	32,133	32,133	-	-	-	-	-	96,400	96,400	-
5807	Bank Charges	-	-	20	20	20	20	20	20	20	20	20	20	-	200	200	-
5808	Printing	-	-	310	310	310	310	310	310	310	310	310	310	-	3,100	3,100	-
5809	Other taxes and fees	-	-	460	460	460	460	460	460	460	460	460	460	-	4,600	4,600	-
5810	Payroll Service Fee	858	858	858	858	858	858	858	858	858	858	858	858	-	10,300	10,300	-
5811	Management Fee	20,157	20,157	20,157	20,157	20,157	20,157	20,157	20,157	20,157	20,157	20,157	20,157	-	241,889	241,889	-
5812	District Oversight Fee	-	15,673	21,263	26,241	26,241	27,609	26,241	26,241	33,542	26,959	26,959	26,959	28,323	312,254	312,254	-
5815	Public Relations/Recruitment	-	-	750	750	750	750	750	750	750	750	750	750	-	7,500	7,500	-
		30,232	45,905	67,886	74,964	74,964	108,466	104,998	104,998	80,165	73,582	73,582	73,582	28,323	941,649	941,649	-
Depreciation																	
6900	Depreciation Expense	900	900	900	900	900	900	900	900	900	900	900	900	-	10,800	10,800	
		900	900	900	900	900	900	900	900	900	900	900	900	-	10,800	10,800	
Total Expenses		835,562	1,101,009	1,123,289	1,130,368	1,130,368	1,113,521	1,111,509	1,108,110	1,076,479	1,066,497	1,066,497	388,723	28,323	12,280,256	12,280,256	-
Monthly Surplus (D	Deficit)	(835,562)	(540,588)	(136,264)	(179,514)	(162,525)	195,827	(100,933)	(150,267)	344,578	(28,237)	(80,970)	812,903	1,128,082	266,530	266,530	_
	•						•			•							

Monthly Cash Flow/Budget FY23-24

Revised 5/30/23 Actuals Through:



Original Favorable / Budget Total (Unfav.) Favorable /

ADA = 912.00	Jul-23	Aug-23	Sep-23	Oct-23	Nov-23	Dec-23	Jan-24	Feb-24	Mar-24	Apr-24	May-24	Jun-24	Year-End Accruals	Annu Budge
Flow Adjustments														
Monthly Surplus (Deficit)	(835,562)	(540,588)	(136,264)	(179,514)	(162,525)	195,827	(100,933)	(150,267)	344,578	(28,237)	(80,970)	812,903	1,128,082	266
Cash flows from operating activities														
Depreciation/Amortization	900	900	900	900	900	900	900	900	900	900	900	900	-	1
Public Funding Receivables	909,289	-	-	-	-	99,104	153,578	-	-	-	-	-	(1,156,405)	
Grants and Contributions Rec.	-	-	-	-	-	-	-	-	-	-	-	-	-	
Due To/From Related Parties	-	-	-	-	-	-	-	-	-	-	-	-	-	
Prepaid Expenses	-	-	-	-	-	-	-	-	-	-	-	-	-	
Other Assets	-	-	-	-	-	-	-	-	-	-	-	-	-	
Accounts Payable	-	-	-	-	-	-	-	-	-	-	-	-	28,323	2
Accrued Expenses	-	-	-	-	-	-	-	-	-	-	-	-	-	
Other Liabilities	-	-	-	-	-	-	-	-	-	-	-	-	-	
Cash flows from investing activities														
Purchases of Prop. And Equip.	-	-	-	-	-	-	-	-	-	-	-	-	-	
Notes Receivable	-	-	-	-	-	-	-	-	-	-	-	-	-	
Cash flows from financing activities														
Proceeds from Factoring	-	-	-	-	-	-	-	-	-	-	-	-	-	
Payments on Factoring	-	-	-	-	-	-	-	-	-	-	-	-	-	
Proceeds(Payments) on Debt		-	-	-	-	-	-	-	-	-	-	-	-	
tal Change in Cash	74,627	(539,688)	(135,364)	(178,614)	(161,625)	295,831	53,545	(149,367)	345,478	(27,337)	(80,070)	813,803		
sh, Beginning of Month	3,805,433	3,880,060	3,340,372	3,205,008	3,026,394	2,864,769	3,160,600	3,214,145	3,064,778	3,410,256	3,382,919	3,302,849		
sh, End of Month	3,880,060	3,340,372	3,205,008	3,026,394	2,864,769	3,160,600	3,214,145	3,064,778	3,410,256	3,382,919	3,302,849	4,116,652		

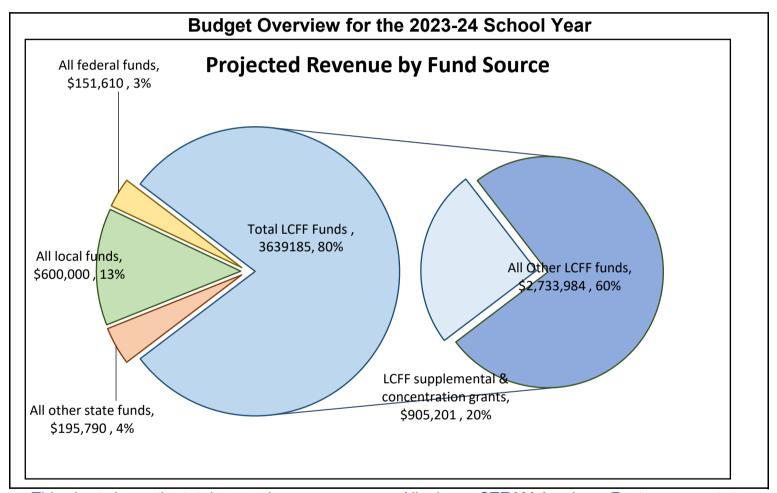
Local Educational Agency (LEA) Name: Allegiance STEAM Academy Fontana

CDS Code: 36-67710-0141952

School Year: 2023-24

LEA contact information: Sebastian Cogneta, Chief Executive OfficerEmail: sebastian.cognetta@asathrive.

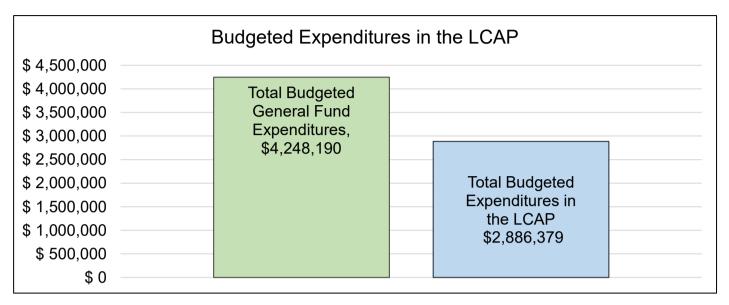
School districts receive funding from different sources: state funds under the Local Control Funding Formula (LCFF), other state funds, local funds, and federal funds. LCFF funds include a base level of funding for all LEAs and extra funding - called "supplemental and concentration" grants - to LEAs based on the enrollment of high needs students (foster youth, English learners, and low-income students).



This chart shows the total general purpose revenue Allegiance STEAM Academy Fontana expects to receive in the coming year from all sources.

The text description for the above chart is as follows: The total revenue projected for Allegiance STEAM Academy Fontana is \$4,586,585.00, of which \$3,639,185.00 is Local Control Funding Formula (LCFF), \$195,790.00 is other state funds, \$600,000.00 is local funds, and \$151,610.00 is federal funds. Of the \$3,639,185.00 in LCFF Funds, \$905,201.00 is generated based on the enrollment of high needs students (foster youth, English learner, and low-income students).

The LCFF gives school districts more flexibility in deciding how to use state funds. In exchange, school districts must work with parents, educators, students, and the community to develop a Local Control and Accountability Plan (LCAP) that shows how they will use these funds to serve students.



This chart provides a quick summary of how much Allegiance STEAM Academy Fontana plans to spend for 2023-24. It shows how much of the total is tied to planned actions and services in the LCAP.

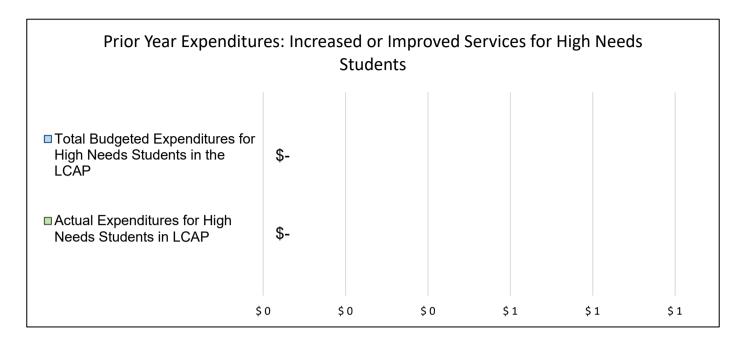
The text description of the above chart is as follows: Allegiance STEAM Academy Fontana plans to spend \$4,248,190.00 for the 2023-24 school year. Of that amount, \$2,886,379.00 is tied to actions/services in the LCAP and \$1,361,811.00 is not included in the LCAP. The budgeted expenditures that are not included in the LCAP will be used for the following:

Budgeted General Fund Expenditures not included in the 2023-24 Local Control and Accountability Plan include facility rent, operating costs, and administrative expenses.

Increased or Improved Services for High Needs Students in the LCAP for the 2023-24 School Year

In 2023-24, Allegiance STEAM Academy Fontana is projecting it will receive \$905,201.00 based on the enrollment of foster youth, English learner, and low-income students. Allegiance STEAM Academy Fontana must describe how it intends to increase or improve services for high needs students in the LCAP. Allegiance STEAM Academy Fontana plans to spend \$905,201.00 towards meeting this requirement, as described in the LCAP.

Update on Increased or Improved Services for High Needs Students in 2022-23



This chart compares what Allegiance STEAM Academy Fontana budgeted last year in the LCAP for actions and services that contribute to increasing or improving services for high needs students with what Allegiance STEAM Academy Fontana estimates it has spent on actions and services that contribute to increasing or improving services for high needs students in the current year.

The text description of the above chart is as follows: In 2022-23, Allegiance STEAM Academy Fontana's LCAP budgeted \$0.00 for planned actions to increase or improve services for high needs students. Allegiance STEAM Academy Fontana actually spent \$0.00 for actions to increase or improve services for high needs students in 2022-23.

Allegiance STEAM Academy - Fontana

Budget Narrative 2023/24

Presented by:



Allegiance STEAM Academy - Fontana

Budget Narrative 2023/24

Enrollment and Demographics

Allegiance STEAM Academy – Fontana (the School) budget is based on 266 enrolled students during 2023/24 and subsequent years. For each year of operations, the attendance rate is expected to be 95%. The 95% attendance rate will yield an average daily attendance (ADA) of 252.70 during 2023/24 and each year thereafter. These amounts are the driving factor for the majority of revenue sources as well as the basis for spending assumptions noted in the narrative below.

The demographics of the school have been budgeted following the district average and are anticipated to remain similar in following years, with a forecasted 81.85% unduplicated pupil percentage. The School's LCFF calculation used this rate for calculating the supplemental grant funds.

Enrollment and ADA

	2023-24	2024-25	2025-26
Projected Enrollment & ADA by Grade			
TK-3	160	160	160
4-6	106	106	106
7-8	-	-	-
9-12	-	-	-
Total Projected Enrollment	630	630	630
Average Daily Attendance (ADA)			
ADA %	95%	95%	95%
Total	252.70	252.70	252.70

Revenue

Local Control Funding Formula:

As referenced above, the ADA and unduplicated count are the driving factors in the School's forecast LCFF calculation. To calculate this estimated amount, an updated FCMAT calculator (version 23.2.c) was used. The following are the assumptions that were used in the School's calculation:

	2023-24	2024-25	2025-26
Components of LCFF Funding			
LCFF COLA	8.13%	3.54%	3.31%
Revenues per ADA	\$14,401	\$14,911	\$15,405
Annual LCFF Funding	\$3,639,185	\$3,767,924	\$3,892,879
State Aid - Revenue Limit			
LCFF State Aid	\$3,450,074	\$3,578,814	\$3,703,769
Education Protection Account	50,540	50,540	50,540
In Lieu of Property Taxes	138,571	138,571	138,571

The portion from in lieu of property taxes is \$548.36 per ADA (based on FUSD's 2022-23 P-1 apportionment) in each year of the projection. The Economic Protection Account (EPA) funds are budgeted based on the LCFF calculator. Changes in the rates of in lieu funding or EPA will be offset by changes to state aid.

Federal Revenue:

Special Education (IDEA) – The School receives Special Education (IDEA) funds through Desert Mountain SELPA. The funding is based on the SELPA's April 2023 projection.

Federal Child Nutrition – Funding is budgeted based on assumed rate of participation.

Federal funds have not been inflated in future years (a COLA increase of 0%) to be conservative.

Other State Revenue:

Special Education (AB602) – As referenced above, The School has based its State Special Education funding on participation in the Desert Mountain SELPA. The funding is based on the SELPA's April 2023 projection.

Child Nutrition – Funding is budgeted based on assumed rate of participation.

Mandate Cost Reimbursement – Since these funds are based on the prior year ADA, Mandate funds have not been included in year one of the budget.

Lottery – Lottery funding is based upon a projection of \$237 per ADA. Lottery funds are mainly allocated for general purpose use (\$170) with approximately 20% of the funds restricted for instructional materials (\$65).

Other State funds have not been inflated in future years (a COLA increase of 0%) to be conservative. Growth in future year forecast other state funding is determined by the rate of ADA growth.

Other Local Revenue:

During 2023/2024 only, the School has budgeted \$300,000 awarded by the Charter School Growth Fund, \$100,000 awarded by the Louis Calder Foundation, and \$200,000 awarded by the Silicon Schools.

Expenses

Personnel Expenses:

The School's personnel costs represent the bulk of its annual expenditures. Multi-year salaries are forecast including COLA and minimum wage increases.

Benefits offered to staff include STRS for certificated staff, PERS for classified staff and health and welfare for full-time employees. The employer STRS contributions rates are consistent with current estimates beginning with 19.10% in 2023-2024, and future years. PERS contribution rates are 27.00% in 2023-24, 28.10% in 2024-25 and 28.80% in 2025-26. The health and welfare benefits are based on an annual employer cost of \$7,500 per participating full-time employee per year and increases each year of the projection with inflation.

	2023	3-24	2024-25	2025-26
Staffing (FTE)				
Certificated Teacher		15	15	15
Certificated Pupil Support		6	6	6
Certificated Administrators		5	5	5
Classified Instructional Aides		14	14	14
Classified Administrators		1	1	1
Clerical and Other		5	5	5
Total Instructional Staff		58	58	58

Books and Supplies:

Books and supplies include approved curriculum and materials.

Noncapitalized equipment includes student and teacher computers and technology.

Books and supplies costs have been inflated in future years by a COLA increase of 2% annually. Growth in future year consumables is increased by the rate of enrollment growth.

Subagreement Services:

Special Education – The School will contract for professional services, including nursing, occupational therapy, and adaptive PE. The budgeted amounts are based on current requests for services extended across the entire year.

Professional/Consulting Services:

This section of the forecast covers costs for outsourced professional services.

Professional costs include services such as auditing, legal, and consulting.

Management fee budgets the business/accounting services include budgeting, accounts payable, accounting, financial reporting, and other compliance reporting provided by Charter Impact.

District oversight fee budgets the CVUSD oversight fee (6.5%).

SPED encroachment budgets the Desert Mountain SELPA's fees based on the SELPA's April 2023 projection.

Facilities:

The School has entered a facility use agreement with FUSD. No rent or utility expense has been budgeted for the facility.

The school has budgeted equipment leases for copiers and repairs and maintenance costs for the district facility.

Operations and Housekeeping:

The School has budgeted for housekeeping costs such as janitorial, insurance, dues and memberships, and telecommunications. Costs have been inflated in future years by a COLA increase of 2% annually. Growth in future years is increased by the rate of ADA growth.

Fund Balance

The 2023/24 budget anticipates an annual surplus of \$338,394 and a cumulative ending fund balance of \$430,978, 10.1% of annual expenses.

The cumulative fund balance is budgeted to grow to 22.0% (2024/25) and 23.8% (2025/26).

Cash Flow

The budget provides the 2023/24 and 2023/24 monthly cash flow.

The School is forecast to end the year with \$716,184 cash on hand. The budget projects the repayment costs of the Intraorganizational loan with Allegiance STEAM Academy- Thrive over a period of five years at a rate of 1% per annum, to cover the cash shortfall during Fontana's growth phase.

FY23-24 Allegiance STEAM Academy - Fontana

Multi-Year Forecast

Revised 05/30/2023

1300 03,30,2023	2022-23	2023-24	2024-25	2025-26
	Prior Year	Budget	Forecast	Forecast
Assumptions				
LCFF COLA	n/a	8.13%	3.54%	3.31%
Non-LCFF Revenue COLA	n/a	n/a	0.00%	0.00%
Expense COLA	n/a	2.00%	2.00%	2.00%
Enrollment Average Daily Attendance	-	266.00 252.70	266.00 252.70	266.00 252.70
· ·		232.70	232.70	232.70
Revenues State Aid - Revenue Limit				
8011 LCFF State Aid	\$ -	\$ 3,450,074	\$ 3,578,814	\$ 3,703,769
8012 Education Protection Account	÷ -			
8096 In Lieu of Property Taxes	- -	50,540 138,571	50,540 138,571	50,540 138,571
8030 III Lieu Oi Froperty Taxes		3,639,185	3,767,924	3,892,879
Federal Revenue		3,033,103	3,707,324	3,032,073
8181 Special Education - Entitlement	-	40,644	40,644	40,644
8220 Federal Child Nutrition	-	85,966	85,966	85,966
8290 Title I, Part A - Basic Low Income	-	10,000	10,000	10,000
8291 Title II, Part A - Teacher Quality	_	5,000	5,000	5,000
8294 Title V, Part B - PCSG	600,000	-		-
8296 Other Federal Revenue	-	10,000	10,000	10,000
	600,000	151,610	151,610	151,610
Other State Revenue		,		
8311 State Special Education	-	127,763	127,763	127,763
8520 Child Nutrition	-	8,137	8,137	8,137
8550 Mandated Cost	-	-	4,529	4,897
8560 State Lottery	-	59,890	59,890	59,890
	-	195,790	200,319	200,687
Other Local Revenue				
8990 Contributions, Restricted	380,000	600,000	500,000	-
	380,000	600,000	500,000	
Total Revenue	ć 090 000	¢ 4 506 504	\$ 4,619,853	¢ 4245176
Total Revenue	\$ 980,000	\$ 4,586,584	\$ 4,619,853	\$ 4,245,176
Expenses				
Certificated Salaries				
1100 Teachers' Salaries	-	1,009,730	1,029,925	1,029,925
1170 Teachers' Substitute Hours	-	30,292	30,898	30,898
1200 Pupil Support Salaries	-	378,815	386,391	386,391
1300 Administrators' Salaries	162,648	326,552	333,083	333,083
	162,648	1,745,389	1,780,297	1,780,297
Classified Salaries				
2100 Instructional Salaries	4,123	282,623	288,276	288,276
2300 Classified Administrators' Salaries	12,948	25,000	25,500	25,500
2400 Clerical and Office Staff Salaries	19,081	189,900	193,698	193,698
- «·	36,153	497,523	507,474	507,474
Benefits	22.427	222 225	242.00=	2.42.02=
3101 STRS	32,107	333,369	340,037	340,037
3202 PERS	7,194	134,331	142,600	146,152
3301 OASDI	1,470	30,846	31,463	31,463
3311 Medicare	2,714	32,522	33,173	33,173
3401 Health and Welfare	8,570	247,500	252,450	252,450
3501 State Unemployment	1,033	23,030	23,030	23,030
3601 Workers' Compensation	52 042	31,401	32,029	32,029
	53,943	833,000	854,782	858,334

FY23-24 Allegiance STEAM Academy - Fontana

Multi-Year Forecast

Revised 05/30/2023

evised 05/30/	/2023	2022 22	2022.24	2024.25	2025 25
		2022-23 Prior Year	2023-24 Budget	2024-25	2025-26
Books as	nd Supplies	Prior rear	- Budget	Forecast	Forecast
	Textbooks and Core Curricula	8,846	63,175	64,439	65,727
	Books and Other Materials		12,635	12,888	13,145
	School Supplies	_	44,223	45,107	46,009
	Software	6,750	30,324	30,930	31,549
	Office Expense	9,326	16,625	16,958	17,297
	Business Meals	302	5,054	5,155	5,258
	Noncapitalized Equipment	182,561	270,450	75,859	77,376
	Food Services		94,103	95,985	97,904
		207,785	536,588	347,320	354,266
Subagre	Subagreement Services		553,555		
	Special Education	17,143	84,204	85,888	87,606
	Other Educational Consultants	57,143	_	-	-
		74,286	84,204	85,888	87,606
Operatio	ons and Housekeeping		-, -		
	Auto and Travel	23	5,054	5,155	5,258
5300	Dues & Memberships	-	6,318	6,444	6,573
	Insurance	-	16,625	16,958	17,297
5502	Janitorial Services	-	3,791	3,866	3,944
5516	Miscellaneous Expense	159,430	, -	, -	, -
	Communications	· -	16,625	16,958	17,297
5901	Postage and Shipping	-	7,758	7,913	8,071
		159,452	56,170	57,294	58,439
Facilities	s, Repairs and Other Leases				
5603	Equipment Leases	-	12,635	12,888	13,145
5610	Repairs and Maintenance	-	18,953	19,332	19,718
		-	31,588	32,219	32,864
Professi	onal/Consulting Services				
5801	IT	-	45,233	46,138	47,061
5802	Audit & Taxes	-	10,108	10,310	10,516
5803	Legal	17,459	25,270	25,775	26,291
5804	Professional Development	36,091	7,581	7,733	7,887
5805	General Consulting	13,413	2,527	2,578	2,629
5806	Special Activities/Field Trips	=	12,635	12,888	13,145
5807	Bank Charges	194	1,264	1,289	1,315
5808	Printing	=	7,758	7,913	8,071
5809	Other taxes and fees	45	1,769	1,804	1,840
5810	Payroll Service Fee	-	7,581	7,733	7,887
5811	Management Fee	-	86,169	87,893	89,650
5812	District Oversight Fee	-	236,547	244,915	253,037
5813	County Fees	-	2,527	2,578	2,629
5815	Public Relations/Recruitment	13,895	8,311	8,478	8,647
		81,097	455,280	468,023	480,607
Interest					
7438	Interest Expense	9,279	8,449	6,621	4,775
		9,279	8,449	6,621	4,775
Total Expe	Total Expenses		\$ 4,248,190	\$ 4,139,916	\$ 4,164,661
Surplus (De	eficit)	\$ 195,357	\$ 338,394	\$ 479,937	\$ 80,515
	Fund Balance, Beginning of Year	\$ (102,773)	\$ 92,584	\$ 430,978	\$ 910,915
	Fund Balance, End of Year	\$ 92,584	\$ 430,978	\$ 910,915	\$ 991,429
		11.8%	10.1%	22.0%	23.8%

FY23-24 Allegiance STEAM Academy - Fontana

Multi-Year Forecast

Revised 05/30/2023

viseu 05/50/2025				
	2022-23	2023-24	2024-25	2025-26
	Prior Year	Budget	Forecast	Forecast
Cash Flow Adjustments				
Surplus (Deficit)	195,357	338,394	479,937	80,515
Cash Flows From Operating Activities	133,337	330,334	475,557	00,515
Depreciation/Amortization	_	_	_	_
Public Funding Receivables	(90,882)	(444,169)	41,479	(11,614)
Grants and Contributions Rec.	(30,082)	(444,105)	-1,475	(11,014)
Due To/From Related Parties	197,028			
Prepaid Expenses	(11,589)	-	_	_
Other Assets	(11,369)	-	_	_
Accounts Payable	_	22,258	774	744
Accrued Expenses	6,840	22,238	774	744
Other Liabilities	0,840	-	_	_
Cash Flows From Investing Activities				
Purchases of Prop. And Equip.	(142,759)			
Notes Receivable	(142,739)			_
Cash Flows From Financing Activities				
Proceeds from Factoring				
Payments on Factoring	_	_	_	_
Proceeds(Payments) on Debt	_	(181,925)	(183,752)	(185,598)
Proceeds(Payments) on Debt		(101,925)	(165,752)	(165,596)
Total Change in Cash	153,996	(265,442)	338,438	(115,954)
Cash, Beginning of Year	827,630	981,626	716,184	1,054,622
Cash, beginning of Tear	627,030	361,026	/10,104	1,034,022
Cash, End of Year	\$ 981,626	\$ 716,184	\$ 1,054,622	\$ 938,668

FY23-24 Allegiance STEAM Academy - Fontana

Monthly Cash Flow/Budget FY23-24 Revised 05/30/2023

Actuals Through:

	CHARTER
\cup	IMPACT

Actuals Infought	· _																
ADA	= 252.70	Jul-23	Aug-23	Sep-23	Oct-23	Nov-23	Dec-23	Jan-24	Feb-24	Mar-24	Apr-24	May-24	Jun-24	Year-End Accruals	Annual Budget	Original Budget Total	Favorable / (Unfav.)
Revenues	'															ADA =	
State Aid - Rev	venue Limit															ADA -	232.70
8011	LCFF State Aid				1,276,577	_		621,038		310,519	310,519	310,519	310,519	310,384	3,450,074	3,450,074	
8012	Education Protection Account			12,635	1,270,377		12,635	021,036		12,635	310,313	310,313	310,313	12,635	50,540	50,540	
8096	In Lieu of Property Taxes	_	_	12,033	36,028	11,086	11,086	11,086	11,086	19,400	9,700	9,700	9,700	9,700	138,571	138,571	_
8090	iii cieu oi Froperty Taxes			12,635	1,312,606	11,086	23,721	632,123	11,086	342,554	320,219	320,219	320,219	332,719	3,639,185	3,639,185	
Federal Reven				12,033	1,312,000	11,000	23,721	032,123	11,000	342,334	320,213	320,213	320,213	332,719	3,033,183	3,039,183	
	Special Education - Entitlement									8.129	8.129	8,129	8,129	8,129	40,644	40,644	
8181 8220	Federal Child Nutrition	-	-	-	4,298	8,167	8,167	8,167	8,167	8,167	8,167	8,167	8,167	16,333	85,966	85,966	-
		-	-	2.500	4,298	8,107		8,107	8,167	8,107	8,107	8,107	8,107	10,333			-
8290	Title I, Part A - Basic Low Income	-	-	2,500	-	-	7,500	-	-	-	-	-	-	-	10,000	10,000	-
8291	Title II, Part A - Teacher Quality	-	-	1,250	-	-	3,750	-	-	-	-	-	-	-	5,000	5,000	-
8296	Other Federal Revenue			3,750	4,298	10,000	19,417	- 0.467	- 0.467	16,296	46.206	46.206	16 206	24,462	10,000	10,000 151,610	
Osh Ct-t- D-			-	3,/50	4,298	18,167	19,417	8,167	8,167	16,296	16,296	16,296	16,296	24,462	151,610	151,610	
Other State Re										25.552	25 552	25.552	25.552	25.552	127.762	127.762	
8311	State Special Education	-	-	-	-	-	-	-	-	25,553	25,553	25,553	25,553	25,553	127,763	127,763	-
8520	Child Nutrition	-	-	-	407	773	773	773	773	773	773	773	773	1,546	8,137	8,137	-
8560	State Lottery		-	-	-	-	-	-	-	-	-	-		59,890	59,890	59,890	
				-	407	773	773	773	773	26,326	26,326	26,326	26,326	86,988	195,790	195,790	
Other Local Re						400.000	200.000	200 000								500.000	
8990	Contributions, Restricted		-			100,000	300,000	200,000	-		-	-	-	-	600,000	600,000	
		-	-	-	-	100,000	300,000	200,000	-	-	-		-	-	600,000	600,000	
Total Revenue		_	_	16,385	1,317,311	130,025	343,910	841,063	20,025	385,175	362,840	362,840	362,840	444,169	4,586,584	4,586,584	_
Total Revenue		-	-	16,385	1,317,311	130,025	343,910	841,063	20,025	385,175	362,840	362,840	362,840	444,169	4,586,584	4,586,584	
Total Revenue		-	-	16,385	1,317,311	130,025	343,910	841,063	20,025	385,175	362,840	362,840	362,840	444,169	4,586,584	4,586,584	-
	laries	<u>-</u>		16,385	1,317,311	130,025	343,910	841,063	20,025	385,175	362,840	362,840	362,840	444,169	4,586,584	4,586,584	
Expenses	i laries Teachers' Salaries	91,794	91,794	16,385 91,794	1,317,311 91,794	130,025 91,794	343,910 91,794	841,063 91,794	20,025 91,794	385,175 91,794	362,840 91,794	362,840 91,794	362,840	444,169	4,586,584 1,009,730	4,586,584 1,009,730	<u> </u>
Expenses Certificated Sa		91,794 2,524	91,794 2,524		•	•	•	·	·	·	,		362,840 - 2,524	444,169			<u> </u>
Expenses Certificated Sa 1100	Teachers' Salaries		,	91,794	91,794	91,794	91,794	91,794	91,794	91,794	91,794	91,794	-	444,169 - - -	1,009,730	1,009,730	
Expenses Certificated Sa 1100 1170	Teachers' Salaries Teachers' Substitute Hours	2,524	2,524	91,794 2,524	2,524	- - - -	1,009,730 30,292	1,009,730 30,292									
Expenses Certificated Sa 1100 1170 1200	Teachers' Salaries Teachers' Substitute Hours Pupil Support Salaries	2,524 32,878	2,524 32,878	91,794 2,524 32,878	- 2,524 17,153	- - - -	1,009,730 30,292 378,815	1,009,730 30,292 378,815	- - - - -								
Expenses Certificated Sa 1100 1170 1200	Teachers' Salaries Teachers' Substitute Hours Pupil Support Salaries Administrators' Salaries	2,524 32,878 27,213	2,524 32,878 27,213	91,794 2,524 32,878 27,213	- 2,524 17,153 27,213	-	1,009,730 30,292 378,815 326,552	1,009,730 30,292 378,815 326,552	- - - - - - -								
Expenses	Teachers' Salaries Teachers' Substitute Hours Pupil Support Salaries Administrators' Salaries	2,524 32,878 27,213	2,524 32,878 27,213	91,794 2,524 32,878 27,213	- 2,524 17,153 27,213	-	1,009,730 30,292 378,815 326,552	1,009,730 30,292 378,815 326,552									
Expenses Certificated Sa 1100 1170 1200 1300 Classified Sala	Teachers' Salaries Teachers' Substitute Hours Pupil Support Salaries Administrators' Salaries	2,524 32,878 27,213	2,524 32,878 27,213 154,409	91,794 2,524 32,878 27,213 154,409	- 2,524 17,153 27,213	-	1,009,730 30,292 378,815 326,552 1,745,389	1,009,730 30,292 378,815 326,552 1,745,389									
Expenses Certificated Sa 1100 1170 1200 1300 Classified Sala 2100	Teachers' Salaries Teachers' Substitute Hours Pupil Support Salaries Administrators' Salaries ries Instructional Salaries	2,524 32,878 27,213 154,409	2,524 32,878 27,213 154,409	91,794 2,524 32,878 27,213 154,409	91,794 2,524 32,878 27,213 154,409 28,262	2,524 17,153 27,213 46,890	-	1,009,730 30,292 378,815 326,552 1,745,389	1,009,730 30,292 378,815 326,552 1,745,389 282,623	- - - - - - -							
Expenses	Teachers' Salaries Teachers' Substitute Hours Pupil Support Salaries Administrators' Salaries ries Instructional Salaries Classified Administrators' Salaries	2,524 32,878 27,213 154,409	2,524 32,878 27,213 154,409 28,262 2,083	91,794 2,524 32,878 27,213 154,409 28,262 2,083	2,524 17,153 27,213 46,890	-	1,009,730 30,292 378,815 326,552 1,745,389 282,623 25,000	1,009,730 30,292 378,815 326,552 1,745,389 282,623 25,000									
Expenses	Teachers' Salaries Teachers' Substitute Hours Pupil Support Salaries Administrators' Salaries ries Instructional Salaries Classified Administrators' Salaries	2,524 32,878 27,213 154,409 2,083 15,825	2,524 32,878 27,213 154,409 28,262 2,083 15,825	91,794 2,524 32,878 27,213 154,409 28,262 2,083 15,825	2,524 17,153 27,213 46,890 - 2,083 15,825	-	1,009,730 30,292 378,815 326,552 1,745,389 282,623 25,000 189,900	1,009,730 30,292 378,815 326,552 1,745,389 282,623 25,000 189,900									
Expenses	Teachers' Salaries Teachers' Substitute Hours Pupil Support Salaries Administrators' Salaries ries Instructional Salaries Classified Administrators' Salaries	2,524 32,878 27,213 154,409 2,083 15,825	2,524 32,878 27,213 154,409 28,262 2,083 15,825	91,794 2,524 32,878 27,213 154,409 28,262 2,083 15,825	2,524 17,153 27,213 46,890 - 2,083 15,825	-	1,009,730 30,292 378,815 326,552 1,745,389 282,623 25,000 189,900	1,009,730 30,292 378,815 326,552 1,745,389 282,623 25,000 189,900									
Expenses	Teachers' Salaries Teachers' Substitute Hours Pupil Support Salaries Administrators' Salaries ries Instructional Salaries Classified Administrators' Salaries Clerical and Office Staff Salaries	2,524 32,878 27,213 154,409 2,083 15,825 17,908	2,524 32,878 27,213 154,409 28,262 2,083 15,825 46,171	91,794 2,524 32,878 27,213 154,409 28,262 2,083 15,825 46,171	2,524 17,153 27,213 46,890 - 2,083 15,825 17,908	-	1,009,730 30,292 378,815 326,552 1,745,389 282,623 25,000 189,900 497,523	1,009,730 30,292 378,815 326,552 1,745,389 282,623 25,000 189,900									
Expenses	Teachers' Salaries Teachers' Substitute Hours Pupil Support Salaries Administrators' Salaries ries Instructional Salaries Classified Administrators' Salaries Clerical and Office Staff Salaries STRS	2,524 32,878 27,213 154,409 2,083 15,825 17,908 29,492	2,524 32,878 27,213 154,409 28,262 2,083 15,825 46,171	91,794 2,524 32,878 27,213 154,409 28,262 2,083 15,825 46,171 29,492	2,524 17,153 27,213 46,890 2,083 15,825 17,908 8,956	-	1,009,730 30,292 378,815 326,552 1,745,389 282,623 25,000 189,900 497,523	1,009,730 30,292 378,815 326,552 1,745,389 282,623 25,000 189,900 497,523									
Expenses	Teachers' Salaries Teachers' Substitute Hours Pupil Support Salaries Administrators' Salaries ries Instructional Salaries Classified Administrators' Salaries Clerical and Office Staff Salaries STRS PERS	2,524 32,878 27,213 154,409 2,083 15,825 17,908 29,492 4,835	2,524 32,878 27,213 154,409 28,262 2,083 15,825 46,171 29,492 12,466	91,794 2,524 32,878 27,213 154,409 28,262 2,083 15,825 46,171 29,492 12,466	2,524 17,153 27,213 46,890 2,083 15,825 17,908 8,956 4,835	-	1,009,730 30,292 378,815 326,552 1,745,389 282,623 25,000 189,900 497,523 333,369 134,331	1,009,730 30,292 378,815 326,552 1,745,389 282,623 25,000 189,900 497,523 333,369 134,331									
Expenses	Teachers' Salaries Teachers' Substitute Hours Pupil Support Salaries Administrators' Salaries ries Instructional Salaries Classified Administrators' Salaries Clerical and Office Staff Salaries STRS PERS OASDI	2,524 32,878 27,213 154,409 2,083 15,825 17,908 29,492 4,835 1,110	2,524 32,878 27,213 154,409 28,262 2,083 15,825 46,171 29,492 12,466 2,863	91,794 2,524 32,878 27,213 154,409 28,262 2,083 15,825 46,171 29,492 12,466 2,863	91,794 2,524 32,878 27,213 154,409 28,262 2,003 15,825 46,171 29,492 12,466 2,863	91,794 2,524 32,878 27,213 154,409 28,262 2,083 15,825 46,171 29,492 12,466 2,863	2,524 17,153 27,213 46,890 - 2,083 15,825 17,908 8,956 4,835 1,110	-	1,009,730 30,292 378,815 326,552 1,745,389 282,623 25,000 189,900 497,523 333,369 134,331 30,846	1,009,730 30,292 378,815 326,552 1,745,389 282,623 25,000 189,900 497,523 333,369 134,331 30,846							
Expenses Certificated Sa	Teachers' Salaries Teachers' Substitute Hours Pupil Support Salaries Administrators' Salaries ries Instructional Salaries Classified Administrators' Salaries Clerical and Office Staff Salaries STRS PERS OASDI Medicare	2,524 32,878 27,213 154,409 2,083 15,825 17,908 29,492 4,835 1,110 2,499	2,524 32,878 27,213 154,409 28,262 2,083 15,825 46,171 29,492 12,466 2,863 2,908	91,794 2,524 32,878 27,213 154,409 28,262 2,083 15,825 46,171 29,492 12,466 2,863 2,908	2,524 17,153 27,213 46,890 2,083 15,825 17,908 8,956 4,835 1,110 940	-	1,009,730 30,292 378,815 326,552 1,745,389 282,623 25,000 189,900 497,523 333,369 134,331 30,846 32,522	1,009,730 30,292 378,815 326,552 1,745,389 282,623 25,000 189,900 497,523 333,369 134,331 30,846 32,522									
Expenses	Teachers' Salaries Teachers' Substitute Hours Pupil Support Salaries Administrators' Salaries ries Instructional Salaries Classified Administrators' Salaries Clerical and Office Staff Salaries STRS PERS OASDI Medicare Health and Welfare	2,524 32,878 27,213 154,409 2,083 15,825 17,908 29,492 4,835 1,110 2,499 20,625	2,524 32,878 27,213 154,409 28,262 2,083 15,825 46,171 29,492 12,466 2,863 2,908 20,625	91,794 2,524 32,878 27,213 154,409 28,262 2,083 15,825 46,171 29,492 12,466 2,863 2,908 20,625	2,524 17,153 27,213 46,890 2,083 15,825 17,908 8,956 4,835 1,110 940 20,625	-	1,009,730 30,292 378,815 326,552 1,745,389 282,623 25,000 497,523 333,369 134,331 30,846 32,522 247,500	1,009,730 30,292 378,815 326,552 1,745,389 282,623 25,000 497,523 333,369 134,331 30,846 32,522 247,500									
Expenses	Teachers' Salaries Teachers' Substitute Hours Pupil Support Salaries Administrators' Salaries ries Instructional Salaries Classified Administrators' Salaries Clerical and Office Staff Salaries STRS PERS OASDI Medicare Health and Welfare State Unemployment	2,524 32,878 27,213 154,409 2,083 15,825 17,908 29,492 4,835 1,110 2,499 20,625 1,152	2,524 32,878 27,213 154,409 28,262 2,083 15,825 46,171 29,492 12,466 2,863 2,908 20,625 1,152	91,794 2,524 32,878 27,213 154,409 28,262 2,083 15,825 46,171 29,492 12,466 2,863 2,908 20,625 1,152	91,794 2,524 32,878 27,213 154,409 28,262 2,083 15,825 46,171 29,492 12,466 2,863 2,908 20,625 1,152	91,794 2,524 32,878 27,213 154,409 28,262 2,083 15,825 46,171 29,492 12,466 2,863 2,908 20,625 1,152	91,794 2,524 32,878 27,213 154,409 28,262 2,083 15,825 46,171 29,492 12,466 2,863 2,908 20,625 1,152	91,794 2,524 32,878 27,213 154,409 28,262 2,083 15,825 46,171 29,492 12,466 2,863 2,908 20,625 5,758	91,794 2,524 32,878 27,213 154,409 28,262 2,083 15,825 46,171 29,492 12,466 2,863 2,908 20,625 4,606	91,794 2,524 32,878 27,213 154,409 28,262 2,083 15,825 46,171 29,492 12,466 2,863 2,908 20,625 2,303	91,794 2,524 32,878 27,213 154,409 28,262 2,083 15,825 46,171 29,492 12,466 2,863 2,968 20,625 1,152	91,794 2,524 32,878 27,213 154,409 28,262 2,083 15,825 46,171 29,492 12,466 2,863 2,908 20,625 1,152	2,524 17,153 27,213 46,890 2,083 15,825 17,908 8,956 4,835 1,110 940 20,625 1,152	-	1,009,730 30,292 378,815 326,552 1,745,389 282,623 25,000 189,900 497,523 333,369 134,331 30,846 32,522 247,500 23,030	1,009,730 30,292 378,815 326,552 1,745,389 282,623 25,000 189,900 497,523 333,369 134,331 30,846 32,522 247,500 23,030	

FY23-24 Allegiance STEAM Academy - Fontana

Monthly Cash Flow/Budget FY23-24 Revised 05/30/2023

Actuals Through:



ADA :	= 252.70	Jul-23	Aug-23	Sep-23	Oct-23	Nov-23	Dec-23	Jan-24	Feb-24	Mar-24	Apr-24	May-24	Jun-24	Year-End Accruals	Annual Budget	Original Favorable / Budget Total (Unfav.)
Books and Supp	plies		•	•		•		•	·	•						
4100	Textbooks and Core Materials	-	15,794	15,794	15,794	15,794	-	-	-	-	-	-	-	-	63,175	63,175 -
4200	Books and Reference Materials	2,527	2,527	2,527	2,527	2,527	-	-	-	-	-	-	-	-	12,635	12,635 -
4302	School Supplies	3,685	3,685	3,685	3,685	3,685	3,685	3,685	3,685	3,685	3,685	3,685	3,685	-	44,223	44,223 -
4305	Software	2,527	2,527	2,527	2,527	2,527	2,527	2,527	2,527	2,527	2,527	2,527	2,527	-	30,324	30,324 -
4310	Office Expense	1,385	1,385	1,385	1,385	1,385	1,385	1,385	1,385	1,385	1,385	1,385	1,385	-	16,625	16,625 -
4311	Business Meals	421	421	421	421	421	421	421	421	421	421	421	421	-	5,054	5,054 -
4400	Noncapitalized Equipment	-	54,090	54,090	54,090	54,090	54,090	-	-	-	-	-	-	-	270,450	270,450 -
4700	Food Services		8,555	8,555	8,555	8,555	8,555	8,555	8,555	8,555	8,555	8,555	8,555	-	94,103	94,103 -
		10,546	88,984	88,984	88,984	88,984	70,664	16,574	16,574	16,574	16,574	16,574	16,574	-	536,588	536,588 -
Subagreement	Services		,				.,	-,-	-,-	-,-	-,-		-,-			
5102	Special Education	_	7,655	7,655	7,655	7,655	7,655	7,655	7,655	7,655	7,655	7,655	7,655	_	84,204	84,204 -
5106	Other Educational Consultants	_	-	- ,,,,,,	-,		- ,,,,,,,,	-,	-		- ,,,,,,,	- ,,,,,,,,	- ,,,,,,,	_		
5100	other Eddedtional Consultants		7,655	7,655	7,655	7,655	7,655	7,655	7,655	7,655	7,655	7,655	7,655	-	84,204	84,204 -
Operations and	Housekeening		7,033	7,033	7,033	7,055	7,033	7,033	7,055	7,055	7,055	7,055	7,033		04,204	04,204
5201	Auto and Travel		459	459	459	459	459	459	459	459	459	459	459		5,054	5,054 -
5300	Dues & Memberships	526	526	526	526	526	526	526	526	526	526	526	526		6,318	6,318 -
5400	Insurance	1,385	1,385	1,385	1,385	1,385	1,385	1,385	1,385	1,385	1,385	1,385	1,385		16,625	16,625 -
		316	316	316	316	316	316	316	316	316	316	316	316	-	-	3,791 -
5502	Janitorial Services	310	310	310	310	310	310	310	310	310	310	310	310	-	3,791	3,/91 -
5516	Miscellaneous Expense	4 205	4 205	4 205	4 205	4 205	4 205	4 205	4 205	4 205	4 205	4 205	4 205	-	46.635	
5900	Communications	1,385	1,385	1,385	1,385	1,385	1,385	1,385	1,385	1,385	1,385	1,385	1,385	-	16,625	16,625 -
5901	Postage and Shipping		-	776	776	776	776	776	776	776	776	776	776	-	7,758	7,758 -
		3,613	4,073	4,848	4,848	4,848	4,848	4,848	4,848	4,848	4,848	4,848	4,848	-	56,170	56,170 -
	irs and Other Leases															
5603	Equipment Leases	1,053	1,053	1,053	1,053	1,053	1,053	1,053	1,053	1,053	1,053	1,053	1,053	-	12,635	12,635 -
5610	Repairs and Maintenance	1,579	1,579	1,579	1,579	1,579	1,579	1,579	1,579	1,579	1,579	1,579	1,579	-	18,953	18,953 -
		2,632	2,632	2,632	2,632	2,632	2,632	2,632	2,632	2,632	2,632	2,632	2,632	-	31,588	31,588 -
	onsulting Services															
5801	IT	3,769	3,769	3,769	3,769	3,769	3,769	3,769	3,769	3,769	3,769	3,769	3,769	-	45,233	45,233 -
5802	Audit & Taxes	-	-	-	3,369	3,369	3,369	-	-	-	-	-	-	-	10,108	10,108 -
5803	Legal	2,106	2,106	2,106	2,106	2,106	2,106	2,106	2,106	2,106	2,106	2,106	2,106	-	25,270	25,270 -
5804	Professional Development	-	-	758	758	758	758	758	758	758	758	758	758	-	7,581	7,581 -
5805	General Consulting	-	-	253	253	253	253	253	253	253	253	253	253	-	2,527	2,527 -
5806	Special Activities/Field Trips	-	-	-	-	-	4,212	4,212	4,212	-	-	-	-	-	12,635	12,635 -
5807	Bank Charges	-	-	126	126	126	126	126	126	126	126	126	126	-	1,264	1,264 -
5808	Printing	-	-	776	776	776	776	776	776	776	776	776	776	-	7,758	7,758 -
5809	Other taxes and fees	-	-	177	177	177	177	177	177	177	177	177	177	-	1,769	1,769 -
5810	Payroll Service Fee	632	632	632	632	632	632	632	632	632	632	632	632	-	7,581	7,581 -
5811	Management Fee	7,181	7,181	7,181	7,181	7,181	7,181	7,181	7,181	7,181	7,181	7,181	7,181	-	86,169	86,169 -
5812	District Oversight Fee	-	-	821	85,319	721	1,542	41,088	721	22,266	20,814	20,814	20,814	21,627	236,547	236,547 -
5813	County Fees	-	-	-	632	-	-	632	-	-	632	-	-	632	2,527	2,527 -
5815	Public Relations/Recruitment		-	831	831	831	831	831	831	831	831	831	831	-	8,311	8,311 -
		13,688	13,688	17,430	105,929	20,699	25,732	62,540	21,541	38,875	38,055	37,423	37,423	22,258	455,280	455,280 -
Interest																
7438	Interest Expense	773	761	748	736	723	710	698	685	673	660	647	634	-	8,449	8,449 -
		773	761	748	736	723	710	698	685	673	660	647	634	-	8,449	8,449 -
Total Expenses		265,695	390,686	395,192	483,678	398,435	385,135	372,447	330,283	345,301	343,317	342,673	173,090	22,258	4,248,190	4,248,190 -
	N - 61 - 143	(2CF CCT)	(200 cas)	(270.00=)	022 622	(250 445)	(44.22*)	450.545	(240.252)	20.072	40 522	20.45=	400 750	424.043	220.251	220 204
Monthly Surplus (D	Јетісіт)	(265,695)	(390,686)	(378,807)	833,633	(268,410)	(41,224)	468,616	(310,258)	39,873	19,523	20,167	189,750	421,911	338,394	338,394 -

FY23-24 Allegiance STEAM Academy - Fontana

Monthly Cash Flow/Budget FY23-24

Revised 05/30/2023
Actuals Through:

Actuais Inrougn:															
ADA = 252.70	Jul-23	Aug-23	Sep-23	Oct-23	Nov-23	Dec-23	Jan-24	Feb-24	Mar-24	Apr-24	May-24	Jun-24	Year-End Accruals	Annual Budget	Original Favo Budget Total (Ur
Cash Flow Adjustments															
Monthly Surplus (Deficit)	(265,695)	(390,686)	(378,807)	833,633	(268,410)	(41,224)	468,616	(310,258)	39,873	19,523	20,167	189,750	421,911	338,394	
Cash flows from operating activities															
Depreciation/Amortization	-	-	-	-	-	-	-	-	-	-	-	-	-	-	
Public Funding Receivables	-	-	-	-	-	-	-	-	-	-	-	-	(444,169)	(444,169)	
Grants and Contributions Rec.	-	-	-	-	-	-	-	-	-	-	-	-	-	-	
Due To/From Related Parties	-	-	-	-	-	-	-	-	-	-	-	-	-	-	
Prepaid Expenses	-	-	-	-	-	-	-	-	-	-	-	-	-	-	
Other Assets	-	-	-	-	-	-	-	-	-	-	-	-	-	-	
Accounts Payable	-	-	-	-	-	-	-	-	-	-	-	-	22,258	22,258	
Accrued Expenses	-	-	-	-	-	-	-	-	-	-	-	-	-	-	
Other Liabilities	-	-	-	-	-	-	-	-	-	-	-	-	-	-	
Cash flows from investing activities															
Purchases of Prop. And Equip.	-	-	-	-	-	-	-	-	-	-	-	-	-	-	
Notes Receivable	-	-	-	-	-	-	-	-	-	-	-	-	-	-	
Cash flows from financing activities															
Proceeds from Factoring	-	-	-	-	-	-	-	-	-	-	-	-	-	-	
Payments on Factoring	-	-	-	-	-	-	-	-	-	-	-	-	-	-	
Proceeds(Payments) on Debt	(15,091)	(15,104)	(15,116)	(15,129)	(15,141)	(15,154)	(15,167)	(15,179)	(15,192)	(15,205)	(15,217)	(15,230)	-	(181,925)	
Total Change in Cash	(280,786)	(405,790)	(393,923)	818,504	(283,551)	(56,378)	453,450	(325,437)	24,682	4,318	4,950	174,520			
Cash, Beginning of Month	981,626	700,840	295,050	(98,873)	719,631	436,080	379,702	833,152	507,715	532,396	536,714	541,664	_		
Cash, End of Month	700,840	295,050	(98,873)	719,631	436,080	379,702	833,152	507,715	532,396	536,714	541,664	716,184	_		



Allegiance STEAM Academy Thrive, Fontana School Calendar 2023-24

177 School Days

July 2023										
Su	Мо	Tu	We	Th	Fr	Sa				
						1				
2	3	4	5	6	7	8				
9	10	11	12	13	14	15				
16	17	18	19	20	21	22				
23	24	25	26	27	28	29				
30	31									

August 2023											
Su	Su Mo Tu We Th Fr Sa										
		1	2	3	4	5					
6	7	8	9	10	11	12					
13	14	15	16	17	18	19					
20	21	22	23	24	25	26					
27	28	29	30	31							

September 2023											
Su	u Mo Tu We Th Fr Sa										
					1	2					
3	4	5	6	7	8	9					
10	11	12	13	14	15	16					
17	18	19	20	21	22	23					
24	25	26	27	28	29	30					

	October 2023										
Su	Mo Tu We Th Fr Sa										
1	2	3	4	5	6	7					
8	9	10	11	12	13	14					
15	16	17	18	19	20	21					
22	23	24	25	26	27	28					
29	30	31									

November 2023										
Su	Мо	Tu	We	Th	Fr	Sa				
			1	2	3	4				
5	6	7	8	9	10	11				
12	13	14	15	16	17	18				
19	20	21	22	23	24	25				
26	27	28	29	30						

	December 2023											
Su	u Mo Tu We Th Fr Sa											
					1	2						
3	4	5	6	7	8	9						
10	11	12	13	14	15	16						
17	18	19	20	21	22	23						
24	25	26	27	28	29	30						
31												

January 2024										
Su	Мо	Tu	We	Th	Fr	Sa				
	1	2	3	4	5	6				
7	8	9	10	11	12	13				
14	15	16	17	18	19	20				
21	22	23	24	25	26	27				
28	29	30	31							

	February 2024										
Su	Su Mo Tu We Th Fr Sa										
				1	2	3					
4	5	6	7	8	9	10					
11	12	13	14	15	16	17					
18	19	20	21	22	23	24					
25	26	27	28	29							

March 2024							
Su	Мо	Tu	We	Th	Fr	Sa	
					1	2	
3	4	5	6	7	8	9	
10	11	12	13	14	15	16	
17	18	19	20	21	22	23	
24	25	26	27	28	29	30	
31							

	April 2024							
Su	Мо	Tu	We	Th	Fr	Sa		
	1	2	3	4	5	6		
7	8	9	10	11	12	13		
14	15	16	17	18	19	20		
21	22	23	24	25	26	27		
28	29	30						

	May 2024						
Su	Мо	Tu	We	Th	Fr	Sa	
			1	2	3	4	
5	6	7	8	9	10	11	
12	13	14	15	16	17	18	
19	20	21	22	23	24	25	
26	27	28	29	30	31		

First and last day of school

	June 2024							
S	u	Мо	Tu	We	Th	Fr	Sa	
							1	
2	2	3	4	5	6	7	8	
9	9	10	11	12	13	14	15	
1	6	17	18	19	20	21	22	
2	23	<u>24</u>	25	26	27	28	29	
3	0							

Revised: May 30, 2023 Board Approved School Closed-Holiday

School Closed

Minimum Day

Teacher Work Day/Non-Student Da

Allegiance STEAM Academy Thrive, Fontana School Calendar 2023-24

IMPORTANT DATES

August 1-11, 2023	Launch (Staff Professional Development)
August 10, 2023	Meet Your Wolfpack / Meet Your Teacher Day
August 14, 2023	First Day of School
August 17, 2023	Back to School Night (Minimum Day)
September 4, 2023	School Closed - Labor Day
September 22, 2023	Professional Development - Non-student Day
September 25-29, 2023	Triad Conferences (Minimum Days)
October 30-31, 2023	Professional Development - Non-student Days
November 8, 2023	End of Trimester 1
November 10, 2023	School Closed - Veterans Day (obs.)
November 20-24, 2023	Fall Break
Dec 18, 2023- Jan 2, 2024	Winter Break
January 15, 2024	School Closed - Martin Luther King, Jr. Day
February 12, 2024	School Closed - Abraham Lincoln's Birthday
February 19, 2024	School Closed - Presidents' Day
February 21-22, 2024	Student-led Celebrations (Minimum Days)
February 28, 2024	End of Trimester 2
March 18-25, 2024	Spring Break
May 27, 2024	School Closed - Memorial Day
May 22-23, 2024	STEAM LIVE (Minimum Days)
May 29, 2024	8th Grade Promotion (Minimum Day)
May 30, 2024	Last Day of School, End of Trimester 3 (Minimum Day)
May 31, 2024	Teacher Work Day / Non-student Day

Allegiance STEAM Academy Thrive, Chino

School Calendar 2023-24

177 School Days

July 2023								
Su	Мо	Tu	We	Th	Fr	Sa		
						1		
2	3	4	5	6	7	8		
9	10	11	12	13	14	15		
16	17	18	19	20	21	22		
23	24	25	26	27	28	29		
30	31							

August 2023							
Su	Мо	Tu	We	Th	Fr	Sa	
		1	2	3	4	5	
6	7	8	9	10	11	12	
13	14	15	16	17	18	19	
20	21	22	23	24	25	26	
27	28	29	30	31			

	September 2023						
Su	Мо	Mo Tu We Th					
					1	2	
3	4	5	6	7	8	9	
10	11	12	13	14	15	16	
17	18	19	20	21	22	23	
24	25	26	27	28	29	30	

	October 2023						
Su	Мо	Tu	We	Th	Fr	Sa	
1	2	3	4	5	6	7	
8	9	10	11	12	13	14	
15	16	17	18	19	20	21	
22	23	24	25	26	27	28	
29	30	31					

	November 2023						
Su	Мо	Tu	We	Th	Fr	Sa	
			1	2	3	4	
5	6	7	8	9	10	11	
12	13	14	15	16	17	18	
19	20	21	22	23	24	25	
26	27	28	29	30			

	December 2023							
Su	Мо	Mo Tu We Th						
					1	2		
3	4	5	6	7	8	9		
10	11	12	13	14	15	16		
17	18	19	20	21	22	23		
24	25	26	27	28	29	30		
31								

	January 2024						
Su	Мо	Tu	We	Th	Fr	Sa	
	1	2	3	4	5	6	
7	8	9	10	11	12	13	
14	15	16	17	18	19	20	
21	22	23	24	25	26	27	
28	29	30	31				

February 2024						
Su	Мо	Tu	We	Th	Fr	Sa
				1	2	3
4	5	6	7	8	9	10
11	12	13	14	15	16	17
18	19	20	21	22	23	24
25	26	27	28	29		

March 2024						
Su	Мо	Tu	We	Th	Fr	Sa
					1	2
3	4	5	6	7	8	9
10	11	12	13	14	15	16
17	18	19	20	21	22	23
24	25	26	27	28	29	30
31						

April 2024							
Su	Мо	Tu	We	Th	Fr	Sa	
	1	2	3	4	5	6	
7	8	9	10	11	12	13	
14	15	16	17	18	19	20	
21	22	23	24	25	26	27	
28	29	30					
				·			

May 2024							
Su	Мо	Tu	We	Th	Fr	Sa	
			1	2	3	4	
5	6	7	8	9	10	11	
12	13	14	15	16	17	18	
19	20	21	22	23	24	25	
26	27	28	29	30	31		

June 2024						
Мо	Tu	We	e Th F		Sa	
					1	
3	4	5	6	7	8	
10	11	12	13	14	15	
17	18	19	20	21	22	
24	25	26	27	28	29	
	3 10 17	Mo Tu 3 4 10 11 17 18	Mo Tu We 3 4 5 10 11 12 17 18 19	Mo Tu We Th 3 4 5 6 10 11 12 13 17 18 19 20	Mo Tu We Th Fr 3 4 5 6 7 10 11 12 13 14 17 18 19 20 21	

Revised: May 30, 2023 Board Approved

School Closed-Holiday

First and last day of school

School Closed

Minimum Day

Teacher Work Day/Non-Student Da

Allegiance STEAM Academy Thrive School Calendar 2023-24

IMPORTANT DATES

August 1-4, 2023	Launch Week (Staff Professional Development)
August 3, 2023	Meet Your Wolfpack / Meet Your Teacher Day
August 7, 2023	School Closed
August 8, 2023	First Day of School
August 10, 2023	Back to School Night (Minimum Day)
September 4, 2023	School Closed - Labor Day
September 15, 2023	Professional Development - Non-student Day
September 18-21, 2023	Triad Conferences (Minimum Days)
October 30-31, 2023	Professional Development - Non-student Days
November 2, 2023	End of Trimester 1
November 10, 2023	School Closed - Veterans Day (obs.)
November 20-24, 2023	Fall Break
Dec 18, 2023- Jan 2, 2024	Winter Break
January 15, 2024	School Closed - Martin Luther King, Jr. Day
	School Closed - Martin Luther King, Jr. Day Student-led Celebrations (Minimum Days)
January 15, 2024	-
January 15, 2024 February 7-8, 2024	Student-led Celebrations (Minimum Days)
January 15, 2024 February 7-8, 2024 February 12, 2024	Student-led Celebrations (Minimum Days) School Closed - Abraham Lincoln's Birthday
January 15, 2024 February 7-8, 2024 February 12, 2024 February 19, 2024	Student-led Celebrations (Minimum Days) School Closed - Abraham Lincoln's Birthday School Closed - Presidents' Day
January 15, 2024 February 7-8, 2024 February 12, 2024 February 19, 2024 February 22, 2024 March 25-April 1,	Student-led Celebrations (Minimum Days) School Closed - Abraham Lincoln's Birthday School Closed - Presidents' Day End of Trimester 2
January 15, 2024 February 7-8, 2024 February 12, 2024 February 19, 2024 February 22, 2024 March 25-April 1, 2024	Student-led Celebrations (Minimum Days) School Closed - Abraham Lincoln's Birthday School Closed - Presidents' Day End of Trimester 2 Spring Break
January 15, 2024 February 7-8, 2024 February 12, 2024 February 19, 2024 February 22, 2024 March 25-April 1, 2024 May 15-16, 2024	Student-led Celebrations (Minimum Days) School Closed - Abraham Lincoln's Birthday School Closed - Presidents' Day End of Trimester 2 Spring Break STEAM LIVE (Minimum Days)





Ship To: 8045 FM 359 Suite 208, Fulshear, TX 77441

Bill To: 2717 Commercial Center Blvd Suite E200, Katy TX 77494

Main: +(866) 806-3311

DATE 12-May-23

CUSTOMER - BILL TO (Name / Address):	CUSTOMER - SHIP TO (Name / Address):
Rodrigo	Rodrigo
ATT: Rodrigo	ATT: Rodrigo
5862 C Street, Chino, CA 91710	5862 C Street, Chino, CA 91710
	-
Phon: 909 906 5501	Phone: 909 906 5501
Email rodrigo@optivait.com	Email: rodrigo@optivait.com

QUOTE #	QUOTE EXPIRY	Warranty	SALES REP	PAYM TERI		SHIP VIA		PO Number	CURRENCY
MS-0074	17-May-23	Standard	Suqlain	Pre-Pay	yment	FedEx Grou	ınd		USD
ITEM		DESCRIPTION	ON		Cond.	Lead Time	Qty	COST/UNIT	AMOUNT
IFP7550-E4	ViewSonic MN IFP7	7550-E4 75 IFP BC STND-005 R	OL w IFP7550LB-WIFI etail	-001VB-	New	Stock	10	\$ 4,289.99	\$ 42,899.90
VPC25-W53-P1	Viewsonic ViewBoard VPC25-W53-P1 Digital Signage Appliance - Intel Core i5 i5-10400T 2 GHz - 16 GB DDR4 SDRAM - 256 GB SSD - 2160p - HDMI - USB - Wireless LAN - Bluetooth - Ethernet - Windows 10 Pro (64-bit) - TAA Compliance				New	Stock	10	\$ 1,148.99	\$ 11,489.90
								\$ 0.00	\$ 0.00
								\$ 0.00	\$ 0.00
								\$ 0.00	\$ 0.00
								\$ 0.00	\$ 0.00
		In Stock						\$ 0.00	\$ 0.00
	Acco	ount Title: HNS Te	echnology INC					\$ 0.00	\$ 0.00
	Acc	ount Number: 58	86038848114					\$ 0.00	\$ 0.00
	Routing Number:	113000023 /1110	000025 (Paper & Elec	tronic)				\$ 0.00	\$ 0.00
		026009593 (V	Vires)					\$ 0.00	\$ 0.00
		ank Name:Bank						\$ 0.00	\$ 0.00
	Address : 2717 Co	mmercial Center Texas 774	Boulevard, Suite E20 94	00 Katy				\$ 0.00	\$ 0.00
								\$ 0.00	\$ 0.00
								\$ 0.00	\$ 0.00
							TOTA	AL	\$ 54,389.80

- 1 Pre-Payment terms: CC, STRIPE & Bank-Wire (On CC/STRIPE payments 3.5% fee will be charged)
- 2 Shipping if NOT Specified Above then will be charged at actual
- **3** New Quote on same article automatically CANCELS the price offered in previous date
- 4 Any applicable TAX will be added to quoted prices OR
- 5 Tax Exemption Certificate Copy would be required with PO

TOTAL \$54,389.80

FREIGHT \$2,999.00

TAX @7.75 % \$4,215.21

CC/Stripe 3.50% \$2,156.14

GRAND TOTAL.... \$63,760.15

REMARKS: Above prices are subject to change without any prior notice



800.235.4050



QUOTE #	DATE	ACCOUNT #
PCNAQ119507	5/15/2023	0023846496

BILL TO: RODRIGO LUCATERO **OPTIVA IT**

222 N MOUNTAIN AVE

UPLAND, CA 91786

RODRIGO LUCATERO

OPTIVA IT

SHIP TO:

222 N MOUNTAIN AVE **UPLAND, CA 91786**

	ACCOUNT	MANAGER	SHIPPING METH	OD	Т	ERMS
M	axwell Elghanian 8	300-235-4050 x 2194	Expedited Ground D	Delivery		
QTY	ITEM NO.	DESCRIPTION			UNIT PRICE	EXTENDED PRICE
10	8FD602	ViewSonic ViewBoard IFI	P7550-E4 Collaboration Displa	ay	\$3703.43	\$37034.30
10	5TQ301	VIEWSONIC 4-5YR EXTE 70-79IN INTERACTIVE D	ENDED WARRANTY ONSITE R ISP	EPAIR FOR	\$402.71	\$4027.10
		Item Info: Restricted retu	rns - Special Order Item.			
10	9JY879	ViewSonic ViewBoard VF	nic ViewBoard VPC25-W53-P1 Digital Signage Appliance			\$10842.10
1	8TP636	VIEWSONIC ACCESSOR BEYOND INSIDE DEL	IAL FREIGHT OPTION VS-FS-	02 FOR SVCS	\$375.00	\$375.00
		Item Info: Restricted retu	rns - Special Order Item.			
https	://www.pcnation.com dditional information	PCNation's Terms of Sale a m/web/termsofsale.aspx n, contact your PCNation Ad		G	Subtotal: Shipping: Tax: Grand Total:	\$52278.50 \$223.84 \$3756.83 \$56259.17

Thank you for taking the time to review this document for accuracy.

Maxwell Elghanian Account Manager **PCNation** 500 Central Avenue Northfield, IL 60093 800-235-4050 x 2194 Fax: 847-400-5277

maxwell.e@pcnation.com Please visit us at www.pcnation.com Please remit payment to: **PCNation** 500 Central Avenue Northfield, IL 60093

All pricing subject to change. PCNation reserves the right to make adjustments due to changing market conditions, product discontinuation, manufacturer price changes, errors in advertisements and other extenuating circumstances.





SEL CONSULTING Organizational Implementation Support

SEL Consulting Services

We work with leaders interested in designing systems and structures to address the below recommendations by incorporating the attitudes and practices of Empowered Humanity Theory. Our consulting process is driven by clients' stated needs, and hopeful outcomes and is specifically tailored. Below are some examples of what SEL consulting could include.







- Set a vision for student success that prioritizes the whole child.
- Transform learning settings so they are physically and emotionally safe and foster strong bonds among students and adults.
- Change instruction to teach students social, emotional and cognitive skills; embed these skills in academics and school-wide practices.
- Build adult expertise in child and adolescent development.
- Align resources and leverage
 partnerships across schools, families,
 and communities to address the whole child.
- Forge closer connections between research and practice to generate useful, actionable information for educators

EmpowerED Pathways P0 Box 243 Golden, TX 75444 (512) 999-6328

Quote For Services

Quote for SEL, DEI and antiracism consulting Allegiance STEAM Academy

5862 C St Chino, CA		oject L, DEI & antiracism support		ate(s) of Servio	
Description			Qty	Unit price	Total price
In person full day consultant fee			5	\$2,200.00	\$11,000.00
Meal Rate			5	\$64.00	\$320.00
Lodging			5	\$120.00	\$600.00
RT mileage to airport			4	\$121.68	\$486.72
RT airfare			4	\$450.00	\$1,800.00
Ground Transfortation			3	\$250	\$750.00
Airport Parking			4	\$70	\$280.00
	TOTAL				\$15,236.72
	*This quote includes all phone and email correspondence and consultant preparation time needed to fullfill the project's mission				

Carissa Marin



Professional Development Specialist

Mobile: (951) 640-5474

Email: cmsocalprep@gmail.com

Qualifications:

11 Years in Professional Development & Coaching

TK-12 Experience

Design Thinking Advisory Board (UCR Professional Studies)

SEL in Action Grant Awardee (NoVo Foundation, EducationFirst)

Areas of Expertise:

STEAM and Makerspace

Content Area Literacy

Social & Emotional Learning

Culturally Responsive Education

Curricular Frameworks

Content Standards

SEL Makerspace Proposal

Introduction

The Collaborative for Academic, Social, and Emotional Learning (CASEL) defines social and emotional learning (SEL) as an integral part of education and human development while focusing on the following competencies: self-management, self-awareness, relationship skills, social awareness, and responsible decision-making. A Makerspace allows students to practice and apply CASEL's competencies by encouraging students to set goals, make mistakes, and fail safely. When coupled together, an SEL Makerspace provides students with an outlet to express their emotions in a creative way through hands-on experiences.

Objectives

To successfully implement SEL Makerspaces:

- Consultant will conduct needs assessment with administration to determine the best model for the school site within the allotted budget.
- Consultant will provide training/workshops to build teacher capacity with 90% of teachers feeling ready to implement SEL Makerspace.
- Consultant will visit school site to coach teachers and students in the facilitation of SEL Makerspaces (differentiated support and coaching, until 100% implementation).

Approach

The creation, implementation, and facilitation of the SEL Makerspace will be rooted in CASEL's framework for SEL. The training and coaching for implementation and sustainability will be a synthesis of Elena Aguilar's *Coaching for Equity*, Jennifer E. Roger's *The SEL Coach*, and a modified version of Jim Knight's *Impact Cycle* coaching model.

Professional Development will take place through the following formats:

- Face-to-face full or half day sessions for all staff involved (2-3 days)
- Coaching Cycles that include a demonstration, debrief, observation and reflection (differentiated cycles based on teacher/student need, 2-3 days)
- Virtual office hours (1 hour per session, frequency TBD)

Schedule of Project Activities

Project Activity	Person Responsible	Start Date	Completion Date
Needs Assessment	Consultant and Admin	April 2023	June 2023
Purchase Supplies	School Site, Admin	June 2023	July/August 2023
Supply Organization/Set-Up	Consultant, Admin, Teachers?	August 2023	September 2023
2-3 Full or Half Day Staff Trainings	Consultant	August 2023	May 2024
Coaching Cycles	Consultant	August 2023	December 2023
Virtual Office Hours	Consultant	August 2023	May 2024

Your Investment

Project Activity	Rate	Hours	Price
Full Day Training	\$250	8	\$2,000
Half Day Training	\$250	5	1,250
Coaching Day	\$250	8+	2,000+
Virtual Office Hours	\$150	1 (frequency TBD)	\$150+
Supply Inventory/Set- Up	\$200	As needed	\$200+

Carissa Marin

3050 Mission Inn Ave, Apt. 200, Riverside, CA, 92507 Phone (951) 640-5474

TO:

Miguel Espinoza Allegiance STEAM Academy, Fontana 5862 C St. Chino, Ca, 91710 (909) 465-5405

RAD

INVOICE

INVOICE #0090 DATE: 5/31/2023

COMMENTS OR SPECIAL INSTRUCTIONS:

THREE PAYMENTS FOR SUBTOTAL DUE ON OR BEFORE THE FIRST DAY OF EACH TRIMESTER. CONTRACT PERIOD JULY 1, 2023 THROUGH MAY 31, 2024.

SALESPERSON	P.O. NUMBER	REQUISITIONER	PROJECT TITLE	TERMS
Carissa Marin	0090	RAD Educator	SEL IMPLEMENTATION	Due on receipt

HOURS	DESCRIPTION	HOURLY RATE/ FLAT RATE	TOTAL
8 hours per day	4 Full Day Professional Development Days	\$2,000.00	\$8,000.00
8 hours per day	4 Coaching Days	\$2,000.00	\$8,000.00
1.5 hours per day	3 Night Family Zoom Presentations	\$400.00	\$1,200.00
1 hour per day	38 Zoom Office Hour Sessions	\$150.00	\$5,700.00
1 hour per day	8 Zoom Planning Meetings	\$150.00	\$1,200.00
		SUBTOTAL	24,100.00
	33% PORGRESS B	ILLING TOTAL DUE	\$8,033.33

Make all checks payable to Carissa Marin.

If you have any questions concerning this invoice, contact: Carissa Marin (951) 640-5474 or cmsocalprep@gmail.com.

THANK YOU FOR YOUR BUSINESS!



California Public Employees' Retirement System

P.O. Box 942709 Sacramento, CA 94229-2709 (888) CalPERS (or 888-225-7377)

TTY: (877) 249-7442 www.calpers.ca.gov

Reference No.: Circular Letter No.: 200-024-15

Distribution: XII, XVI

Special:

Circular Letter

May 22, 2015

TO: SCHOOL EMPLOYERS

SUBJECT: NEW APPLICANT QUESTIONNAIRE FOR SCHOOLS REQUESTING

TO PARTICIPATE IN THE CALPERS PLAN

This Circular Letter is intended to provide school employers with updated information since CalPERS issued Circular Letter 200-013-12, entitled "Internal Revenue Service Advance Notice of Proposed Rulemaking Regarding Definition of a Governmental Plan," and Circular Letter 200-022-013, entitled "New Applicant Questionnaire for Entities Requesting to Participate in CalPERS Benefit Plans." Specifically, this Circular Letter is to inform you about recent guidance under consideration by the Internal Revenue Service (IRS) and the Treasury Department relating to charter school participation in a governmental plan, such as the CalPERS Plan. This Circular Letter also includes an updated School Applicant Questionnaire that charter schools will be required to complete. Each charter school applicant will be reviewed on a case-by-case basis using the revised eligibility criteria to determine whether it may participate in the CalPERS Plan.

Background

As discussed in Circular Letter 200-013-012, the IRS issued an Advance Notice of Proposed Rulemaking (ANPRM) regarding the definition of a "governmental plan" under Section 414(d) of the Internal Revenue Code (IRC). The ANPRM included a draft of anticipated proposed regulations that created a "facts and circumstances" test for determining whether an entity is eligible to participate in a governmental plan and invited public comment. In June 2012, CalPERS submitted comments to the IRS. Additionally, and as discussed in Circular Letter 200-022-013, CalPERS incorporated the criteria contained in the ANPRM's proposed regulations into the eligibility review procedures for all new employer applicants, including charter schools.

Notice 2015-07

The IRS received over 2000 comments on its ANPRM relating to the definition of a "governmental plan", many of which concerned charter schools. In response, the IRS and the Treasury Department issued Notice 2015-07 entitled "Relief for Certain Participants in § 414(d) Plans (Notice 2015-07)." Notice 2015-07 provides further information about what the IRS is considering regarding charter schools under the regulations, and transition relief prior to the effective date of the final regulation. A copy of Notice 2015-07 is available on the IRS website at http://www.irs.gov/pub/irs-drop/n-15-07.pdf.

Circular Letter No.: 200-024-15

May 22, 2015

Page 2

In Notice 2015-07, the IRS and Treasury Department stated that they are considering proposing regulations under Section 414(d). Notice 2015-07 specifies that a state or local retirement system that covers employees of a public charter school will not fail to be a governmental plan merely because the system permits employees of an entity to enroll in the system if the entity satisfies the requirements listed in paragraphs (a) through (e) below:

- (a) The entity is a nonsectarian independent public school that serves a governmental purpose by providing tuition-free elementary or secondary education, or both.
- (b) The entity is established and operated in accordance with a specific state statute authorizing the granting of charters to create independent public schools or authorizing the establishment of independent public schools.
- (c) Participation in the state or local retirement system by the entity's employees is expressly required or permitted under applicable law.
- (d) The entity satisfies either paragraph (d)(1) or (d)(2) below.
- (1) The entity's governing board or body is controlled by a state, political subdivision of a state, or agency or instrumentality of a state or of a political subdivision of a state. For this purpose, either (i) a state, political subdivision of a state, or an agency or instrumentality of a state or political subdivision of a state must have the power to nominate, appoint, remove, and replace a majority of the members of the entity's governing board or body, or (ii) a majority of the members of the entity's governing board or body must be publicly nominated and elected.
- (2) In lieu of satisfying the requirements in paragraph (d)(1), the entity satisfies the requirements in paragraphs (d)(2)(i) through (d)(2)(iii) below.
- (i) The primary source of the entity's funding is from a state, political subdivision of a state, or agency or instrumentality of a state or political subdivision of a state.
- (ii) The rights of the entity's employees to their accrued benefits under the state or local retirement system are not dependent on whether the entity continues to participate in the system and, in the event the entity ceases participation, a governmental entity has responsibility for the accrued benefits of the entity's employees, including the continued funding of the accrued benefits, to no lesser extent than a governmental entity has responsibility for the continued funding of the accrued benefits of the employees of any other participating employer in the system in the event that other employer were to cease to be a participating employer.

Circular Letter No.: 200-024-15

May 22, 2015

Page 3

(iii) The entity is part of a local educational agency, as defined in 20 U.S.C. § 7801(26) (or is its own local educational agency), and is subject to the significant regulatory control and oversight by a state, political subdivision of a state, or agency or instrumentality of a state or political subdivision of a state, as described in paragraphs (d)(2)(iii)(1) and (d)(2)(iii)(2) below.

- (1) The entity is held accountable by an authorized public chartering agency as defined in 20 U.S.C. § 7221i(4), which has the power to approve, renew, and revoke the charter of the entity. For this purpose, the authorized public chartering agency must be authorized under state law to approve charters for the creation of independent public schools and to hold the entity accountable for results.
- (2) The entity is required to comply with health and safety standards, as well as academic and financial accountability standards, that are similar to those that are generally applicable to other public schools in the state.
- (e) All financial interests of ownership in the entity are held by a state, political subdivision of a state, or agency or instrumentality of a state or of a political subdivision of a state. A state, political subdivision of a state, or agency or instrumentality of a state or political subdivision of a state is not treated as holding all financial ownership interests in an entity unless, upon dissolution or final liquidation of the entity, the entity's governing documents require the entity's net assets to be distributed to another public school that meets the requirements in (a) through (e) above or to a state, political subdivision of a state, or agency or instrumentality thereof.

This Circular Letter is not intended to be an analysis of Notice 2015-07 nor a definitive statement on the impact on the CalPERS plan, its members and employers, and it should not be relied upon as such.

School Applicant Questionnaire for Charter Schools

Although the proposed regulations under Section 414(d) of the IRC are not final, and could be revised during the official regulatory process, CalPERS has aligned its eligibility criteria for charter schools in accordance with Notice 2015-07, meaning charter schools that are eligible under Notice 2015-07 and the Public Employees' Retirement Law will generally be eligible to participate in the CalPERS Plan. In this regard, CalPERS has developed a new School Applicant Questionnaire. New charter school applicants will be required to complete the attached School Applicant Questionnaire as the first step in the application process. In addition, the School Applicant Questionnaire will be available on the CalPERS website at

http://www.calpers.ca.gov/index.jsp?bc=/employer/interested/retirement/contract-requirements.xml. CalPERS recommends charter school applicants consult with independent legal counsel if they have questions regarding their eligibility to participate in the CalPERS Plan.

Circular Letter No.: 200-024-15

May 22, 2015

Page 4

The School Applicant Questionnaire is the first step in the eligibility review process and CalPERS may require additional documentation from entities during the application process. CalPERS' receipt and review of the School Applicant Questionnaire and/or supporting documentation is not an offer to contract, nor is there any guarantee an applicant will be eligible to participate in the CalPERS Plan. Therefore, you cannot withhold CalPERS retirement contributions from any employees of the Employer in anticipation of eligibility to participate in the CalPERS Plan, nor can you report the Employer's employees under any other agency currently participating in the CalPERS Plan.

We hope you find this information helpful. If you have any questions regarding the School Applicant Questionnaire or the application process, please contact the Customer Contact Center at **888 Calpers** (or **888**-225-7377).

RENEE OSTRANDER, Chief Employer Account Management Division

Attachment: School Applicant Questionnaire

California Public Employees' Retirement System



Financial Office | Pension Contract Management Services & Prefunding Programs
P.O. Box 942709
Sacramento, CA 94229-2709
TTY: (877) 249-7442

888 CalPERS (or 888-225-7377) phone • (916) 795-4673 fax www.calpers.ca.gov

School Applicant Questionnaire

Thank you for your interest in the California Public Employees' Retirement System (CalPERS) benefit programs. Please complete this School Applicant Questionnaire (Application) as thoroughly as possible and provide supporting documentation for all responses. Your application cannot be reviewed until all requested information has been provided. We ask that you provide clear and complete answers to avoid delays in the review of your Application.

Once you submit your completed School Applicant Questionnaire, a CalPERS analyst will be assigned to your case and will be available to assist you in the contracting process. Keep in mind this Application is only the first step in the application process and we may require additional information or supporting documentation from you as part of the application process. CalPERS staff will contact you with more specific details on the contracting process after we receive your completed Application and be available to you throughout the process.

Before fully reviewing your application information, we cannot guarantee you will be eligible to contract with CalPERS for participation in the CalPERS benefit plans (CalPERS Plans). This Application is not an offer to contract. Therefore, do not withhold and report CalPERS retirement contributions from any of your employees in anticipation of eligibility to participate in the CalPERS Plans, nor should you report your employees under any other agency currently participating in the CalPERS Plans.

Agency Contact Information:

E-mail:

Official Agency:	ALLEGIANCE STEAM ACADEMY THRIVE	
Mailing Address:	5862 C STREET	
Street Address:		
City, State, Zip:	CHINO, CA 91710	
County:	SAN BERNARDINO	
Authorized Agency	Representative:	
Name:	SARA LOPEZ	
Title:	CHIEF OPERATIONS OFFICER	
Telephone:	909-465-5405 X3344	

SARA.LOPEZ@ASATHRIVE.ORG

Please provide complete copies of documents of creation such as the Articles of Incorporation, Bylaws, any amendments, filings with the Secretary of State, and supporting documents such as Board adoption resolutions and charter petitions as applicable. Please feel free to provide your answers on additional pages, if necessary.

School Application Questions:

1.	Are yo No.	u a County (Office of Education or Unified School District?
	atta	iched "Empl	do not need to answer any additional questions. Please proceed to signing the oyer Certification" on page 4 of this application along with your supporting (e.g., bylaws, formation documents).
2.	□ Pub 🖄 Cha	lic School rter School: X Non-Profi	if yes, please select organization type: t Corporation For Profit other, please describe:
3.	the po		epartment of education, a county office of education or school district have inate, appoint, remove, and replace a majority of the members of the school's r body?
	□ Yes.		
		_	rity of the members of the school's governing board publicly nominated d or appointed?
		☑ Yes.	
		F	Publicly Nominated and Elected. Who nominated and elected the members?
		A	Appointed. Who appointed the members?
			Board members vote on candidates recommended by Board Governance Committee per Board Flection Process

4.	 Will the school's net assets be distributed to a board or department of education, a county office of education, school district, eligible public charter school or another eligible public school should the school cease to exist? ☑ No. ☐ Yes. If yes, please describe in detail and reference Bylaws, contracts or agreements, or other governing documents in the following table: 		
	Affiliated Entities /	Relationship	References
5.	Please provide a detailed descriincluding a description of any no school to establish or operate the	on-public sources, received on the school, and percentage of	expected to be received by the
		,	
	State		83.6
	Federal		3.3
	Private Contributions (G	rants)	13
6.	Does your school meet Californi accountability, and health and s ☐ No. ☑ Yes.		or academics, financial

7.	Are any of the school's employees currently participating in or reported to CalPERS by or through another entity?
	□ No.
	☑ Yes. If yes, please explain the current arrangement and identify any other entity(ies) or organization(s) involved.
	SEVERAL SCHOOL'S EMPLOYEES ARE CURRENTLY PARTICIPATING IN CALPERS THROUGH OUR ALLEGIANCE STEAM ACADEMY THRIVE CHINO CAMPUS AND WILL BE TRANSFERRING TO THE FONTANA CAMPUS.
	How many total employees of the applying entity will participate in CalPERS? 20+

8. Please submit yours or your parent organization's recent Independent Auditor's Report.

California Public Employees' Retirement System



Financial Office | Pension Contract Management Services & Prefunding Programs P.O. Box 942709 Sacramento, CA 94229-2709 TTY: (877) 249-7442

888 CalPERS (or 888-225-7377) phone • (916) 795-4673 fax

www.calpers.ca.gov

Employer Certification

The undersigned hereby agrees and acknowledges that Employer is aware and understands that the participation of its employees and retirees in one or more of the CalPERS benefit plans (CalPERS Plans) is subject to, among other things, the determination of Employer's eligibility to participate in a governmental plan pursuant to the Internal Revenue Code (IRC). Employer acknowledges that the Internal Revenue Service (IRS) is in the process of drafting regulations under Section 414(d) of the IRC and that these regulations, when final, may impact Employer's eligibility to participate in the CalPERS Plans.

Employer understands that even if CalPERS determines that Employer is eligible to participate in the CalPERS Plans based upon its good faith interpretation of existing IRS guidance, upon publication of final Treasury Regulations pursuant to Section 414(d) of the IRC (Revised Regulations), it may be determined that Employer would not be eligible to participate in a governmental plan under such Final Regulations. Employer further understands that in the event of such a determination, CalPERS will be obligated to comply with the Final Regulations and, if required, terminate the Employer's participation in the CalPERS Plans, including cancellation of all benefits for employees and retirees of the Employer (Termination).

By executing this Certification below, the undersigned certifies that all information provided to CalPERS in connection with Employer's application to contract, including all information provided in this Application, is true and correct. The undersigned agrees to update the information contained in this Application within ten (10) calendar days of the date the undersigned knows or should have known of any error or change to any information provided to CalPERS.

The undersigned certifies that he or she has been duly authorized by Employer to execute this Certification on behalf of Employer.

I, the official named below, acknowledge and declare I have read and understand the Application and Employer Certification. I am duly authorized to make this declaration on behalf of the above- named Employer, and declare the foregoing is true and correct as of the date of execution of this document. I further acknowledge my Employer's responsibility to provide updates in the event this information is determined to be incorrect or has changed.

Signature: . (Jun 2, 2023 14:08 PDT)

Name: SEBASTIAN COGNETTA

Title: CHIEF EXECUTIVE OFFICER

Date: 06/02/2023

Rev. Date January 2018 Page 5 of 5

Privacy Notice

The privacy of personal information is of the utmost importance to CalPERS. The following information is provided to you in compliance with the Information Practices Act of 1977 and the Federal Privacy Act of 1974.

Information Purpose

The information requested is collected pursuant to the Government Code (sections 20000 et seq.) and will be used for administration of Board duties under the Retirement Law, the Social Security Act, and the Public Employees' Medical and Hospital Care Act, as the case may be. Submission of the requested information is mandatory. Failure to comply may result in CalPERS being unable to perform its functions regarding your status.

Please do not include information that is not requested.

Social Security Numbers

Social Security numbers are collected on a mandatory and voluntary basis. If this is CalPERS' first request for disclosure of your Social Security number, then disclosure is mandatory. If your Social Security number has already been provided, disclosure is voluntary. Due to the use of Social Security numbers by other agencies for identification purposes, we may be unable to verify eligibility for benefits without the number.

Social Security numbers are used for the following purposes:

- 1. Enrollee identification
- 2. Payroll deduction/state contributions
- Billing of contracting agencies for employee/ employer contributions
- 4. Reports to CalPERS and other state agencies
- 5. Coordination of benefits among carriers
- 6. Resolving member appeals, complaints, or grievances with health plan carriers

Information Disclosure

Portions of this information may be transferred to other state agencies (such as your employer), physicians, and insurance carriers, but only in strict accordance with current statutes regarding confidentiality.

Your Rights

You have the right to review your membership files maintained by the System. For questions about this notice, our Privacy Policy, or your rights, please write to the CalPERS Privacy Officer at 400 Q Street, Sacramento, CA 95811 or call us at 888 CalPERS (or 888-225-7377).



Application for CalSTRS Activation

ES1796 REV 05/20

CALSTRS

California State Teachers' Retirement System
P.O. Box 15275, MS 17
Sacramento, CA 95851-0275
800-228-5453
CalSTRS.com

[For CalSTRS' Official Use Only]

This activation is for Defined Benefit (DB) and Defined Benefit Supplement (DBS) Retirement Plans. If you would like to offer the Cash Balance (CB) Retirement Plan, please contact us for more information.

Section 1: School Information SCHOOL NAME
CDS CODE
COUNTY
SCHOOL TYPE
 □ COMMUNITY COLLEGE DISTRICT: CDS CODE not applicable □ NON-CHARTER PRE-K-12 SCHOOL □ OTHER SCHOOL TYPE (ROP, JPA, ADULT EDUCATION, CHILD CARE) □ CHARTER SCHOOL: Please provide the following additional information for Charter School Type only:
CHARTER NUMBER:
CHARTERING AUTHORITY:
CMO:
MAILING ADDRESS
SITE ADDRESS
ACTIVATION CONTACT NAME(S)
1.
2.
EMAIL(S)
1.
2.
TELEPHONE(S)
1.
2.





Sec	tion 2: CalSTRS Retire	ement Reporting Information	
	RT UNIT ID ASSIGNED BY COE		
CALST	TRS START DATE		
SCHO	OL OPEN DATE		
RETIR	EMENT PROCESSING OFFICE		
RETIR	EMENT MAILING ADDRESS		
RETIR	EMENT CONTACT NAME(S)	1.	
		2.	
RETIR	EMENT EMAIL(S)	1.	
		2.	
RETIR	EMENT TELEPHONE(S)		
PAYR	OLL PROCESSING OFFICE		
PAYR	OLL MAILING ADDRESS		
PAYR	OLL CONTACT NAME(S)	1.	
		2.	
PAYR	OLL EMAIL(S)	1.	
		2.	
PAYR	PAYROLL TELEPHONE(S)		
		-Up of Member Contributions - Tax Treatment of Member	
_	tributions	while the CDMC is a magnetic set foutbout the magnitude of Internal	
Reve repor provi	nue Code section 414(h)(2) ted as paid by the employer ded the contributions are de	ontributions (EPMC) is a program set forth in the provision of Internal whereby employee contributions are non-taxable when they are . The EPMC may be picked up for the purpose of deferring taxes ducted from the member's salary. These contributions are still s compensation for everything except tax treatment.	
take Adop	formal action to adopt a resolution of the EPMC resolution	nent the provisions of EPMC, the governing board of that employer must blution in conformance with the IRS approved model resolution. requires all CalSTRS members to be covered. If a resolution for EMPC rred contributions can be reported to CalSTRS.	
Sele	ct One:		
	The Governing Board is no CalSTRS at this time.	t pursuing action to provide EPMC for employees who are members of	
	 □ The Governing Board has pursued action to provide EPMC for employees who are members of CalSTRS. Please provide the following: □ Date Adopted by the Governing Board ■ EPMC Pre-Tax Receivable Effective Date ■ Required Board Documents: □ Board minutes or official memorandum adopting pre-tax EPMC □ Executed EPMC Resolution – see Examples page for resolution language 		



Section 4: Pre-Tax Deductions for Voluntary Receivable Resolution (see **Examples page for explanation)**

The Internal Revenue Service (IRS) has ruled that CalSTRS members may elect to have their payments for voluntary receivables (redeposits or previously withdrawn contributions, permissive or nonqualified service credit purchase) qualify as tax-deferred payments if certain conditions are met, including that the employer must adopt a resolution to offer tax-deferred payroll deduction installment payments to employees for voluntary receivables. If an employer does not adopt a resolution for tax-deferred payroll deductions, only non tax-deferred payroll deductions may be offered for voluntary income.

For more information regarding employer reporting of payroll deductions for accounts receivables, please refer to Employer Directive 2010-02 available for download at CalSTRS.com/employer-andadministrative-directives.

Select	On	е	:
--------	----	---	---

The Governing Board is not pursuing action to provide pre-tax deductions for voluntary receivables for employees who are members of CalSTRS at this time.
The Governing Board has pursued action to provide pre-tax deductions for voluntary receivables for employees who are members of CalSTRS. Please provide the following: Date Adopted by the Governing Board
Voluntary Deductions Pre-Tax Receivable Effective Date
Required Board Documents:
 Board minutes or official memorandum adopting Pre-Tax Deductions for Voluntary Receivable

Executed Pre-Tax Deductions for Voluntary Receivable Resolution - see Examples page for

Section 5: Required Signature

resolution language

I certify under penalty of perjury under the laws of the State of California that the foregoing is true and correct. I understand that perjury is punishable by imprisonment for up to four years (Penal Code section 126).

I understand it is unlawful to fail to disclose a material fact or to make any knowingly false material statements for the purpose of altering a benefit administered by CalSTRS and it may result in penalties, including restitution, up to one year imprisonment and a fine of up to \$5,000 (Education Code section 22010).

PRINT NAME OF OFFICIAL SCHOOL REPRESENTATIVE	
POSITION TITLE	
OFFICIAL'S SIGNATURE	SIGNATURE DATE



Section 6: Supporting Documents

Please attach the following supporting documents with the completed activation form.

Charter School

- 1. Governing Board Minutes, Official Memorandum or Resolutions on the following:
 - a. Adopting the Final Charter Petition
 - b. Adopting the option to offer CalSTRS Retirement Plans and CalSTRS Activation Application
 - c. If pursuing Pre-Tax EPMC: Adopting the EPMC Resolutions
 - d. If pursuing Pre-Tax Voluntary Deductions: Adopting the Voluntary Receivable Resolutions
- 2. Electronic Copy of the following:
 - a. Charter Petition Final and approved version
 - b. Executed Memorandum of Understanding or Operational Agreement
 - c. Executed EPMC Resolution
 - d. Executed Voluntary Receivable Resolution
 - e. Registration to the California Department of Education Application or Notice for a CDS Code
- 3. Email completed packet to CharterSchoolQuestions@CalSTRS.com

Community College District, Non-Charter Schools Pre-K-12 School/School District, JPA, ROP, Adult Education, Child Care:

- 1. Governing Board Minutes, Official Memorandum or Resolution on the following:
 - a. Adopting the proposal to form and establish the school
 - b. Adopting the operations agreement or board policy
 - c. Adopting the option to offer CalSTRS Retirement Plans and CalSTRS Activation Application
 - d. If pursuing Pre-Tax EPMC: Adopting the EPMC Resolution
 - e. If pursuing Pre-Tax Voluntary Deductions: Adopting the Voluntary Receivable Resolution
- 2. Electronic Copy of Memorandum of Understanding, Operational Agreement, or Board Policy
- 3. Electronic Copy of the official registration to the State:
 - For Pre-K-12: Registration to California Department of Education Application or Notice for a CDS Code
 - b. For Community College: Registration to California Community Colleges
- 4. Email completed packet to EmployerHelp@CalSTRS.com



Read the following information and instructions before completing the CalSTRS Activation Packet (ES1796). Type or print in dark ink and initial all corrections. For timely processing, complete all fields and signatures and submit all supporting documents.

BACKGROUND INFORMATION

Prior to submitting retirement reports and contributions to CalSTRS, a new Charter School, Pre-K-12 School District or Community College District must apply for CalSTRS activation of a reporting account called Report Unit ID (RU ID). Application for CalSTRS Activation ES1796 Form must be fully completed and submitted with supporting documents.

CalSTRS offers the following benefit programs to members. For more details on these programs please follow the links here. The default retirement plan for CalSTRS Activation is DB and DBS. If you are interested in offering CB please contact us for more information.

- Defined Benefit Program DB
- Defined Benefit Supplement Program <u>DBS</u>
- Cash Balance Benefit Program CB
- <u>Pension2®</u> Voluntary Supplemental Savings Plan

INSTRUCTIONS AND DEFINITIONS

SECTION 1: SCHOOL INFORMATION

- School Name School/District/College name
- CDS Code 14-digit County-District-School Code is a unique number assigned to a California public school by the California Department of Education (CDE).
- County The county boundary of the school's location
- School Type Select the most appropriate type of school
 - Community College District
 - Non-Charter Pre-K-12 School or School District
 - Other School Types ROP, JPA, Adult Schools
 - Charter School
- For Charter School, provide the following:
 - Charter Number 4-digit tracking number assigned by the State Board of Education (SBE)
 - Chartering Authority The administrative authority whose governing board approved the charter petition. Chartering Authority can either be the School District, the County Office of Education (COE), or the State Board.

- CMO Charter Management
 Organization or the non-profit public benefit organization of the charter school
- Mailing Address The mailing address of the school
- Site Address The physical location of the school
- Activation Contact Name(s) Name(s) of the point of contact for activation application
- Email(s) Email address(es) of the Activation Contact Name(s)
- **Telephone(s)** Phone number(s) of the Activation Contact Name(s)

SECTION 2: CALSTRS RETIREMENT REPORTING

- Report Unit ID This is assigned by the County Office of Education (COE). The 5-digit code consists of the first 2 for the County Code, and next 3 for the school's unit code.
- CalSTRS Start Date The start date of CalSTRS service due for CalSTRS reporting and contributions
- School Open Date The opening date of school operation; first day of classroom instruction
- Retirement Processing Office The District, Third Party/Back Office Vendor, or the CMO office processing retirement data and submitting retirement reports to COE.
- Retirement Mailing Address The mailing address of the Retirement Processing Office
- Retirement Contact Names(s) The contact person(s) at the Retirement Processing Office
- Retirement Email(s) The email address(es) of the Retirement Contact Name(s)
- Retirement Telephone(s) The phone number(s) of the Retirement Contact Name(s)
- Payroll Processing Office The District, Third Party/Back Office Vendor, or the CMO office processing payroll and/or submitting retirement contributions to COE.
- Payroll Mailing Address The mailing address of the Payroll Processing Office
- Payroll Contact Names(s) The contact person(s) at the Payroll Processing Office
- Payroll Email(s) The email address(es) of the Payroll Contact Name(s)
- Payroll Telephone(s) The phone number(s) of the Payroll Contact Name(s)



SECTION 3: EMPLOYER PICK-UP OF MEMBER CONTRIBUTIONS (EPMC)

If employer chose to implement the provisions of EPMC, mark the following checkbox AND provide the required information.

☐ The Governing Board has pursued action to provide EPMC for employees who are members of CalSTRS.

- Date Adopted by the Governing Board The date when the governing board adopted the EPMC Resolutions
- Effective Date The effective date of the adopted EPMC Resolutions; EPMC effective date may be equal to and not later than CalSTRS Start Date.
- Board Minutes or Memorandum The approved board minutes or executed memorandum adopting the EPMC Resolutions
- Executed Resolutions EPMC Resolutions with signatures and dates. See Examples page for Resolution language.

SECTION 4: PRE-TAX DEDUCTIONS FOR VOLUNTARY RECEIVABLE

If employer chose to implement the provisions of Pre-Tax Deductions for Voluntary Receivable, mark the following checkbox AND provide the required information.

☐ The Governing Board has pursued action to provide Pre-Tax Deductions for Voluntary Receivable for employees who are members of CalSTRS.

- Date Adopted by the Governing Board The date when the governing board adopted the Pre-Tax Deductions for Voluntary Receivable Resolutions
- Effective Date The effective date of the adopted Pre-Tax Deductions for Voluntary Receivable Resolutions may not be later than; the resolutions effective date may be equal to and not later than CalSTRS Start Date.
- Board Minutes or Memorandum The approved board minutes or executed memorandum adopting Pre-Tax Deductions for Voluntary Receivable Resolutions
- Executed Resolutions Resolutions with signatures and dates. See Examples page for Resolution language.

SECTION 5: REQUIRED SIGNATURE

Official School Representative – School Administrator, CBO, CEO, Principal, Superintendent. Print name and title of the official representative; affix signature and date.

SECTION 6: SUPPORTING DOCUMENTS

Supporting documents must be submitted along with this activation form.

Charter Schools:

- Board Minutes, Memorandums, Resolutions or any form of official documents from the authorizing governing board substantiating the adoption of the charter petition, operational agreement, this application, the EPMC Resolutions, and the Voluntary Deductions Resolutions
- Electronic Copy of all official documents including but not limited to charter petition, any material revisions, memorandum of understanding or operational agreement, official board documents per Item 1, CDE registration
- 3. Email this completed form with Items 1 and 2 to CharterSchoolQuestions@calstrs.com.

Non-Charter Schools, Community Colleges:

- Board Minutes, Memorandum, Resolutions or any form of official documents from the authorizing governing board substantiating the adoption of the proposal to establish the school district/community college entity, operational agreement, this application, the EPMC Resolutions, the Voluntary Deductions Resolutions
- Electronic Copy of all official documents including but not limited to official proposals, any material revisions, memorandum of understanding or operational agreement, official board documents per Item 1, CDE registration or Board of Community Colleges (for CCDs)
- 3. Email this completed form with Items 1 and 2 to EmployerHelp@calstrs.com.

QUESTIONS AND SUBMISSION

Please submit *completed Application for CalSTRS Activation* packet ES1796 and all supporting documents via email.

Charter schools, please contact CharterSchoolQuestions@CalSTRS.com.

Non-charter schools, including community colleges, please contact EmployerHelp@CalSTRS.com.

CalSTRS Activation – Examples



IRS APPROVED MODEL OF EMPC RESOLUTION

WHEREAS, the	School District [County Superintendent of Schools] has the		
		e Internal Revenue Code (IRC); and		
NHEREAS, the Teachers' Retirement Board of the California State Teachers' Retirement System (CalSTRS) adopted i				
resolution of IRC section 4	114(h)(2) on May 17, 1985; and			
WHEREAS, the Internal R	evenue Service has stated on Augus	st 27, 1985, that the implementation of the provisions of IR		
section 414(h)(2) pursuant	t to the resolution of the Teachers ['] R	etirement Board would satisfy the legal requirements of IRO		
section 414(h)(2); and				
WHEREAS, the	School Board [County Superintendent of Schools] has		
determined that even thou	gh the implementation of the provisi	ons of IRC section 414(h)(2) is not required by law, the tax		
benefit offered by IRC section 414(h)(2) should be provided to its employees who are members of CalSTRS.				

NOW, THEREFORE, BE IT RESOLVED:

- I. That the School District [County Superintendent of Schools] will implement the provisions of IRC section 414(h)(2) by making employee contributions to CalSTRS on behalf of its employees who are members of CalSTRS. "Employees contributions" shall mean those contributions to CalSTRS which are deducted from the salary of employees and are credited to individual employees' accounts.
- II. That the contributions made by the School District [County Superintendent of Schools] to CalSTRS, although designated as employee contributions, are being paid by the School District [County Superintendent of Schools] in lieu of contributions by the employees who are members of CalSTRS.
- III. That employees shall not have the option of choosing to receive the contributed amounts directly instead of having them paid by the School District [County Superintendent of Schools] to CalSTRS.
- IV. That the School District [County Superintendent of Schools] shall pay to CalSTRS the contributions designated as employee contributions from the same source of funds as used in paying salary.
- V. That the amount of the contributions designated as employee contributions and paid by the School District [County Superintendent of Schools] to CalSTRS on behalf of an employee shall be the entire contribution required of the employee by the Teachers' Retirement Law (California Education Code sections 22000 et seq.)
- VI. That the contributions designated as employee contributions made by the School District [County Superintendent of Schools] to CalSTRS shall be treated for all purposes, other than taxation, in the same way that member contributions are treated by CalSTRS.
- VII. That the School District [County Superintendent of Schools] shall make no contributions designated as employee contributions until CalSTRS has developed and implemented procedures for administering the provisions of Section 414(h)(2) of the Internal Revenue Code and until CalSTRS has officially notified the School District [County Superintendent of schools] that it will accept contributions pursuant to Section 414(h)(2) of the Internal Revenue Code.

PRE-TAX DEDUCTIONS FOR VOLUNTARY RECEIVABLE RESOLUTION

WHEREAS, Internal Revenue Code (IRC) Section 414(h)(2) permits employer "pickup" of the employee portion of contributions to a retirement plan, thereby resulting in tax deferral of employee contributions; and WHEREAS, under the California State Teachers' Retirement System (CalSTRS) plan conditions, members may be allowed to redeposit contributions previously withdrawn plus interest and/or purchase permissive service credit; NOW THEREFORE, BE IT RESOLVED, that in order to permit tax deferral for these additional amounts, an employee shall enter into a binding irrevocable payroll deduction authorization and such employee shall not have the option of choosing to receive the amounts directly instead of having them paid by the employer to CalSTRS; BE IT FURTHER RESOLVED, that additional amounts herein specified, through payroll deduction from salary, are designated as being picked up by the employer and paid by the employer in accordance with CalSTRS retirement plan requirements.

Application for CalSTRS Activation

ES1796 REV 05/20

CALSTRS

California State Teachers' Retirement System
P.O. Box 15275, MS 17
Sacramento, CA 95851-0275
800-228-5453
CalSTRS.com

[For CalSTRS' Official Use Only]

This activation is for Defined Benefit (DB) and Defined Benefit Supplement (DBS) Retirement Plans. If you would like to offer the Cash Balance (CB) Retirement Plan, please contact us for more information.

Section 1: School Information SCHOOL NAME
CDS CODE
COUNTY
SCHOOL TYPE
 □ COMMUNITY COLLEGE DISTRICT: CDS CODE not applicable □ NON-CHARTER PRE-K-12 SCHOOL □ OTHER SCHOOL TYPE (ROP, JPA, ADULT EDUCATION, CHILD CARE) □ CHARTER SCHOOL: Please provide the following additional information for Charter School Type only:
CHARTER NUMBER:
CHARTERING AUTHORITY:
CMO:
MAILING ADDRESS
SITE ADDRESS
ACTIVATION CONTACT NAME(S)
1.
2.
EMAIL(S)
1.
2.
TELEPHONE(S)
1.
2.





Sec	tion 2: CalSTRS Retire	ement Reporting Information
	RT UNIT ID ASSIGNED BY COE	
CALST	TRS START DATE	
SCHO	OL OPEN DATE	
RETIR	EMENT PROCESSING OFFICE	
RETIR	EMENT MAILING ADDRESS	
RETIR	EMENT CONTACT NAME(S)	1.
		2.
RETIREMENT EMAIL(S)		1.
		2.
RETIR	EMENT TELEPHONE(S)	
PAYR	OLL PROCESSING OFFICE	
PAYR	OLL MAILING ADDRESS	
PAYR	OLL CONTACT NAME(S)	1.
		2.
PAYR	OLL EMAIL(S)	1.
		2.
PAYR	OLL TELEPHONE(S)	
		-Up of Member Contributions - Tax Treatment of Member
_	tributions	while the CDNC is a magnetic set for the magnitude of laternal
Reve repor provi	nue Code section 414(h)(2) ted as paid by the employer ded the contributions are de	ontributions (EPMC) is a program set forth in the provision of Internal whereby employee contributions are non-taxable when they are . The EPMC may be picked up for the purpose of deferring taxes ducted from the member's salary. These contributions are still s compensation for everything except tax treatment.
take Adop	formal action to adopt a resolution of the EPMC resolution	nent the provisions of EPMC, the governing board of that employer must blution in conformance with the IRS approved model resolution. requires all CalSTRS members to be covered. If a resolution for EMPC rred contributions can be reported to CalSTRS.
Sele	ct One:	
	The Governing Board is no CalSTRS at this time.	t pursuing action to provide EPMC for employees who are members of
	 CalSTRS. Please provide t Date Adopted by the G EPMC Pre-Tax Receiv Required Board Docun Board minutes or offi 	overning Boardable Effective Date



Section 4: Pre-Tax Deductions for Voluntary Receivable Resolution (see **Examples page for explanation)**

The Internal Revenue Service (IRS) has ruled that CalSTRS members may elect to have their payments for voluntary receivables (redeposits or previously withdrawn contributions, permissive or nonqualified service credit purchase) qualify as tax-deferred payments if certain conditions are met, including that the employer must adopt a resolution to offer tax-deferred payroll deduction installment payments to employees for voluntary receivables. If an employer does not adopt a resolution for tax-deferred payroll deductions, only non tax-deferred payroll deductions may be offered for voluntary income.

For more information regarding employer reporting of payroll deductions for accounts receivables, please refer to Employer Directive 2010-02 available for download at CalSTRS.com/employer-andadministrative-directives.

Select	On	е	:
--------	----	---	---

The Governing Board is not pursuing action to provide pre-tax deductions for voluntary receivables for employees who are members of CalSTRS at this time.
The Governing Board has pursued action to provide pre-tax deductions for voluntary receivables for employees who are members of CalSTRS. Please provide the following: Date Adopted by the Governing Board
Voluntary Deductions Pre-Tax Receivable Effective Date
Required Board Documents:
 Board minutes or official memorandum adopting Pre-Tax Deductions for Voluntary Receivable

Executed Pre-Tax Deductions for Voluntary Receivable Resolution - see Examples page for

Section 5: Required Signature

resolution language

I certify under penalty of perjury under the laws of the State of California that the foregoing is true and correct. I understand that perjury is punishable by imprisonment for up to four years (Penal Code section 126).

I understand it is unlawful to fail to disclose a material fact or to make any knowingly false material statements for the purpose of altering a benefit administered by CalSTRS and it may result in penalties, including restitution, up to one year imprisonment and a fine of up to \$5,000 (Education Code section 22010).

PRINT NAME OF OFFICIAL SCHOOL REPRESENTATIVE	
POSITION TITLE	
OFFICIAL'S SIGNATURE	SIGNATURE DATE



Section 6: Supporting Documents

Please attach the following supporting documents with the completed activation form.

Charter School

- 1. Governing Board Minutes, Official Memorandum or Resolutions on the following:
 - a. Adopting the Final Charter Petition
 - b. Adopting the option to offer CalSTRS Retirement Plans and CalSTRS Activation Application
 - c. If pursuing Pre-Tax EPMC: Adopting the EPMC Resolutions
 - d. If pursuing Pre-Tax Voluntary Deductions: Adopting the Voluntary Receivable Resolutions
- 2. Electronic Copy of the following:
 - a. Charter Petition Final and approved version
 - b. Executed Memorandum of Understanding or Operational Agreement
 - c. Executed EPMC Resolution
 - d. Executed Voluntary Receivable Resolution
 - e. Registration to the California Department of Education Application or Notice for a CDS Code
- 3. Email completed packet to CharterSchoolQuestions@CalSTRS.com

Community College District, Non-Charter Schools Pre-K-12 School/School District, JPA, ROP, Adult Education, Child Care:

- 1. Governing Board Minutes, Official Memorandum or Resolution on the following:
 - a. Adopting the proposal to form and establish the school
 - b. Adopting the operations agreement or board policy
 - c. Adopting the option to offer CalSTRS Retirement Plans and CalSTRS Activation Application
 - d. If pursuing Pre-Tax EPMC: Adopting the EPMC Resolution
 - e. If pursuing Pre-Tax Voluntary Deductions: Adopting the Voluntary Receivable Resolution
- 2. Electronic Copy of Memorandum of Understanding, Operational Agreement, or Board Policy
- 3. Electronic Copy of the official registration to the State:
 - For Pre-K-12: Registration to California Department of Education Application or Notice for a CDS Code
 - b. For Community College: Registration to California Community Colleges
- 4. Email completed packet to EmployerHelp@CalSTRS.com



ALLEGIANCE STEAM ACADEMY

Governing Board Resolution

RESOLUTION OF ALLEGIANCE STEAM ACADEMY APPROVING THE Pre-Tax Deductions for Voluntary Receivable for employees who are members of CalSTRS for ASA Fontana Site

WHEREAS, Allegiance STEAM Academy Thrive has the authority to implement the provisions of section 414(h)(2) of the Internal Revenue Code (IRC); and

WHEREAS, the Teachers' Retirement Board of the California State Teachers' Retirement System (CalSTRS) adopted its resolution of IRC section 414(h)(2) on May 17, 1985; and

WHEREAS, the Internal Revenue Service has stated on August 27, 1985, that the implementation of the provisions of IRC section 414(h)(2) pursuant to the resolution of the Teachers' Retirement Board would satisfy the legal requirements of IRC section 414(h)(2); and

WHEREAS, Allegiance STEAM Academy Thrive has determined that even though the implementation of the provisions of IRC section 414(h)(2) is not required by law, the tax benefit offered by IRC section 414(h)(2) should be provided to its employees who are members of CalSTRS.

NOW, THEREFORE, BE IT RESOLVED:

- I. That Allegiance STEAM Academy Thrive will implement the provisions of IRC section 414(h)(2) by making employee contributions to CalSTRS on behalf of its employees who are members of CalSTRS. "Employees contributions" shall mean those contributions to CalSTRS which are deducted from the salary of employees and are credited to individual employees' accounts.
- II. That the contributions made by Allegiance STEAM Academy Thrive to CalSTRS, although designated as employee contributions, are being paid by Allegiance STEAM Academy Thrive in lieu of contributions by the employees who are members of CalSTRS.
- III. That employees shall not have the option of choosing to receive the contributed amounts directly instead of having them paid by Allegiance STEAM Academy Thrive to CalSTRS.
- IV. That Allegiance STEAM Academy Thrive shall pay to CalSTRS the contributions designated as employee contributions from the same source of funds as used in paying salary.
- V. That the amount of the contributions designated as employee contributions and paid by Allegiance STEAM Academy Thrive to CalSTRS on behalf of an employee shall be the entire contribution required of the employee by the Teachers' Retirement Law (California Education Code sections 22000 et seq.)

- VI. That the contributions designated as employee contributions made by Allegiance STEAM Academy Thrive to CalSTRS shall be treated for all purposes, other than taxation, in the same way that member contributions are treated by CalSTRS.
- VII. That Allegiance STEAM Academy Thrive shall make no contributions designated as employee contributions until CalSTRS has developed and implemented procedures for administering the provisions of Section 414(h)(2) of the Internal Revenue Code and until CalSTRS has officially notified Allegiance STEAM Academy Thrive that it will accept contributions pursuant to Section 414(h)(2) of the Internal Revenue Code.

PRE-TAX DEDUCTIONS FOR VOLUNTARY RECEIVABLE RESOLUTION

WHEREAS, Internal Revenue Code (IRC) Section 414(h)(2) permits employer "pickup" of the employee portion of contributions to a retirement plan, thereby resulting in tax deferral of employee contributions; and

WHEREAS, under the California State Teachers' Retirement System (CalSTRS) plan conditions, members may be allowed to redeposit contributions previously withdrawn plus interest and/or purchase permissive service credit;

NOW THEREFORE, BE IT RESOLVED, that in order to permit tax deferral for these additional amounts, an employee shall enter into a binding irrevocable payroll deduction authorization and such employee shall not have the option of choosing to receive the amounts directly instead of having them paid by the employer to CalSTRS;

BE IT FURTHER RESOLVED, that additional amounts herein specified, through payroll deduction from salary, are designated as being picked up by the employer and paid by the employer in accordance with CalSTRS retirement plan requirements.

PASSED AND ADOPTED by the ALLEGIANCE STEAM ACADEMY	Y governing board at a meeting held on June 5, 2023.
Votes: Motion Second Roll Call	
I, the undersigned, do hereby certify:	
 That I am the duly elected and acting Secretary of Al That the foregoing constitutes a Resolution of the B Board of Directors thereof, held on theth day of IN WITNESS WHEREOF, I have hereunto subscribed 	oard of said corporation, as duly adopted at a meeting of the, 2023.
, 2023.	by fiame of said corporation, thisth day of
Alle	rcilyn Jones, Secretary giance STEAM Academy Thrive